

stay connected

T-Coupler M12 female / M12 male/female C-cod.

3-pol. 230V

T-coupler Male straight - females straight M12 - M12, 3-pole Distribution function (NO)

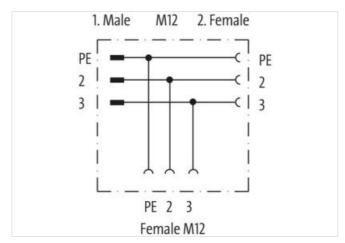
Plastic housings with good resistance against chemicals and oils.

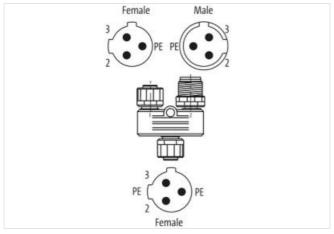
The resistance to aggressive media should be individually tested for your application. Further details on request.

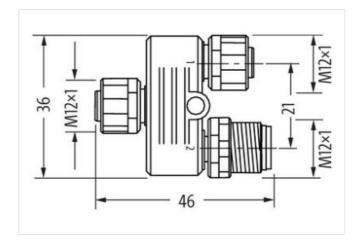
Link to Product

Illustration









Product may differ from Image

| Commercial data | | |
|-----------------|----------|--|
| ECLASS-6.0 | 27279218 | |
| ECLASS-6.1 | 27279221 | |
| ECLASS-7.0 | 27440104 | |
| ECLASS-8.0 | 27440104 | |
| ECLASS-9.0 | 27440106 | |
| ECLASS-10.1 | 27440106 | |
| ECLASS-11.1 | 27440106 | |
| ECLASS-12.0 | 27440106 | |
| ETIM-5.0 | EC002062 | |

The information in this Product-PDF has been compiled with the utmost care.

Liability for the correctness completeness and topicality of the information is restricted to gross negligence. Version: 2024-05-08



| customs tariff number | 85366990 | |
|--|---|--|
| GTIN | 4048879489256 | |
| Packaging unit | 1 | |
| Electrical data Supply | | |
| Operating voltage AC max. | 230 V | |
| Operating voltage DC max. | 230 V | |
| Current operating per contact max. | 4 A | |
| Installation Connection | | |
| Tightening torque | 0,6 Nm | |
| Mounting set | M12 x 1 | |
| Device protection Electrical | | |
| Degree of protection (EN IEC 60529) | IP67 | |
| Additional condition protection degree | inserted, screwed | |
| Rated surge voltage | 2,5 kV | |
| Mechanical data Material data | | |
| Locking material | Plastic | |
| Mechanical data Mounting data | | |
| Mounting method | inserted, screwed, Shaking protection | |
| Environmental characteristics Climatic | | |
| Operating temperature min. | -25 °C | |
| Operating temperature max. | 85 °C | |
| Important installation notes | | |
| Note on strain relief | Protect the connectors by suitable measures from mechanical loads, e.g. by the usage of cable ties. | |
| Note on bending radius | Attention: Observe the permissible bending radii when laying cables, as the IP protection class can be endangered by excessive bending forces. | |