

Y-Distributor M12 male / M8 female 90° A-cod.

PUR 3x0.34 gy UL/CSA+drag ch. 1m

Y-connector M12 – M8, 4/3-pole Male straight – females 90° M12, A-coded

Art-No. 7005 - M12/M8 Lite - (plastic hexagonal screw) on request

Plastic housings with good resistance against chemicals and oils.

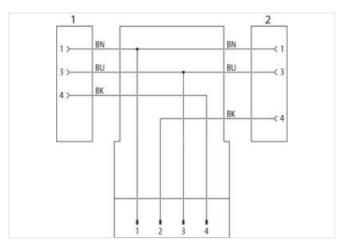
The resistance to aggressive media should be individually tested for your application. Further details on request.

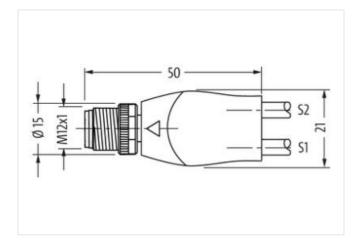
Further cable lengths on request.

Link to Product

Illustration

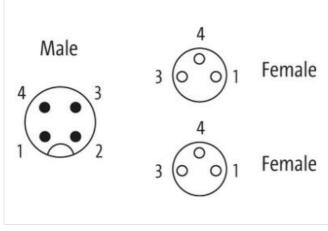












Product may differ from Image





Side 1 Tightening torque 0,6 Nm Mounting method inserted, screwed Coading contract gold plated Family construction form M12 Thread M12 x 1 suitable for corrugated tube (internal Ø) 10 mm Coding A Material contact Copper alloy No. of poles 4 Width across flats SW13 Degree of protection (EN IEC 60529) IP67 Side 2 Tightening torque 0,4 Nm Mounting method inserted, screwed Coating contact gold plated Family construction form M8 Thread M8 x 1 suitable for corrugated tube (internal Ø) 6,5 mm Coding A Material contact Copper alloy No. of poles 3 Width across flats SW9 Degree of protection (EN IEC 60529) IP67 Side 3 Width across flats Side 3 Image: SW image: SW image: SW image: SW image: SW image: SW i	Cable length	1 m
Mounting method Inserted, screwed	Side 1	
Coating contact gold plated Family construction form M12 Thread M12 x 1 suitable for corrugated tube (internal Ø) 10 mm Coding A Material contact Copper alloy No. of poles 4 Width across flats SW13 Degree of protection (EN IEC 60529) IP67 Side 2 Tightening torque 0.4 Nm Mounting method inserted, screwed Coating contact gold plated Family construction form M8 Thread M8 x 1 suitable for corrugated tube (internal Ø) 6.5 mm Coding A Material contact Copper alloy No. of poles 3 Width across flats SW9 Degree of protection (EN IEC 60529) IP67 Side 3 Mounting method Family construction form M8 Coding A Mounting method inserted, screwed Family construction form M8 <tr< td=""><td>Tightening torque</td><td>0,6 Nm</td></tr<>	Tightening torque	0,6 Nm
Family construction form M12 Thread M12 x 1 suitable for corrugated tube (internal Ø) 10 mm Coding A Material contact Copper alloy No. of poles 4 Width across flats SW13 Degree of protection (EN IEC 60529) IP67 Side 2 Tightening torque 0.4 Nm Mounting method inserted, screwed Coaling contact gold plated Family construction form M8 Thread M8 x 1 suitable for corrugated tube (internal Ø) 6.5 mm Coding A Material contact Copper alloy No. of poles 3 Width across flats SW9 Degree of protection (EN IEC 60529) IP67 Side 3 No. of poles Side 3 Inserted, screwed Family construction form M8 Coding A No. of poles 3 Coding A No. of poles 3	Mounting method	inserted, screwed
Thread M12 x 1 suitable for corrugated tube (internal Ø) 10 mm Coding A Material contact Copper alloy No. of poles 4 Width across flats SW13 Degree of protection (EN IEC 60529) IP67 Side 2 Irightening torque Mounting method inserted, screwed Coating contact gold plated Family construction form M8 Thread M8 x 1 suitable for corrugated tube (internal Ø) 6,5 mm Coding A Material contact Copper alloy No. of poles 3 Width across flats SW9 Degree of protection (EN IEC 60529) IP67 Side 3 Side 3 Mounting method inserted, screwed Family construction form M8 Coding A No. of poles 3 Commercial data Commercial data	Coating contact	gold plated
suitable for corrugated tube (internal Ø) 10 mm Coding A Material contact Copper alloy No. of poles 4 Width across flats SW13 Degree of protection (EN IEC 60529) IP67 Side 2 Tightening torque 0,4 Nm Mounting method inserted, screwed Coating contact gold plated Family construction form M8 Thread M8 x 1 suitable for corrugated tube (internal Ø) 6,5 mm Coding A Material contact Copper alloy No. of poles 3 Width across flats SW9 Degree of protection (EN IEC 60529) IP67 Side 3 *** Mounting method inserted, screwed Family construction form M8 Coding A No. of poles 3 Commercial data ***	Family construction form	M12
Coding A Material contact Copper alloy No. of poles 4 Width across flats SW13 Degree of protection (EN IEC 60529) IP67 Side 2 Tightening torque 0,4 Nm Mounting method inserted, screwed Coating contact gold plated Family construction form M8 Thread M8 x 1 suitable for corrugated tube (internal Ø) 6,5 mm Coding A Material contact Copper alloy No. of poles 3 Width across flats SW9 Degree of protection (EN IEC 60529) IP67 Side 3 Side 3 Mounting method inserted, screwed Family construction form M8 Coding A No. of poles 3 Coding A No. of poles 3	Thread	M12 x 1
Material contact Copper alloy No. of poles 4 Width across flats SW13 Degree of protection (EN IEC 60529) IP67 Side 2 Tightening torque 0,4 Nm Mounting method inserted, screwed Coating contact gold plated Family construction form M8 Thread M8 x 1 suitable for corrugated tube (internal Ø) 6,5 mm Coding A Material contact Copper alloy No. of poles 3 Width across flats SW9 Degree of protection (EN IEC 60529) IP67 Side 3 Mounting method family construction form M8 Coding A No. of poles 3 Commercial data Commercial data	suitable for corrugated tube (internal Ø)	10 mm
No. of poles 4 Width across flats SW13 Degree of protection (EN IEC 60529) IP67 Side 2 Tightening torque 0,4 Nm Mounting method inserted, screwed Coating contact gold plated Family construction form M8 Thread M8 x 1 suitable for corrugated tube (internal Ø) 6,5 mm Coding A Material contact Copper alloy No. of poles 3 Width across flats SW9 Degree of protection (EN IEC 60529) IP67 Side 3 Mounting method inserted, screwed Family construction form M8 Coding A No. of poles 3 Commercial data Commercial data	Coding	A
Width across flats SW13 Degree of protection (EN IEC 60529) IP67 Side 2 Tightening torque 0,4 Nm Mounting method inserted, screwed Coating contact gold plated Family construction form M8 Thread M8 x 1 suitable for corrugated tube (internal Ø) 6,5 mm Coding A Material contact Copper alloy No. of poles 3 Width across flats SW9 Degree of protection (EN IEC 60529) IP67 Side 3 Mounting method inserted, screwed Family construction form M8 Coding A No. of poles 3 Commercial data	Material contact	Copper alloy
Degree of protection (EN IEC 60529) Side 2 Tightening torque 0,4 Nm Mounting method inserted, screwed Coating contact gold plated Family construction form M8 Thread M8 x 1 suitable for corrugated tube (internal Ø) 6,5 mm Coding A Material contact Copper alloy No. of poles 3 Width across flats Sw9 Degree of protection (EN IEC 60529) IP67 Side 3 Mounting method inserted, screwed Family construction form M8 Coding A No. of poles 3 Commercial data	No. of poles	4
Side 2 Tightening torque 0,4 Nm Mounting method inserted, screwed Coating contact gold plated Family construction form M8 Thread M8 x 1 suitable for corrugated tube (internal Ø) 6,5 mm Coding A Material contact Copper alloy No. of poles 3 Width across flats SW9 Degree of protection (EN IEC 60529) IP67 Side 3 Mounting method inserted, screwed Family construction form M8 Coding A No. of poles 3 Commercial data		SW13
Tightening torque 0,4 Nm Mounting method inserted, screwed Coating contact gold plated Family construction form M8 Thread M8 x 1 suitable for corrugated tube (internal Ø) 6,5 mm Coding A Material contact Copper alloy No. of poles 3 Width across flats SW9 Degree of protection (EN IEC 60529) IP67 Side 3 Mounting method inserted, screwed Family construction form M8 Coding A No. of poles 3 Commercial data	Degree of protection (EN IEC 60529)	IP67
Mounting method inserted, screwed Coating contact gold plated Family construction form M8 Thread M8 x 1 suitable for corrugated tube (internal Ø) 6,5 mm Coding A Material contact Copper alloy No. of poles 3 Width across flats SW9 Degree of protection (EN IEC 60529) IP67 Side 3 Mounting method inserted, screwed Family construction form M8 Coding A No. of poles 3 Commercial data	Side 2	
Coating contact gold plated Family construction form M8 Thread M8 x 1 suitable for corrugated tube (internal Ø) 6,5 mm Coding A Material contact Copper alloy No. of poles 3 Width across flats SW9 Degree of protection (EN IEC 60529) IP67 Side 3 Mounting method inserted, screwed Family construction form M8 Coding A No. of poles 3 Commercial data	Tightening torque	0,4 Nm
Family construction form M8 Thread M8 x 1 suitable for corrugated tube (internal Ø) 6,5 mm Coding A Material contact Copper alloy No. of poles 3 Width across flats SW9 Degree of protection (EN IEC 60529) IP67 Side 3 Mounting method inserted, screwed Family construction form M8 Coding A No. of poles 3 Commercial data	Mounting method	inserted, screwed
Thread M8 x 1 suitable for corrugated tube (internal Ø) 6,5 mm Coding A Material contact Copper alloy No. of poles 3 Width across flats SW9 Degree of protection (EN IEC 60529) IP67 Side 3 Mounting method inserted, screwed Family construction form M8 Coding A No. of poles 3 Commercial data	Coating contact	gold plated
suitable for corrugated tube (internal Ø) 6,5 mm Coding A Material contact Copper alloy No. of poles 3 Width across flats SW9 Degree of protection (EN IEC 60529) IP67 Side 3 Mounting method inserted, screwed Family construction form M8 Coding A No. of poles 3 Commercial data	Family construction form	M8
Coding A Material contact Copper alloy No. of poles 3 Width across flats SW9 Degree of protection (EN IEC 60529) IP67 Side 3 Mounting method inserted, screwed Family construction form M8 Coding A No. of poles 3 Commercial data		M8 x 1
Material contact Copper alloy No. of poles 3 Width across flats SW9 Degree of protection (EN IEC 60529) IP67 Side 3 Mounting method inserted, screwed Family construction form M8 Coding A No. of poles 3 Commercial data		6,5 mm
No. of poles 3 Width across flats SW9 Degree of protection (EN IEC 60529) IP67 Side 3 Mounting method inserted, screwed Family construction form M8 Coding A No. of poles 3 Commercial data		A
Width across flats Degree of protection (EN IEC 60529) Side 3 Mounting method inserted, screwed Family construction form M8 Coding A No. of poles 3 Commercial data		
Degree of protection (EN IEC 60529) Side 3 Mounting method inserted, screwed Family construction form M8 Coding A No. of poles 3 Commercial data	No. of poles	3
Side 3 Mounting method inserted, screwed Family construction form M8 Coding A No. of poles 3 Commercial data		SW9
Mounting method inserted, screwed Family construction form M8 Coding A No. of poles 3 Commercial data	Degree of protection (EN IEC 60529)	IP67
Family construction form M8 Coding A No. of poles 3 Commercial data	Side 3	
Coding A No. of poles 3 Commercial data	Mounting method	inserted, screwed
No. of poles 3 Commercial data		M8
Commercial data		A
	No. of poles	3
ECLASS-6.0 27279218	Commercial data	
	ECLASS-6.0	27279218



stay connected

ECLASS-7.0	27279218
ECLASS-8.0	27279218
ECLASS-9.0	27060311
ECLASS-10.1	27060313
ECLASS-11.1	27060313
ECLASS-12.0	27060313
ETIM-5.0	EC001855
customs tariff number	85444290
GTIN	4048879569736
Packaging unit	1
Electrical data Supply	
Operating voltage AC max.	60 V
Operating voltage DC max.	60 V
Operating voltage AC (UL-listed)	30 V
Operating voltage DC (UL-listed)	30 V
Current operating per contact max.	4 A
Diagnostics	
-	
Status indication LED	no
Device protection Electrical	
Additional condition protection degree	inserted, screwed
Pollution Degree	3
Rated surge voltage	1,5 kV
Material group (IEC 60664-1)	1
Mechanical data Material data	
Coating locking	Nickeled
Material gasket	FKM
Material housing	PUR
Locking material	Zinc die-casting
Mechanical data Mounting data	
Mounting method	inserted, screwed, Shaking protection
Environmental characteristics Climatic	
Operating temperature min.	-25 °C
Operating temperature max.	85 °C
Additional condition temperature range	depending on cable quality
Important installation notes	
	District the connection by a stable connection made as a least of a black in
Note on strain relief	Protect the connectors by suitable measures from mechanical loads, e.g. by the usage of cable ties.
Note on bending radius	Attention: Observe the permissible bending radii when laying cables, as the IP protection class can be endangered by excessive bending forces.
Conformity	
Product standard	DIN EN 61076-2-101 (M12), DIN EN 61076-2-114 (M8)
Installation Cable	
Cable identification	233
Cable Type	3
Jacket Color	gray
Type of Certificate	cURus
Amount stranding	1
Stranding	3 wires twisted
wire arrangement	brown, black, blue
Traversing distance (C-track)	10 m @ 25 °C horizontal
Cable weigth	29,7 g/m

The information in this Product-PDF has been compiled with the utmost care. Liability for the correctness completeness and topicality of the information is restricted to gross negligence. Version: 2024-05-06



Shore hardness jacket	90 ± 5 Shore A
Freedom from ingredients (jacket)	lead-free, cadmium-free, CFC-free, halogen-free, silicone-free
Outer-diameter (jacket)	4,1 mm
Tolerance outer diameter (sheath)	±5%
Material wire insulation	PP
Amount wires	3
Outer diameter insulation	1,25 mm
Outer diameter tolerance core insulation	±5%
Shore hardness wire insulation	70 ± 5 Shore D
Ingredient freeness wire insulation	lead-free, cadmium-free, CFC-free, halogen-free, silicone-free
Amount strands (wire)	42
Diameter of single wires	0,1 mm
Conductor crosssection (wire)	0,34 mm ²
Material conductor wire	Stranded copper wire, bare
Conductor type (wire)	strand class 6
Nominal voltage AC max.	300 V
Current load capacity (standard)	to DIN VDE 0298-4
Current load capacity min. wire	6 A
Electrical resistance line constant wire	57 Ω/km @ 20 °C
AC withstand voltage (wire - wire)	2,5 kV @ 60 s
Power frequency withstand voltage (wire - jacket)	2,5 kV @ 60 s
Min. operating temperature (static)	-40 °C
Max. operating temperature (fixed)	80 °C / 90 °C @ 10000 h Operation
Operating temperature min. (dynamic)	-25 °C
Operating temperature max. (dynamic)	80 °C / 90 °C @ 10000 h Operation
Flame resistance	UL 1581 § 1090 IEC 60332-2-2 UL 1581 § 1100 FT2
chemical resistance	Good, application-related testing
Gasoline resistance	Good, application-related testing
Oil resistance	Good, application-related testing DIN EN 60811-404
Bending radius (fixed)	5 x Outer diameter
Bending radius (dynamic)	10 x Outer diameter
Travel speed (C-track)	10 Mio. @ 25 °C
No. of torsion cycles	2 Mio.
Torsion stress	± 180 °/m
Torsion speed	35 cycles/min