


MICO electronic circuit protection, 4 CHANNELS

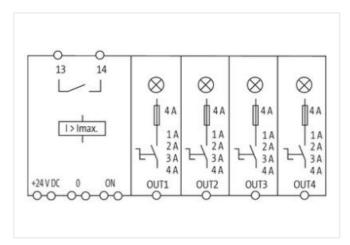
IN: 24 V DC OUT: 24 V DC / 1-2-3-4 A CL2

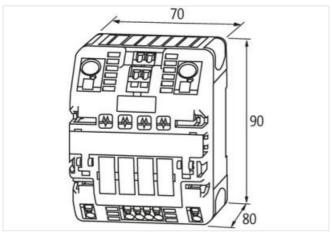
MICO 4.4 4 channels Current adjustment 1, 2, 3, 4 A

Link to Product

Illustration







Product may differ from Image













Commercial data		
ECLASS-6.0	27371802	
ECLASS-6.1	27371802	
ECLASS-7.0	27371802	
ECLASS-8.0	27371802	
ECLASS-9.0	27371802	
ECLASS-10.1	27371802	
-		



stay connected

ECLASS-11.1	27371802
ECLASS-12.0	27371802
ETIM-5.0	EC001440
customs tariff number	85363010
GTIN	4048879064866
Packaging unit	1
Electrical data Input	
Input voltage DC	24 V
Input voltage DC min.	18 V
Input voltage DC max.	30 V
ON input voltage control inputs min.	10 V
ON input voltage control inputs max.	30 V
ON pulse length control inputs high min.	20 ms
Total current bridge set max.	40 A
-	
Electrical data Output	
Switch-on capacity per channel max.	20 mF
Switching voltage AC max.	30 V
Switching voltage DC max.	30 V
Switching current max.	100 mA
Installation	
Connection cross-section inputs max.	16 mm ²
Connection cross-section outputs max.	4 mm ²
Connection cross-section control inputs / control outputs max.	2,5 mm²
Mechanical data Mounting data	
Mounting method	geschnappt
Suitable for mounting type	Mounting rail TH35, (EN 60715)
Height	90 mm
Width	70 mm
Depth	80 mm
Environmental characteristics Climatic	
Operating temperature min.	0 °C
Operating temperature max.	55 °C
Storage temperature min.	-40 °C
Storage temperature max.	80 °C
Connection type 11	
	Pridaina Contact
Family construction form	Bridging Contact
Gender Color contact corrier	female
Color contact carrier	black
No. of poles	1
DIN 1	
PIN 1	24 V DC
Family construction form	Bridging Contact
Family construction form Gender	Bridging Contact female
Family construction form Gender Color contact carrier	Bridging Contact female black
Family construction form Gender Color contact carrier No. of poles	Bridging Contact female black 1
Family construction form Gender Color contact carrier No. of poles PIN 1	Bridging Contact female black 1 0 V
Family construction form Gender Color contact carrier No. of poles PIN 1 Family construction form	Bridging Contact female black 1 0 V Bridging Contact
Family construction form Gender Color contact carrier No. of poles PIN 1 Family construction form Gender	Bridging Contact female black 1 0 V Bridging Contact female
Family construction form Gender Color contact carrier No. of poles PIN 1 Family construction form Gender Color contact carrier	Bridging Contact female black 1 0 V Bridging Contact female black
Family construction form Gender Color contact carrier No. of poles PIN 1 Family construction form Gender Color contact carrier No. of poles	Bridging Contact female black 1 0 V Bridging Contact female black 2
Family construction form Gender Color contact carrier No. of poles PIN 1 Family construction form Gender Color contact carrier	Bridging Contact female black 1 0 V Bridging Contact female black

The information in this Product-PDF has been compiled with the utmost care. Liability for the correctness completeness and topicality of the information is restricted to gross negligence. Version: 2024-05-02



stay connected

Family construction form	Bridging Contact
Family construction form	
Gender General corrier	female
Color contact carrier	black
No. of poles	2
PIN 1	On
PIN 2	14
Connection	Spring clamp terminals FK
Family construction form	terminal
Gender	female
Color contact carrier	green
No. of poles	1
PIN 1	24 V DC
Connection	Spring clamp terminals FK
Family construction form	terminal
Gender	female
Color contact carrier	green
No. of poles	1
PIN 1	0 V
Connection	Spring clamp terminals FK
Family construction form	terminal
Gender	female
Color contact carrier	green
No. of poles	2
PIN 1	Out 1
PIN 2	Out 1
Connection	Spring clamp terminals FK
Family construction form	terminal
Gender	female
Color contact carrier	green
No. of poles	2
PIN 1	Out 2
PIN 2	Out 2
Connection	Spring clamp terminals FK
Family construction form	terminal
Gender	female
Color contact carrier	green
No. of poles	2
PIN 1	Out 3
PIN 2	Out 3
Connection	Spring clamp terminals FK
Family construction form	terminal
Gender	female
Color contact carrier	green
No. of poles	2
PIN 1	Out 4
PIN 2	Out 4
Connection	Spring clamp terminals FK
Family construction form	terminal
Gender Gender	
	female
Color contact carrier	green
No. of poles	4
PIN 1	On
PIN 2	On
PIN 3	13



PIN 4 14