

## M12 male 0° / M12 female 90° A-cod.

PVC 3x0.34 bk UL/CSA 15m

Male straight - female 90°

M12 - M12, 3-pole

Art-No. 7005 - M12 Lite - (plastic hexagonal screw) on request

Plastic housings with good resistance against chemicals and oils.

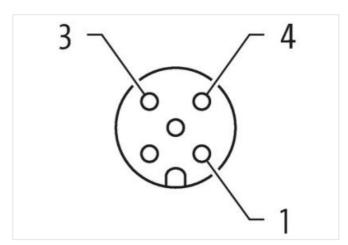
The resistance to aggressive media should be individually tested for your application. Further details on request.

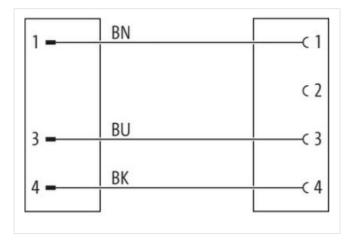
Further cable lengths on request.

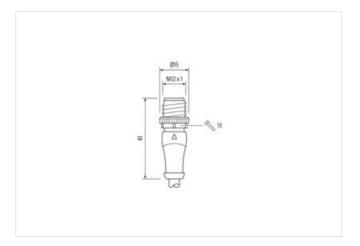
## **Link to Product**

## Illustration





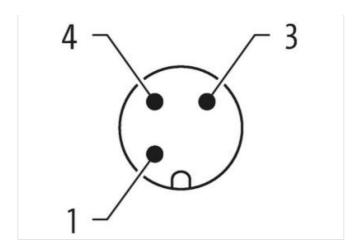






stay connected





Product may differ from Image



Cable length





15 m







Side 1	
Tightening torque	0,6 Nm
Mounting method	inserted, screwed
Family construction form	M12
Thread	M12 x 1
suitable for corrugated tube (internal Ø)	10 mm
Coding	A
Material	PUR
Width across flats	SW13
Degree of protection (EN IEC 60529)	IP65, IP66K, IP67
Side 2	
Tightening torque	0,6 Nm
Mounting method	inserted, screwed
Family construction form	M12
Thread	M12 x 1
suitable for corrugated tube (internal Ø)	10 mm
Coding	A
Material	PUR
Width across flats	SW13
Degree of protection (EN IEC 60529)	IP65, IP66K, IP67
Commercial data	
ECLASS-6.0	27279218
ECLASS-7.0	27279218
ECLASS-8.0	27279218
ECLASS-9.0	27060311
ECLASS-10.1	27060311
ECLASS-11.1	27060311
ECLASS-12.0	27060311
ETIM-5.0	EC001855
customs tariff number	85444290
GTIN	4048879179140
Packaging unit	1

The information in this Product-PDF has been compiled with the utmost care. Liability for the correctness completeness and topicality of the information is restricted to gross negligence. Version: 2024-06-21



stay connected

Electrical data   Supply	
Operating voltage AC max.	250 V
Operating voltage DC max.	250 V
Operating voltage AC (UL-listed)	30 V
Operating voltage DC (UL-listed)	30 V
Current operating per contact max.	4 A
Installation   Connection	
Mounting set	M12 x 1
Device protection   Electrical	
Additional condition protection degree	inserted, screwed
Pollution Degree	3
Rated surge voltage	2,5 kV
Material group (IEC 60664-1)	1
Mechanical data   Material data	
Coating locking	Nickeled
Coating of fitting	nickel plated
Locking material	Zinc die-casting
Material screw connection	Zinc die-casting
Mechanical data   Mounting data	
Mounting method	inserted, screwed, Shaking protection
Environmental characteristics   Climatic	institut, sorowed, criating protection
·	-25 °C
Operating temperature min.  Operating temperature max.	85 °C
Additional condition temperature range	depending on cable quality
	depending on cable quality
Important installation notes	
Note on strain relief	Protect the connectors by suitable measures from mechanical loads, e.g. by the usage of cable ties.
Note on bending radius	<b>Attention:</b> Observe the permissible bending radii when laying cables, as the IP protection class can be endangered by excessive bending forces.
Conformity	
•••••••••••••••••••••••••••••••••••••••	
Product standard	DIN EN 61076-2-101 (M12)
•	DIN EN 61076-2-101 (M12)
Product standard  Installation   Cable	
Product standard	DIN EN 61076-2-101 (M12)  brown, black, blue 613
Product standard  Installation   Cable  wire arrangement	brown, black, blue
Product standard  Installation   Cable  wire arrangement  Cable identification	brown, black, blue 613
Product standard  Installation   Cable  wire arrangement  Cable identification  Cable Type	brown, black, blue 613
Product standard  Installation   Cable wire arrangement Cable identification Cable Type Jacket Color	brown, black, blue 613 1 black
Product standard  Installation   Cable  wire arrangement Cable identification Cable Type Jacket Color  Type of Certificate	brown, black, blue 613 1 black cURus
Product standard  Installation   Cable  wire arrangement  Cable identification  Cable Type  Jacket Color  Type of Certificate  Amount stranding	brown, black, blue 613 1 black cURus 1
Product standard  Installation   Cable  wire arrangement  Cable identification  Cable Type  Jacket Color  Type of Certificate  Amount stranding  Stranding	brown, black, blue 613 1 black cURus 1 3 wires twisted
Product standard  Installation   Cable  wire arrangement Cable identification Cable Type Jacket Color Type of Certificate Amount stranding Stranding wire arrangement	brown, black, blue 613 1 black cURus 1 3 wires twisted brown, black, blue
Product standard  Installation   Cable  wire arrangement Cable identification Cable Type Jacket Color Type of Certificate Amount stranding Stranding wire arrangement Cable weigth	brown, black, blue 613 1 black cURus 1 3 wires twisted brown, black, blue 34,1 g/m
Product standard  Installation   Cable  wire arrangement  Cable identification  Cable Type  Jacket Color  Type of Certificate  Amount stranding  Stranding  wire arrangement  Cable weigth  Material jacket	brown, black, blue 613 1 black cURus 1 3 wires twisted brown, black, blue 34,1 g/m PVC
Product standard  Installation   Cable  wire arrangement  Cable identification  Cable Type  Jacket Color  Type of Certificate  Amount stranding  Stranding  wire arrangement  Cable weigth  Material jacket  Shore hardness jacket	brown, black, blue 613  1 black cURus  1 3 wires twisted brown, black, blue 34,1 g/m PVC 85 ± 5 Shore A
Product standard  Installation   Cable  wire arrangement  Cable identification  Cable Type  Jacket Color  Type of Certificate  Amount stranding  Stranding  wire arrangement  Cable weigth  Material jacket  Shore hardness jacket  Freedom from ingredients (jacket)	brown, black, blue 613 1 black cURus 1 3 wires twisted brown, black, blue 34,1 g/m PVC 85 ± 5 Shore A lead-free, cadmium-free, CFC-free, silicone-free 4,6 mm ± 5 %
Installation   Cable  Wire arrangement Cable identification Cable Type Jacket Color Type of Certificate Amount stranding Stranding Wire arrangement Cable weigth Material jacket Shore hardness jacket Freedom from ingredients (jacket) Duter-diameter (jacket)	brown, black, blue  613  1  black  cURus  1  3 wires twisted  brown, black, blue  34,1 g/m  PVC  85 ± 5 Shore A  lead-free, cadmium-free, CFC-free, silicone-free  4,6 mm
Product standard  Installation   Cable  wire arrangement  Cable identification  Cable Type  Jacket Color  Type of Certificate  Amount stranding  Stranding  wire arrangement  Cable weigth  Material jacket  Freedom from ingredients (jacket)  Cuter-diameter (jacket)  Folerance outer diameter (sheath)  Material wire insulation  Amount wires	brown, black, blue  613  1  black  cURus  1  3 wires twisted  brown, black, blue  34,1 g/m  PVC  85 ± 5 Shore A  lead-free, cadmium-free, CFC-free, silicone-free  4,6 mm  ± 5 %  PVC  3
Product standard  Installation   Cable  wire arrangement  Cable identification  Cable Type  Jacket Color  Type of Certificate  Amount stranding  Stranding  wire arrangement  Cable weigth  Material jacket  Freedom from ingredients (jacket)  Cuter-diameter (jacket)  Folerance outer diameter (sheath)  Material wire insulation	brown, black, blue 613 1 black cURus 1 3 wires twisted brown, black, blue 34,1 g/m PVC 85 ± 5 Shore A lead-free, cadmium-free, CFC-free, silicone-free 4,6 mm ± 5 % PVC 3 1,25 mm
Product standard  Installation   Cable  wire arrangement  Cable identification  Cable Type  Jacket Color  Type of Certificate  Amount stranding  Stranding  wire arrangement  Cable weigth  Material jacket  Freedom from ingredients (jacket)  Cuter-diameter (jacket)  Folerance outer diameter (sheath)  Material wire insulation  Amount wires	brown, black, blue  613  1  black  cURus  1  3 wires twisted  brown, black, blue  34,1 g/m  PVC  85 ± 5 Shore A  lead-free, cadmium-free, CFC-free, silicone-free  4,6 mm  ± 5 %  PVC  3



Ingredient freeness wire insulation	lead-free, cadmium-free, CFC-free, silicone-free
Amount strands (wire)	19
Diameter of single wires	0,15 mm
Conductor crosssection (wire)	0,34 mm <sup>2</sup>
Material conductor wire	Stranded copper wire, bare
Conductor type (wire)	Strand class 5
Nominal voltage AC max.	300 V
Current load capacity (standard)	to DIN VDE 0298-4
Current load capacity min. wire	6 A
Electrical resistance line constant wire	57 Ω/km @ 20 °C
AC withstand voltage (wire - wire)	2 kV @ 60 s
Power frequency withstand voltage (wire - jacket)	2 kV @ 60 s
Min. operating temperature (static)	-30 °C
Max. operating temperature (fixed)	80 °C
Operating temperature min. (dynamic)	-5 °C
Operating temperature max. (dynamic)	80 °C
UV resistance	DIN EN ISO 4892-2 A
Flame resistance	IEC 60332-2-2   UL 1581 § 1100 FT2   UL 1581 § 1090
chemical resistance	Good, application-related testing
Gasoline resistance	Good, application-related testing
Oil resistance	Good, application-related testing   DIN EN 60811-404
Bending radius (fixed)	5 x Outer diameter
Bending radius (dynamic)	10 x Outer diameter