

## M8 male 0° / M8 female 0° A-cod.

PUR 3x0.25 ye UL/CSA+drag ch. 1.7m

Male straight - female straight

M8 - M8, 3-pole

Art-No. 7005 - M12 Lite - (plastic hexagonal screw) on request

Further cable lengths on request.

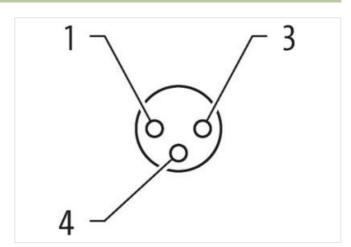
Plastic housings with good resistance against chemicals and oils.

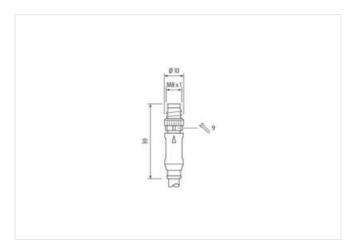
The resistance to aggressive media should be individually tested for your application. Further details on request.

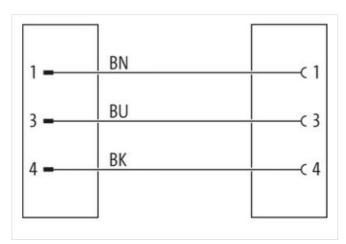
## **Link to Product**

## Illustration



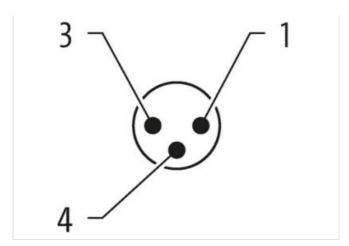


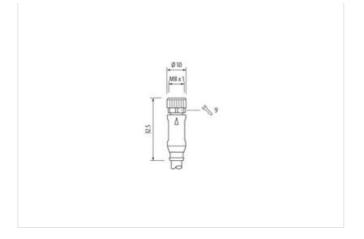






stay connected





Product may differ from Image



Cable length





1,7 m





| Side 1                                    |                   |
|---|-------------------|
| Tightening torque                         | 0,4 Nm            |
| Mounting method                           | inserted, screwed |
| Coating contact                           | gold plated       |
| Family construction form                  | M8                |
| Thread                                    | M8 x 1            |
| suitable for corrugated tube (internal Ø) | 6,5 mm            |
| Material contact                          | Copper alloy      |
| No. of poles                              | 3                 |
| Width across flats                        | SW9               |
| Side 2                                    |                   |
| Tightening torque                         | 0,4 Nm            |
| Mounting method                           | inserted, screwed |
| Coating contact                           | gold plated       |
| Family construction form                  | M8                |
| Thread                                    | M8 x 1            |
| Material contact                          | Copper alloy      |
| No. of poles                              | 3                 |
| Commercial data                           |                   |
| ECLASS-6.0                                | 27279218          |
| ECLASS-6.1                                | 27279218          |
| ECLASS-7.0                                | 27279218          |
| ECLASS-8.0                                | 27279218          |
| ECLASS-9.0                                | 27060311          |
| ECLASS-10.1                               | 27060311          |
| ECLASS-11.1                               | 27060311          |
| ECLASS-12.0                               | 27060311          |
| ETIM-5.0                                  | EC001855          |
| customs tariff number                     | 85444290          |
| GTIN                                      | 4048879470797     |
| Packaging unit                            | 1                 |
| Electrical data   Supply                  |                   |



stay connected

| Operating voltage AC max.   | 50 V  |
|---|---|
| Operating voltage DC max.   | 60 V  |
| Operating voltage AC (UL-listed)  | 30 V  |
| Operating voltage DC (UL-listed)  | 30 V  |
| Current operating per contact max.  | 4 A   |
| Diagnostics   |   |
| Status indication LED   | no  |
|   | no  |
| Device protection   Electrical  |   |
| Degree of protection (EN IEC 60529)   | IP65, IP67, IP68, IP66K   |
| Additional condition protection degree  | inserted, screwed   |
| Pollution Degree  | 3   |
| Rated surge voltage   | 1,5 kV  |
| Material group (IEC 60664-1)  | l   |
| Mechanical data   Material data   |   |
| Coating locking   | Nickeled  |
| Material gasket   | FKM   |
| Material housing  | PUR   |
| Locking material  | Zinc die-casting  |
| Mechanical data   Mounting data   |   |
| Mounting method   | inserted, screwed, Shaking protection   |
| Environmental characteristics   Climatic  |   |
|   |   |
| Operating temperature min.  | -25 °C  |
| Operating temperature max.  | 85 °C   |
| Additional condition temperature range  | depending on cable quality  |
| Important installation notes  |   |
| Note on strain relief   | Protect the connectors by suitable measures from mechanical loads, e.g. by the usage of cable ties.   |
| Note on bending radius  | <b>Attention:</b> Observe the permissible bending radii when laying cables, as the IP protection class can be endangered by excessive bending forces. |
| Conformity  |   |
| Product standard  | DIN EN 61076-2-114 (M8)   |
| Installation   Cable  |   |
|   | brown blook blue  |
| wire arrangement  | brown, black, blue  |
| Cable identification  | 3   |
| Cable Type  Jacket Color  |   |
| Jacket Color Type of Certificate  | yellow<br>cURus   |
| Amount stranding  | 1   |
| Amount stranding  Stranding   |   |
| wire arrangement  | 3 wires twisted brown, black, blue  |
| Cable weigth  | 26,4 g/m  |
| Material jacket   | PUR   |
| Shore hardness jacket   | 90 ± 5 Shore A  |
|   | lead-free, cadmium-free, CFC-free, halogen-free, silicone-free  |
| •   |   |
| Freedom from ingredients (jacket)   | <del>-</del>  |
| Freedom from ingredients (jacket) Outer-diameter (jacket)   | 4,1 mm  |
| Freedom from ingredients (jacket) Outer-diameter (jacket) Tolerance outer diameter (sheath)   | 4,1 mm<br>± 5 %   |
| Freedom from ingredients (jacket) Outer-diameter (jacket) Tolerance outer diameter (sheath) Material wire insulation  | 4,1 mm<br>± 5 %<br>PP   |
| Freedom from ingredients (jacket) Outer-diameter (jacket) Tolerance outer diameter (sheath) Material wire insulation Amount wires                           | 4,1 mm<br>± 5 %<br>PP<br>3  |
| Freedom from ingredients (jacket) Outer-diameter (jacket) Tolerance outer diameter (sheath) Material wire insulation Amount wires Outer diameter insulation | 4,1 mm<br>± 5 %<br>PP<br>3<br>1,25 mm   |
| Freedom from ingredients (jacket) Outer-diameter (jacket) Tolerance outer diameter (sheath) Material wire insulation Amount wires                           | 4,1 mm<br>± 5 %<br>PP<br>3  |

The information in this Product-PDF has been compiled with the utmost care. Liability for the correctness completeness and topicality of the information is restricted to gross negligence. Version: 2024-06-23



| stay connected | ı |
|----------------|---|
|----------------|---|

| Amount strands (wire)                             | 32   |
|---|--|
| Diameter of single wires                          | 0,1 mm   |
| Conductor crosssection (wire)                     | 0,25 mm <sup>2</sup>                                 |
| Material conductor wire                           | Stranded copper wire, bare                           |
| Conductor type (wire)                             | strand class 6                                       |
| Nominal voltage AC max.                           | 300 V  |
| Current load capacity (standard)                  | to DIN VDE 0298-4                                    |
| Current load capacity min. wire                   | 4,5 A  |
| Electrical resistance line constant wire          | 79 Ω/km @ 20 °C                                      |
| AC withstand voltage (wire - wire)                | 2,5 kV @ 60 s  |
| Power frequency withstand voltage (wire - jacket) | 2,5 kV @ 60 s  |
| Min. operating temperature (static)               | -40 °C   |
| Max. operating temperature (fixed)                | 80 °C / 90 °C @ 10000 h Operation                    |
| Operating temperature min. (dynamic)              | -25 °C   |
| Operating temperature max. (dynamic)              | 80 °C / 90 °C @ 10000 h Operation                    |
| Flame resistance                                  | IEC 60332-2-2   UL 1581 § 1100 FT2   UL 1581 § 1090  |
| chemical resistance                               | Good, application-related testing                    |
| Gasoline resistance                               | Good, application-related testing                    |
| Oil resistance                                    | Good, application-related testing   DIN EN 60811-404 |
| Bending radius (fixed)                            | 5 x Outer diameter                                   |
| Bending radius (dynamic)                          | 10 x Outer diameter                                  |
| No. of bending cycles (C-track)                   | 10 Mio. @ 25 °C                                      |
| Traversing distance (C-track)                     | 10 m @ 25 °C   horizontal                            |
| Travel speed (C-track)                            | 3 m/s @ 25 °C  |
| No. of torsion cycles                             | 2 Mio.   |
| Torsion stress                                    | ± 180 °/m  |
| Torsion speed                                     | 35 cycles/min  |