

M12 male 90° A-cod. with cable shielded

PUR 4x0.34 shielded gy 10m

Male 90° M12, 4-pole shielded A-coded

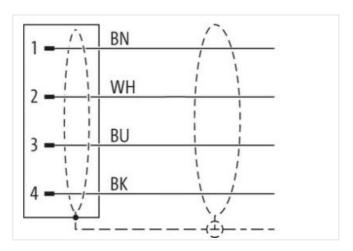
Plastic housings with good resistance against chemicals and oils.

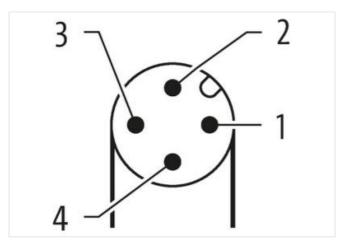
The resistance to aggressive media should be individually tested for your application. Further details on request. Further cable lengths on request.

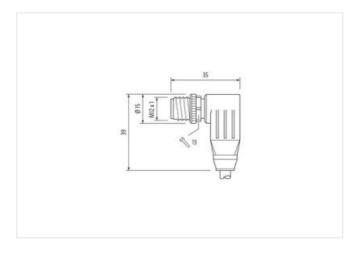
Link to Product

Illustration









Product may differ from Image









Cable length

10 m

Side 1

Tightening torque

0,6 Nm



stay connected

inserted, screwed
gold plated
M12
M12 x 1
A
Copper alloy
PUR
4
SW13
IP65, IP66K, IP67
20 mm
gold plated
27279218
27279218
27279218
27279218
27060311
27060311
27060311
27060311
EC001855
85444290
4048879200585
1
60 V
60 V
4 A
no
20 mm
M12 x 1
inserted, screwed
3
1,5 kV
Nickeled
nickel plated
Zinc die-casting
Zinc die-casting
inserted, screwed, Shaking protection
-25 °C

The information in this Product-PDF has been compiled with the utmost care. Liability for the correctness completeness and topicality of the information is restricted to gross negligence. Version: 2024-04-26



stay connected

Conformity	
Product standard	DIN EN 61076-2-101 (M12)
Installation Cable	
Cable identification	331
Jacket Color	gray
Amount stranding	1
Stranding	4 wires twisted
Banding	Fleece. Foil
wire arrangement	brown, black, blue, white
No. of bending cycles (C-track)	0,1 Mio. @ 25 °C
	PUR
Material jacket Shore hardness jacket	85 ± 5 Shore A
<u> </u>	
Freedom from ingredients (jacket)	lead-free, cadmium-free, CFC-free, silicone-free 5.9 mm
Outer-diameter (jacket)	·
Tolerance outer diameter (sheath)	±5% PVC
Material inner jacket	
Color (inner jacket) Material wire insulation	gray PVC
Amount wires	4
Outer diameter insulation	1,4 mm
Outer diameter tolerance core insulation	±5%
Shore hardness wire insulation	85 ± 5 Shore A
Ingredient freeness wire insulation	lead-free, cadmium-free, CFC-free, silicone-free
Amount strands (wire)	42
Diameter of single wires	0,1 mm
Conductor crosssection (wire)	0,34 mm ²
Material conductor wire	Stranded copper wire, bare
Conductor type (wire)	strand class 6
Traversing distance (C-track)	5 m @ 25 °C
Current load capacity (standard)	to DIN VDE 0298-4
Current load capacity min. wire	4,8 A
Electrical resistance line constant wire	57 Ω/km @ 20 °C
Max. rated voltage power (conductor - ground)	300 V
Max. rated voltage power (conductor - conductor)	350 V
AC withstand voltage power (wire - shield)	1,5 kV @ 60 s
Power frequency withstand voltage power (wire - jacket)	2 kV @ 60 s
AC withstand voltage power (wire - wire)	2 kV @ 60 s
Min. operating temperature (static)	-30 °C
Max. operating temperature (fixed)	80 °C
Operating temperature min. (dynamic)	-5 °C
Operating temperature max. (dynamic)	70 °C
Flame resistance	UL 1581 § 1100 FT2 IEC 60332-2-2 UL 1581 § 1090
chemical resistance	Good, application-related testing
Gasoline resistance	Good, application-related testing
Oil resistance	Good, application-related testing DIN EN 60811-404
Bending radius (installation)	x Outer diameter
Bending radius (fixed)	10 x Outer diameter
Bending radius (dynamic)	15 x Outer diameter