

## M12 female 0° A-cod. with cable shielded

PUR 5x0.34 shielded gy UL/CSA+drag ch. 7m

M12, 5-pole Female straight shielded

with cable sleeves


Plastic housings with good resistance against chemicals and oils.

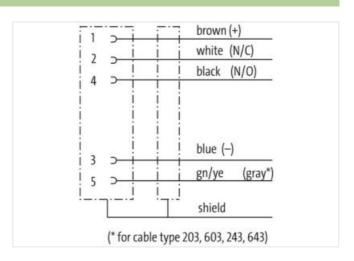
The resistance to aggressive media should be individually tested for your application. Further details on request.

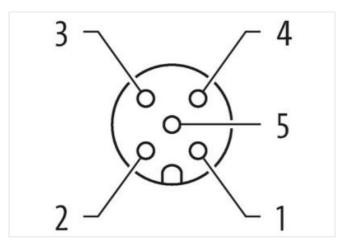
Further cable lengths on request.

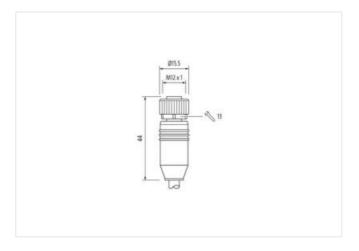
## **Link to Product**

## Illustration









Product may differ from Image













Cable length

7 m

Side 1

Tightening torque

0,6 Nm

The information in this Product-PDF has been compiled with the utmost care.

Liability for the correctness completeness and topicality of the information is restricted to gross negligence. Version: 2024-04-23



stay connected

| Mounting method                          | inserted, screwed                     |
|--|---------------------------------------|
| Family construction form                 | M12                                   |
| Thread                                   | M12 x 1                               |
| Cable outlet                             | straight                              |
| Coding                                   | A                                     |
| Material                                 | PUR                                   |
| Width across flats                       | SW13                                  |
| Degree of protection (EN IEC 60529)      | IP65, IP66K, IP67                     |
| Side 2                                   | 55, 55, 5.                            |
|  |                                       |
| Stripping length (jacket)                | 20 mm                                 |
| Commercial data                          |                                       |
| ECLASS-6.0                               | 27279218                              |
| ECLASS-7.0                               | 27279218                              |
| ECLASS-8.0                               | 27279218                              |
| ECLASS-9.0                               | 27060311                              |
| ECLASS-10.1                              | 27060311                              |
| ECLASS-11.1                              | 27060311                              |
| ECLASS-12.0                              | 27060311                              |
| ETIM-5.0                                 | EC001855                              |
| customs tariff number                    | 85444290                              |
| GTIN                                     | 4048879730778                         |
| Packaging unit                           | 1                                     |
| Electrical data   Supply                 |                                       |
| Operating voltage AC max.                | 60 V                                  |
| Operating voltage DC max.                | 60 V                                  |
| Operating voltage AC (UL-listed)         | 30 V                                  |
| Operating voltage DC (UL-listed)         | 30 V                                  |
| Current operating per contact max.       | 4 A                                   |
| Installation   Connection                |                                       |
| Stripping length (jacket)                | 20 mm                                 |
| Mounting set                             | M12 x 1                               |
| Gender                                   | female                                |
| Device protection   Electrical           |                                       |
| Additional condition protection degree   | inserted, screwed                     |
| Pollution Degree                         | 3                                     |
| Rated surge voltage                      | 1,5 kV                                |
| Material group (IEC 60664-1)             | I                                     |
| Mechanical data                          |                                       |
| Contour for corrugated hose              | without                               |
| Mechanical data   Material data          |                                       |
| Coating locking                          | Nickeled                              |
| Coating of fitting                       | nickel plated                         |
| Locking material                         | Zinc die-casting                      |
| Material screw connection                | Zinc die-casting Zinc die-casting     |
| Mechanical data   Mounting data          |                                       |
|  | inported caraged Shaking protection   |
| Mounting method                          | inserted, screwed, Shaking protection |
| Environmental characteristics   Climatic |                                       |
| Operating temperature min.               | -25 °C                                |
| Operating temperature max.               | 85 °C                                 |
| Additional condition temperature range   | depending on cable quality            |
| Conformity                               |                                       |

The information in this Product-PDF has been compiled with the utmost care. Liability for the correctness completeness and topicality of the information is restricted to gross negligence. Version: 2024-04-23



stay connected

| Product standard | DIN EN 61076-2-101 (M12) |  |
|------------------|--------------------------|--|
|                  |                          |  |

| Product standard  | DIN EN 61076-2-101 (M12)  |
|---|---|
| Installation   Cable  |   |
| Cable identification  | 242   |
| Cable Type  | 3   |
| Jacket Color  | gray  |
| Type of Certificate   | cURus   |
| Amount stranding  | 1   |
| Stranding   | 5 wires around Core filler twisted                                |
| Cable shielding (type)  | copper braid, tinned  |
| Cable shielding (coverage)  | 80 %  |
| Banding   | Fleece, Foil  |
| Filler  | yes   |
| wire arrangement  | brown, black, blue, white, green-yellow                           |
| No. of bending cycles (C-track)                                     | 5 Mio. @ 25 °C  |
| Cable weigth  | 57,2 g/m  |
| Material jacket   | PUR   |
| Shore hardness jacket   | 90 ± 5 Shore A  |
| Freedom from ingredients (jacket)                                   | lead-free, cadmium-free, CFC-free, halogen-free, silicone-free    |
| Outer-diameter (jacket)   | 5,6 mm  |
| Tolerance outer diameter (sheath)                                   | ± 5 %   |
| Material wire insulation  | PP  |
| Amount wires  | 5   |
| Outer diameter insulation   | 1,25 mm   |
| Outer diameter insulation  Outer diameter tolerance core insulation | ± 5 %   |
| Shore hardness wire insulation                                      | 70 ± 5 Shore D  |
|   |   |
| Ingredient freeness wire insulation                                 | lead-free, cadmium-free, CFC-free, halogen-free, silicone-free 42 |
| Amount strands (wire)   | 0.1 mm  |
| Diameter of single wires  Conductor crosssection (wire)             | 0,34 mm <sup>2</sup>  |
| Material conductor wire   |   |
| -   | Stranded copper wire, bare  |
| Conductor type (wire)   | strand class 6  5 m @ 25 °C   horizontal                          |
| Traversing distance (C-track)                                       |   |
| Current load capacity (standard)                                    | to DIN VDE 0298-4   |
| Current load capacity min. wire                                     | 4,5 A   |
| Electrical resistance line constant wire                            | 57 Ω/km @ 20 °C   |
| Nominal voltage power AC max.                                       | 300 V   |
| AC withstand voltage power (wire - shield)                          | 2 kV @ 60 s   |
| Power frequency withstand voltage power (wire - jacket)             | 2 kV @ 60 s   |
| AC withstand voltage power (wire - wire)                            | 2 kV @ 60 s   |
| Min. operating temperature (static)                                 | -40 °C  |
| Max. operating temperature (fixed)                                  | 80 °C / 90 °C @ 10000 h Operation                                 |
| Operating temperature min. (dynamic)                                | -25 °C  |
| Operating temperature max. (dynamic)                                | 80 °C / 90 °C @ 10000 h Operation                                 |
| Flame resistance  | IEC 60332-2-2   UL 1581 § 1100 FT2   UL 1581 § 1090               |
| chemical resistance   | Good, application-related testing                                 |
| Gasoline resistance   | Good, application-related testing                                 |
| Oil resistance  | Good, application-related testing   DIN EN 60811-404              |
| Bending radius (fixed)  | 5 x Outer diameter  |
| Bending radius (dynamic)  | 10 x Outer diameter   |
| No. of torsion cycles   | 2 Mio.  |
| Torsion speed   | 35 cycles/min   |
| Torsion stress  | ± 30 °/m  |
|   |   |