

## M12 female 90° A-cod. with cable shielded

PUR 4x0.34 shielded gy 5m

Female 90° M12, 4-pole shielded

with cable sleeves

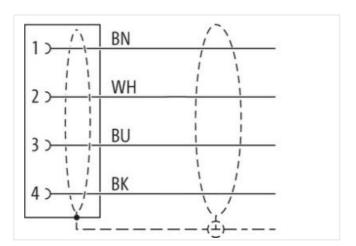
Plastic housings with good resistance against chemicals and oils.

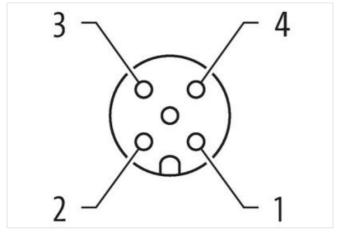
The resistance to aggressive media should be individually tested for your application. Further details on request. Further cable lengths on request.

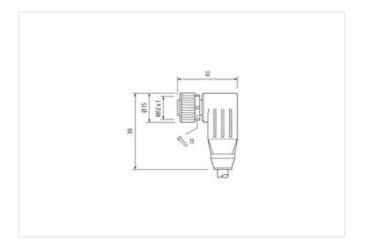
## **Link to Product**

## Illustration









Product may differ from Image











Cable length

5 m

Side 1

Tightening torque 0,6 Nm



stay connected

Mounting method	inserted, screwed
Family construction form	M12
Thread	M12 x 1
Coding	A
Material	PUR
Width across flats	SW13
Degree of protection (EN IEC 60529)	IP65, IP66K, IP67
Commercial data	
ECLASS-6.0	27279218
ECLASS-7.0	27279218
ECLASS-8.0	27279218
ECLASS-9.0	27060311
ECLASS-10.1	27060311
ECLASS-11.1	27060311
ECLASS-12.0	27060311
ETIM-5.0	EC001855
customs tariff number	85444290
GTIN	4048879199162
Packaging unit	1
Electrical data   Supply	
Operating voltage AC max.	60 V
Operating voltage DC max.	60 V
Current operating per contact max.	4 A
Installation   Connection	
Mounting set	M12 x 1
Device protection   Electrical	
Additional condition protection degree	inserted, screwed
Pollution Degree	3
Rated surge voltage	1,5 kV
Material group (IEC 60664-1)	1
Mechanical data   Material data	
Coating locking	Nickeled
Coating of fitting	nickel plated
Locking material	Zinc die-casting
Material screw connection	Zinc die-casting
Mechanical data   Mounting data	
Mounting method	inserted, screwed, Shaking protection
Environmental characteristics   Climatic	
Operating temperature min.	-25 °C
Operating temperature max.	85 °C
Additional condition temperature range	depending on cable quality
Conformity	
Product standard	DIN EN 61076-2-101 (M12)
Installation   Cable	
Cable identification	331
Jacket Color	gray
Amount stranding	1
Stranding	4 wires twisted
Banding	Fleece, Foil
wire arrangement	brown, black, blue, white
No. of bending cycles (C-track)	0,1 Mio. @ 25 °C

The information in this Product-PDF has been compiled with the utmost care. Liability for the correctness completeness and topicality of the information is restricted to gross negligence. Version: 2024-04-20



Material jacket	PUR
Shore hardness jacket	85 ± 5 Shore A
Freedom from ingredients (jacket)	lead-free, cadmium-free, CFC-free, silicone-free
Outer-diameter (jacket)	5,9 mm
Tolerance outer diameter (sheath)	±5%
Material inner jacket	PVC
Color (inner jacket)	gray
Material wire insulation	PVC
Amount wires	4
Outer diameter insulation	1,4 mm
Outer diameter tolerance core insulation	±5%
Shore hardness wire insulation	85 ± 5 Shore A
Ingredient freeness wire insulation	lead-free, cadmium-free, CFC-free, silicone-free
Amount strands (wire)	42
Diameter of single wires	0,1 mm
Conductor crosssection (wire)	0,34 mm²
Material conductor wire	Stranded copper wire, bare
Conductor type (wire)	strand class 6
Traversing distance (C-track)	5 m @ 25 °C
Current load capacity (standard)	to DIN VDE 0298-4
Current load capacity min. wire	4,8 A
Current load capacity min. wire  Electrical resistance line constant wire	4,8 A 57 Ω/km @ 20 °C
	,
Electrical resistance line constant wire	57 Ω/km @ 20 °C
Electrical resistance line constant wire  Max. rated voltage power (conductor - ground)  Max. rated voltage power (conductor -	57 Ω/km @ 20 °C 300 V
Electrical resistance line constant wire  Max. rated voltage power (conductor - ground)  Max. rated voltage power (conductor - conductor)	57 Ω/km @ 20 °C 300 V 350 V
Electrical resistance line constant wire  Max. rated voltage power (conductor - ground)  Max. rated voltage power (conductor - conductor)  AC withstand voltage power (wire - shield)  Power frequency withstand voltage power	57 Ω/km @ 20 °C 300 V 350 V 1,5 kV @ 60 s
Electrical resistance line constant wire  Max. rated voltage power (conductor - ground)  Max. rated voltage power (conductor - conductor)  AC withstand voltage power (wire - shield)  Power frequency withstand voltage power (wire - jacket)	57 Ω/km @ 20 °C 300 V 350 V 1,5 kV @ 60 s 2 kV @ 60 s
Electrical resistance line constant wire  Max. rated voltage power (conductor - ground)  Max. rated voltage power (conductor - conductor)  AC withstand voltage power (wire - shield)  Power frequency withstand voltage power (wire - jacket)  AC withstand voltage power (wire - wire)	57 Ω/km @ 20 °C 300 V 350 V 1,5 kV @ 60 s 2 kV @ 60 s
Electrical resistance line constant wire  Max. rated voltage power (conductor - ground)  Max. rated voltage power (conductor - conductor)  AC withstand voltage power (wire - shield)  Power frequency withstand voltage power (wire - jacket)  AC withstand voltage power (wire - wire)  Min. operating temperature (static)	57 Ω/km @ 20 °C 300 V 350 V 1,5 kV @ 60 s 2 kV @ 60 s 2 kV @ 60 s
Electrical resistance line constant wire  Max. rated voltage power (conductor - ground)  Max. rated voltage power (conductor - conductor)  AC withstand voltage power (wire - shield)  Power frequency withstand voltage power (wire - jacket)  AC withstand voltage power (wire - wire)  Min. operating temperature (static)  Max. operating temperature (fixed)	57 Ω/km @ 20 °C 300 V 350 V 1,5 kV @ 60 s 2 kV @ 60 s 2 kV @ 60 s -30 °C 80 °C
Electrical resistance line constant wire  Max. rated voltage power (conductor - ground)  Max. rated voltage power (conductor - conductor)  AC withstand voltage power (wire - shield)  Power frequency withstand voltage power (wire - jacket)  AC withstand voltage power (wire - wire)  Min. operating temperature (static)  Max. operating temperature (fixed)  Operating temperature min. (dynamic)	57 Ω/km @ 20 °C 300 V 350 V 1,5 kV @ 60 s 2 kV @ 60 s 2 kV @ 60 s -30 °C 80 °C -5 °C
Electrical resistance line constant wire  Max. rated voltage power (conductor - ground)  Max. rated voltage power (conductor - conductor)  AC withstand voltage power (wire - shield)  Power frequency withstand voltage power (wire - jacket)  AC withstand voltage power (wire - wire)  Min. operating temperature (static)  Max. operating temperature (fixed)  Operating temperature min. (dynamic)  Operating temperature max. (dynamic)	57 Ω/km @ 20 °C 300 V 350 V  1,5 kV @ 60 s 2 kV @ 60 s -30 °C 80 °C -5 °C 70 °C
Electrical resistance line constant wire  Max. rated voltage power (conductor - ground)  Max. rated voltage power (conductor - conductor)  AC withstand voltage power (wire - shield)  Power frequency withstand voltage power (wire - jacket)  AC withstand voltage power (wire - wire)  Min. operating temperature (static)  Max. operating temperature (fixed)  Operating temperature min. (dynamic)  Operating temperature max. (dynamic)  Flame resistance	57 Ω/km @ 20 °C 300 V 350 V 1,5 kV @ 60 s 2 kV @ 60 s 2 kV @ 60 s -30 °C 80 °C -5 °C 70 °C UL 1581 § 1100 FT2   IEC 60332-2-2   UL 1581 § 1090
Electrical resistance line constant wire  Max. rated voltage power (conductor - ground)  Max. rated voltage power (conductor - conductor)  AC withstand voltage power (wire - shield)  Power frequency withstand voltage power (wire - jacket)  AC withstand voltage power (wire - wire)  Min. operating temperature (static)  Max. operating temperature (fixed)  Operating temperature min. (dynamic)  Operating temperature max. (dynamic)  Flame resistance  chemical resistance	57 Ω/km @ 20 °C 300 V 350 V 1,5 kV @ 60 s 2 kV @ 60 s 2 kV @ 60 s -30 °C 80 °C -5 °C 70 °C UL 1581 § 1100 FT2   IEC 60332-2-2   UL 1581 § 1090 Good, application-related testing
Electrical resistance line constant wire  Max. rated voltage power (conductor - ground)  Max. rated voltage power (conductor - conductor)  AC withstand voltage power (wire - shield)  Power frequency withstand voltage power (wire - jacket)  AC withstand voltage power (wire - wire)  Min. operating temperature (static)  Max. operating temperature (fixed)  Operating temperature min. (dynamic)  Operating temperature max. (dynamic)  Flame resistance  chemical resistance  Gasoline resistance	57 Ω/km @ 20 °C 300 V 350 V 1,5 kV @ 60 s 2 kV @ 60 s 2 kV @ 60 s -30 °C 80 °C -5 °C 70 °C UL 1581 § 1100 FT2   IEC 60332-2-2   UL 1581 § 1090 Good, application-related testing Good, application-related testing
Electrical resistance line constant wire  Max. rated voltage power (conductor - ground)  Max. rated voltage power (conductor - conductor)  AC withstand voltage power (wire - shield)  Power frequency withstand voltage power (wire - jacket)  AC withstand voltage power (wire - wire)  Min. operating temperature (static)  Max. operating temperature (fixed)  Operating temperature min. (dynamic)  Operating temperature max. (dynamic)  Flame resistance  chemical resistance  Gasoline resistance  Oil resistance	57 Ω/km @ 20 °C  300 V  350 V  1,5 kV @ 60 s  2 kV @ 60 s  2 kV @ 60 s  -30 °C  80 °C  -5 °C  70 °C  UL 1581 § 1100 FT2   IEC 60332-2-2   UL 1581 § 1090  Good, application-related testing  Good, application-related testing   DIN EN 60811-404