

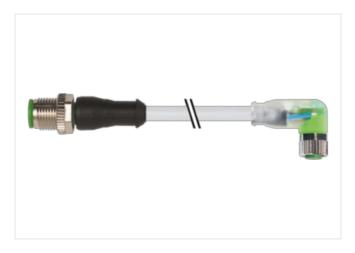
M12 male 0° / M8 female 90° A-cod. LED

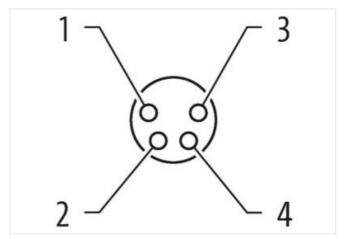
PUR 4x0.25 gy UL/CSA+drag ch. 5m

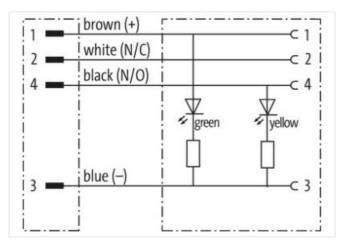
Male straight – female 90° M12 – M8, 4-pole 2× LED (PNP), (NPN) on request Art-No. 7005 - M12 Lite - (plastic hexagonal screw) on request Plastic housings with good resistance against chemicals and oils. The resistance to aggressive media should be individually tested for your application. Further details on request. Further cable lengths on request.

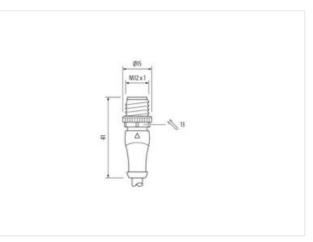
Link to Product

Illustration



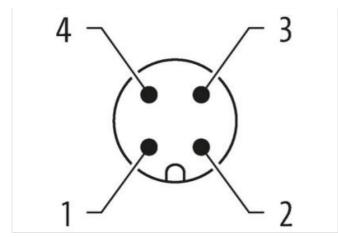


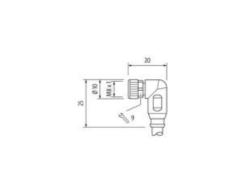




The information in this Product-PDF has been compiled with the utmost care. Liability for the correctness completeness and topicality of the information is restricted to gross negligence. Version: 2024-04-19







Product may differ from Image



Cable length	5 m
Side 1	
Tightening torque	0,6 Nm
Mounting method	inserted, screwed
Family construction form	M12
Thread	M12 x 1
suitable for corrugated tube (internal \emptyset)	10 mm
Coding	A
Material	PUR
Width across flats	SW13
Degree of protection (EN IEC 60529)	IP66K, IP67
Side 2	
Tightening torque	0,4 Nm
Mounting method	inserted, screwed
Family construction form	M8
Thread	M8 x 1
suitable for corrugated tube (internal \emptyset)	6,5 mm
Coding	A
Material	PUR
Width across flats	SW9
Degree of protection (EN IEC 60529)	IP66K, IP67
Commercial data	
ECLASS-6.0	27279218
ECLASS-6.1	27279218
ECLASS-7.0	27279218
ECLASS-8.0	27279218
ECLASS-9.0	27060311
ECLASS-10.1	27060311
ECLASS-11.1	27060311
ECLASS-12.0	27060311
ETIM-5.0	EC001855
customs tariff number	85444290
GTIN	4048879557443

The information in this Product-PDF has been compiled with the utmost care. Liability for the correctness completeness and topicality of the information is restricted to gross negligence. Version: 2024-04-19



Packaging unit	1
Electrical data Supply	
Operating voltage DC	24 V
Operating voltage DC min.	18 V
Operating voltage DC max.	30 V
Operating voltage DC max. (UL-listed)	30 V
Current operating per contact max.	4 A
Diagnostics	
Status indication LED	green, yellow
Device protection Electrical	
Additional condition protection degree	inserted, screwed
Pollution Degree	3
Rated surge voltage	0,8 kV
Material group (IEC 60664-1)	
Mechanical data Material data	
· ·	Niekolod
Coating locking	Nickeled
Coating of fitting	nickel plated
Locking material	Zinc die-casting
Material screw connection	Zinc die-casting
Mechanical data Mounting data	
Mounting method	inserted, screwed, Shaking protection
Environmental characteristics Climatic	
Operating temperature min.	-25 °C
Operating temperature max.	0° C
Additional condition temperature range	depending on cable quality
Conformity	
Product standard	DIN EN 61076-2-101 (M12), DIN EN 61076-2-114 (M8)
Product standard Installation Cable	DIN EN 61076-2-101 (M12), DIN EN 61076-2-114 (M8)
	DIN EN 61076-2-101 (M12), DIN EN 61076-2-114 (M8) 231
Installation Cable	
Installation Cable Cable identification	231
Installation Cable Cable identification Cable Type Jacket Color	231 3
Installation Cable Cable identification Cable Type	231 3 gray
Installation Cable Cable identification Cable Type Jacket Color Type of Certificate	231 3 gray cURus
Installation Cable Cable identification Cable Type Jacket Color Type of Certificate Amount stranding	231 3 gray cURus 1
Installation Cable Cable identification Cable Type Jacket Color Type of Certificate Amount stranding Stranding	231 3 gray cURus 1 4 wires twisted
Installation Cable Cable identification Cable Type Jacket Color Type of Certificate Amount stranding Stranding wire arrangement	231 3 gray cURus 1 4 wires twisted brown, black, blue, white
Installation Cable Cable identification Cable Type Jacket Color Type of Certificate Amount stranding Stranding wire arrangement No. of bending cycles (C-track)	231 3 gray CURus 1 4 wires twisted brown, black, blue, white 10 Mio. @ 25 °C
Installation Cable Cable identification Cable Type Jacket Color Type of Certificate Amount stranding Stranding wire arrangement No. of bending cycles (C-track) Cable weigth	231 3 gray cURus 1 4 wires twisted brown, black, blue, white 10 Mio. @ 25 °C 33 g/m
Installation CableCable identificationCable TypeJacket ColorType of CertificateAmount strandingStrandingwire arrangementNo. of bending cycles (C-track)Cable weigthMaterial jacket	231 3 gray cURus 1 4 wires twisted brown, black, blue, white 10 Mio. @ 25 °C 33 g/m PUR
Installation CableCable identificationCable TypeJacket ColorType of CertificateAmount strandingStrandingwire arrangementNo. of bending cycles (C-track)Cable weigthMaterial jacketShore hardness jacket	231 3 gray cURus 1 4 wires twisted brown, black, blue, white 10 Mio. @ 25 °C 33 g/m PUR 90 ± 5 Shore A
Installation CableCable identificationCable TypeJacket ColorType of CertificateAmount strandingStrandingwire arrangementNo. of bending cycles (C-track)Cable weigthMaterial jacketShore hardness jacketFreedom from ingredients (jacket)	231 3 gray cURus 1 4 wires twisted brown, black, blue, white 10 Mio. @ 25 °C 33 g/m PUR 90 ± 5 Shore A lead-free, cadmium-free, CFC-free, halogen-free, silicone-free
Installation CableCable identificationCable TypeJacket ColorType of CertificateAmount strandingStrandingwire arrangementNo. of bending cycles (C-track)Cable weigthMaterial jacketShore hardness jacketFreedom from ingredients (jacket)Outer-diameter (jacket)	231 3 gray cURus 1 4 wires twisted brown, black, blue, white 10 Mio. @ 25 °C 33 g/m PUR 90 ± 5 Shore A lead-free, cadmium-free, CFC-free, halogen-free, silicone-free 4,5 mm
Installation CableCable identificationCable TypeJacket ColorType of CertificateAmount strandingStrandingwire arrangementNo. of bending cycles (C-track)Cable weigthMaterial jacketShore hardness jacketFreedom from ingredients (jacket)Outer-diameter (jacket)Tolerance outer diameter (sheath)	231 3 gray cURus 1 4 wires twisted brown, black, blue, white 10 Mio. @ 25 °C 33 g/m PUR 90 ± 5 Shore A lead-free, cadmium-free, CFC-free, halogen-free, silicone-free 4,5 mm ± 5 %
Installation CableCable identificationCable TypeJacket ColorType of CertificateAmount strandingStrandingwire arrangementNo. of bending cycles (C-track)Cable weigthMaterial jacketShore hardness jacketFreedom from ingredients (jacket)Outer-diameter (jacket)Tolerance outer diameter (sheath)Material wire insulation	231 3 gray cURus 1 4 wires twisted brown, black, blue, white 10 Mio. @ 25 °C 33 g/m PUR 90 ± 5 Shore A lead-free, cadmium-free, CFC-free, halogen-free, silicone-free 4,5 mm ± 5 % PP
Installation CableCable identificationCable TypeJacket ColorType of CertificateAmount strandingStrandingwire arrangementNo. of bending cycles (C-track)Cable weigthMaterial jacketShore hardness jacketFreedom from ingredients (jacket)Outer-diameter (jacket)Tolerance outer diameter (sheath)Material wire insulationAmount wires	231 3 gray cURus 1 4 wires twisted brown, black, blue, white 10 Mio. @ 25 °C 33 g/m PUR 90 ± 5 Shore A lead-free, cadmium-free, CFC-free, halogen-free, silicone-free 4,5 mm ± 5 % PP 4
Installation CableCable identificationCable TypeJacket ColorType of CertificateAmount strandingStrandingwire arrangementNo. of bending cycles (C-track)Cable weigthMaterial jacketShore hardness jacketFreedom from ingredients (jacket)Outer-diameter (jacket)Tolerance outer diameter (sheath)Material wire insulationAmount wiresOuter diameter insulation	231 3 gray cURus 1 4 wires twisted brown, black, blue, white 10 Mio. @ 25 °C 33 g/m PUR 90 ± 5 Shore A lead-free, cadmium-free, CFC-free, halogen-free, silicone-free 4,5 mm ± 5 % PP 4 1,25 mm
Installation CableCable identificationCable TypeJacket ColorType of CertificateAmount strandingStrandingwire arrangementNo. of bending cycles (C-track)Cable weigthMaterial jacketShore hardness jacketFreedom from ingredients (jacket)Outer-diameter (jacket)Tolerance outer diameter (sheath)Material wire insulationAmount wiresOuter diameter tolerance core insulation	231 3 gray cURus 1 4 wires twisted brown, black, blue, white 10 Mio. @ 25 °C 33 g/m PUR 90 ± 5 Shore A lead-free, cadmium-free, CFC-free, halogen-free, silicone-free 4,5 mm ± 5 % PP 4 1,25 mm ± 5 %
Installation CableCable identificationCable TypeJacket ColorType of CertificateAmount strandingStrandingwire arrangementNo. of bending cycles (C-track)Cable weigthMaterial jacketShore hardness jacketFreedom from ingredients (jacket)Outer-diameter (jacket)Tolerance outer diameter (sheath)Material wire insulationAmount wiresOuter diameter tolerance core insulationShore hardness wire insulation	231 3 gray cURus 1 4 wires twisted brown, black, blue, white 10 Mio. @ 25 °C 33 g/m PUR 90 ± 5 Shore A lead-free, cadmium-free, CFC-free, halogen-free, silicone-free 4,5 mm ± 5 % PP 4 1,25 mm ± 5 % 70 ± 5 Shore D
Installation CableCable identificationCable TypeJacket ColorType of CertificateAmount strandingStrandingwire arrangementNo. of bending cycles (C-track)Cable weigthMaterial jacketShore hardness jacketFreedom from ingredients (jacket)Outer-diameter (jacket)Tolerance outer diameter (sheath)Material wire insulationAmount wiresOuter diameter tolerance core insulationShore hardness wire insulationIngredient freeness wire insulation	231 3 gray cURus 1 4 wires twisted brown, black, blue, white 10 Mio. @ 25 °C 33 g/m PUR 90 ± 5 Shore A lead-free, cadmium-free, CFC-free, halogen-free, silicone-free 4,5 mm ± 5 % PP 4 1,25 mm ± 5 % 70 ± 5 Shore D lead-free, cadmium-free, CFC-free, halogen-free, silicone-free

The information in this Product-PDF has been compiled with the utmost care. Liability for the correctness completeness and topicality of the information is restricted to gross negligence. Version: 2024-04-19



Material conductor wire	Stranded copper wire, bare
Conductor type (wire)	strand class 6
Traversing distance (C-track)	10 m @ 25 °C horizontal
Current load capacity (standard)	to DIN VDE 0298-4
Current load capacity min. wire	3,6 A
Electrical resistance line constant wire	79 Ω/km @ 20 °C
Nominal voltage power AC max.	300 V
Power frequency withstand voltage power (wire - jacket)	2,5 kV @ 60 s
AC withstand voltage power (wire - wire)	2,5 kV @ 60 s
Min. operating temperature (static)	-40 °C
Max. operating temperature (fixed)	80 °C / 90 °C @ 10000 h Operation
Operating temperature min. (dynamic)	-25 °C
Operating temperature max. (dynamic)	80 °C / 90 °C @ 10000 h Operation
Flame resistance	IEC 60332-2-2 UL 1581 § 1090 UL 1581 § 1100 FT2
chemical resistance	Good, application-related testing
Gasoline resistance	Good, application-related testing
Oil resistance	Good, application-related testing DIN EN 60811-404
Bending radius (fixed)	5 x Outer diameter
Bending radius (dynamic)	10 x Outer diameter
No. of torsion cycles	2 Mio.
Torsion speed	35 cycles/min
Torsion stress	± 180 °/m

The information in this Product-PDF has been compiled with the utmost care. Liability for the correctness completeness and topicality of the information is restricted to gross negligence. Version: 2024-04-19