

MQ15-X-Power male 0° / MQ15-X-Power female 0°

PVC 4x1,5 bk UL/CSA 2,0m

Male straight – female straight MQ15, 4-pole without cable sleeves

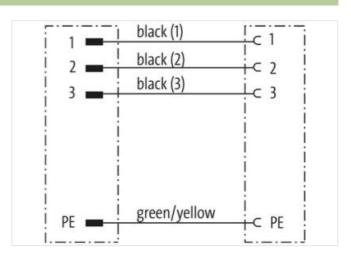
Plastic housings with good resistance against chemicals and oils.

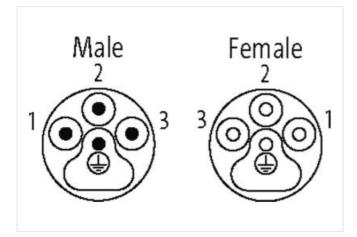
The resistance to aggressive media should be individually tested for your application. Further details on request. Further cable lengths on request.

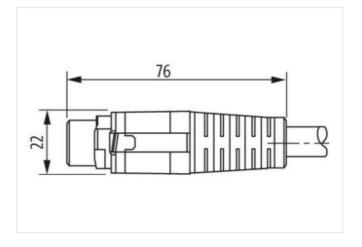
Link to Product

Illustration

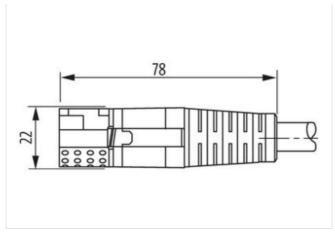












Product may differ from Image

Cable length	2 m
Side 1	
Mounting method	inserted, screwed
Coating contact	silver-plated
Family construction form	MQ15
Material contact	Copper alloy
No. of poles	4
Side 2	
Mounting method	inserted, screwed
Coating contact	silver-plated
Family construction form	MQ15
Material contact	Copper alloy
No. of poles	4
Commercial data	
ECLASS-6.0	27279218
ECLASS-6.1	27279218
ECLASS-7.0	27279218
ECLASS-8.0	27279218
ECLASS-9.0	27060327
ECLASS-10.1	27060311
ECLASS-11.1	27060311
ECLASS-12.0	27060327
ETIM-5.0	EC001576
customs tariff number	85444290
GTIN	4048879707107
Packaging unit	1
Electrical data Supply	
Operating voltage AC max.	600 V
Current operating per contact max.	13 A
Diagnostics	
Status indication LED	no
Installation Connection	
Mating cycles min.	500
Installation Pin assignment	
Configuration	fully used
Device protection Electrical	

The information in this Product-PDF has been compiled with the utmost care. Liability for the correctness completeness and topicality of the information is restricted to gross negligence. Version: 2024-04-26



Degree of protection (EN IEC 60529)	IP67	
Additional condition protection degree	inserted, screwed	
Pollution Degree	3	
Rated surge voltage	4 kV	
Material group (IEC 60664-1)	T	
Mechanical data Material data		
Combustibility class housing (UL94)	НВ	
Material housing	Plastic	
Material contact carrier	PA	
Mechanical data Mounting data		
Looking techniques	bayonet-locking	
Environmental characteristics Climatic		
Operating temperature min.	-25 °C	
Operating temperature max.	80 °C	
Additional condition temperature range	depending on cable quality	
Installation Cable		
Cable identification	P22	
Jacket Color	black	
wire arrangement	black 1, black 2, black 3, green-yellow	
Material jacket	PVC	
Outer-diameter (jacket)	7,4 mm	
Tolerance outer diameter (sheath)	±5%	
Material wire insulation	PP	
Amount wires	4	
Conductor crosssection (wire)	1,5 mm ²	
Material conductor wire	Stranded copper wire, bare	
Electrical resistance line constant wire	13,3 Ω/km @ 20 °C	
Nominal voltage power AC max.	1000 V	
Power frequency withstand voltage power (wire - jacket)	4 kV	
AC withstand voltage power (wire - wire)	4 kV	
Min. operating temperature (static)	-20 °C	
Max. operating temperature (fixed)	80 °C	
Operating temperature min. (dynamic)	-5 °C	
Operating temperature max. (dynamic)	80 °C	
Flame resistance	IEC 60332-2-2 UL 1581 § 1090 UL 1581 § 1100 FT2	
chemical resistance	Good, application-related testing	
Gasoline resistance	Good, application-related testing	
Oil resistance	DIN EN 60811-404 Good, application-related testing	
Bending radius (fixed)	5 x Outer diameter	
Bending radius (dynamic)	15 x Outer diameter	