

## M8 male 0° A-cod. with cable shielded

PUR 1x4xAWG26 shielded gn UL/CSA+drag ch. 7.5m

**Ethernet CAT5e** Male straight M8, 4-pole shielded


Further cable lengths on request.

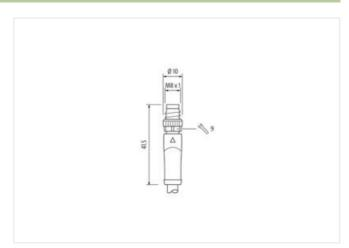
Plastic housings with good resistance against chemicals and oils.

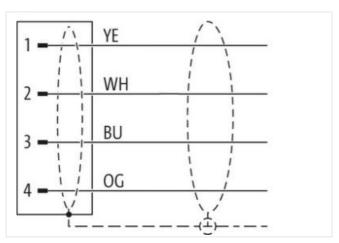
The resistance to aggressive media should be individually tested for your application. Further details on request.

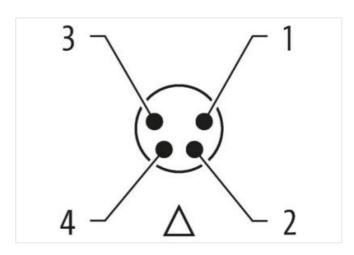
## **Link to Product**

## Illustration









Product may differ from Image











Cable length

7,5 m

Side 1

Tightening torque

0,4 Nm

The information in this Product-PDF has been compiled with the utmost care.

Liability for the correctness completeness and topicality of the information is restricted to gross negligence. Version: 2024-04-29



stay connected

Mounting method	inserted, screwed
Family construction form	M8
Thread	M8 x 1
suitable for corrugated tube (internal Ø)	8,5 mm
Material	PUR
Width across flats	SW9
Degree of protection (EN IEC 60529)	IP65, IP66K, IP67
Commercial data	
ECLASS-6.0	27061801
ECLASS-6.1	27060307
ECLASS-7.0	27060307
ECLASS-8.0	27060307
ECLASS-9.0	27060307
ECLASS-10.1	27060307
ECLASS-11.1	27060307
ECLASS-12.0	27060307
ETIM-5.0	EC002599
customs tariff number	85444290
GTIN	4048879375184
Packaging unit	1
Electrical data   Supply	
Operating voltage DC	60 V
Current operating per contact max.	1,5 A
Industrial communication	
Transfer parameters	With reference to CAT5, Class D (ISO/IEC 11801)
Data transmission rate max.	100 MBit/s
Industrial communication   Ethernet func	etionality
duplex	Full duplex
Installation   Connection	
Mounting set	M8 x 1
Device protection   Electrical	
	innerted paramed
Additional condition protection degree	inserted, screwed
Pollution Degree  Rated surge voltage	3 0,8 kV
Material group (IEC 60664-1)	I I
Mechanical data   Material data	
Coating locking	Nickeled
Coating locking Coating of fitting	nickel plated
Coating locking Coating of fitting Locking material	nickel plated Zinc die-casting
Coating locking Coating of fitting Locking material Material screw connection	nickel plated
Coating locking Coating of fitting Locking material Material screw connection  Mechanical data   Mounting data	nickel plated  Zinc die-casting  Brass
Coating locking Coating of fitting Locking material Material screw connection  Mechanical data   Mounting data  Mounting method	nickel plated Zinc die-casting
Coating locking Coating of fitting Locking material Material screw connection  Mechanical data   Mounting data	nickel plated  Zinc die-casting  Brass  inserted, screwed, Shaking protection
Coating locking Coating of fitting Locking material Material screw connection Mechanical data   Mounting data Mounting method Environmental characteristics   Climatic Operating temperature min.	nickel plated Zinc die-casting Brass inserted, screwed, Shaking protection -25 °C
Coating locking Coating of fitting Locking material Material screw connection Mechanical data   Mounting data Mounting method Environmental characteristics   Climatic Operating temperature min. Operating temperature max.	nickel plated Zinc die-casting Brass inserted, screwed, Shaking protection  -25 °C 85 °C
Coating locking Coating of fitting Locking material Material screw connection Mechanical data   Mounting data Mounting method Environmental characteristics   Climatic Operating temperature min.	nickel plated Zinc die-casting Brass inserted, screwed, Shaking protection -25 °C
Coating locking Coating of fitting Locking material Material screw connection Mechanical data   Mounting data Mounting method Environmental characteristics   Climatic Operating temperature min. Operating temperature max.	nickel plated Zinc die-casting Brass inserted, screwed, Shaking protection  -25 °C 85 °C
Coating locking Coating of fitting Locking material Material screw connection  Mechanical data   Mounting data Mounting method Environmental characteristics   Climatic Operating temperature min. Operating temperature max. Additional condition temperature range	nickel plated Zinc die-casting Brass inserted, screwed, Shaking protection  -25 °C 85 °C
Coating locking Coating of fitting Locking material Material screw connection  Mechanical data   Mounting data  Mounting method  Environmental characteristics   Climatic Operating temperature min. Operating temperature max.  Additional condition temperature range Important installation notes	nickel plated Zinc die-casting Brass inserted, screwed, Shaking protection  -25 °C 85 °C depending on cable quality



stay connec	ted
-------------	-----

Cable identification	791
Jacket Color	green
Type of Certificate	cURus
Amount stranding	1
Stranding	4 wires star-shaped twisted
Cable shielding (type)	copper braid, tinned
Cable shielding (coverage)	85 %
Banding	Fiber tape, Fleece, Foil
Filler	yes
wire arrangement	white, orange, blue, yellow
Cable weigth	59,4 g/m
Material jacket	PUR
Freedom from ingredients (jacket)	lead-free, CFC-free, halogen-free
Outer-diameter (jacket)	4,9 mm
Tolerance outer diameter (sheath)	±5%
Material wire insulation	PP
Amount wires	4
Outer diameter insulation	1,04 mm
Outer diameter tolerance core insulation	±5%
Ingredient freeness wire insulation	lead-free, CFC-free, halogen-free
Amount strands (wire)	19
Diameter of single wires	26 AWG
Conductor crosssection (wire)	26 AWG
Material conductor wire	copper stranded wire, tinned
Traversing distance (C-track)	5 m
Current load capacity (standard)	to DIN VDE 0298-4
Current load capacity min. wire	2,4 A
Characteristic impedance	100 Ω ± 15 % @ 100 MHz
Electrical resistance line constant wire	140 Ω/km
Nominal voltage power AC max.	300 V
Electric capacitance (power)	51000 pF/km
AC withstand voltage power (wire - shield)	0,7 kV @ 60 s
Power frequency withstand voltage power (wire - jacket)	0,7 kV @ 60 s
AC withstand voltage power (wire - wire)	0,7 kV @ 60 s
Min. operating temperature (static)	-40 °C
Max. operating temperature (fixed)	80 °C
Operating temperature min. (dynamic)	-30 °C
Operating temperature max. (dynamic)	70 °C
Flame resistance	IEC 60332-2-2   UL 1581 § 1100 FT2   UL 1581 § 1090
chemical resistance	Good, application-related testing
Gasoline resistance	Good, application-related testing
Oil resistance	DIN EN 60811-404   Good, application-related testing
Bending radius (fixed)	7,5 x Outer diameter
Bending radius (dynamic)	12,5 x Outer diameter