

M12 male 0° A-cod. with cable

PUR 4x0.34 ye UL/CSA+drag ch. 6m


Male straight M12, 4-pole with cable sleeves

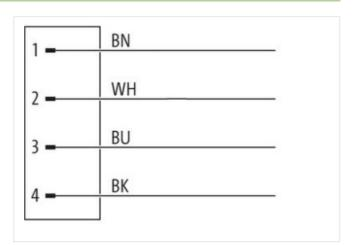
Plastic housings with good resistance against chemicals and oils.

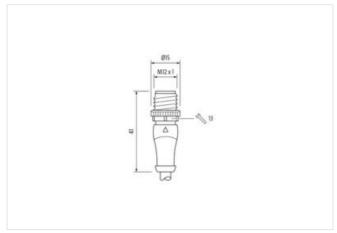
The resistance to aggressive media should be individually tested for your application. Further details on request. Further cable lengths on request.

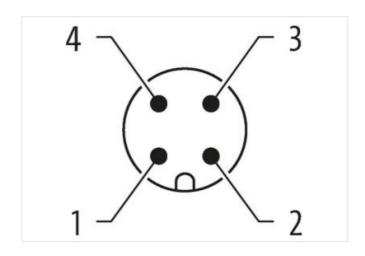
Link to Product

Illustration









Product may differ from Image













Cable length

6 m

Side 1

Tightening torque 0,6 Nm



stay connected

Mounting method	inserted, screwed
Family construction form	M12
Thread	M12 x 1
suitable for corrugated tube (internal Ø)	10 mm
Coding	A
Material	PUR
Width across flats	SW13
Degree of protection (EN IEC 60529)	IP65, IP66K, IP67
Commercial data	
ECLASS-6.0	27279218
ECLASS-6.1	27279218
ECLASS-7.0	27279218
ECLASS-8.0	27279218
ECLASS-9.0	27060311
ECLASS-10.1	27060311
ECLASS-11.1	27060311
ECLASS-12.0	27060311
ETIM-5.0	EC001855
customs tariff number	85444290
GTIN	4065909049020
Packaging unit	1
Electrical data Supply	
Operating voltage AC max.	250 V
Operating voltage DC max.	250 V
Operating voltage AC (UL-listed)	30 V
Operating voltage DC (UL-listed)	30 V
Current operating per contact max.	4 A
Installation Connection	
Mounting set	M12 x 1
Device protection Electrical	
Additional condition protection degree	inserted, screwed
Pollution Degree	3
Rated surge voltage	2.5 kV
Material group (IEC 60664-1)	
Mechanical data Material data	
·	Nickeled
Coating of fitting	nickel plated
Coating of fitting	·
Locking material Material screw connection	Zinc die-casting Zinc die-casting
Mechanical data Mounting data	Zinc die-casting
Mounting method	inserted, screwed, Shaking protection
Environmental characteristics Climatic	- `
·	
Operating temperature min.	-25 °C
Operating temperature max.	85 °C
Additional condition temperature range	depending on cable quality
Important installation notes	
Note on strain relief	Protect the connectors by suitable measures from mechanical loads, e.g. by the usage of cable ties.
Note on bending radius	Attention: Observe the permissible bending radii when laying cables, as the IP protection class can be endangered by excessive bending forces.
Conformity	
Product standard	DIN EN 61076-2-101 (M12)

The information in this Product-PDF has been compiled with the utmost care. Liability for the correctness completeness and topicality of the information is restricted to gross negligence. Version: 2024-05-19



stay connected

wire arrangement brown, black, blue, white Cable identification 034 Cable Type 3 Jacket Color yellow Type of Certificate cURus Amount stranding 1 Stranding 4 wires twisted wire arrangement brown, black, blue, white Cable weigth 36,3 g/m Material jacket PUR Shore hardness jacket PUR Shore hardness jacket 90±8 Shore hardness jacket 90±8 Shore hardness jacket 95 % Material wire insulation PP Amount wires 4 Outer-diameter (facket) ± 5 % Material wire insulation PP Material wire insulation PP Material wire insulation 1,25 mm Outer diameter tolerance core insulation 70±5 Shore D Ingredient freeness wire insulation 70±5 Shore D Ingredient freeness wire insulation 10 tad-free, cadmium-free, CFC-free, halogen-free, silicone-free Amount strands (wire) 42 Diameter of single wires 0,1 mm Conductor oriessection (wire) 0,34 mm² Material conductor wire Stranded copper wire, bare Conductor type (wire) stranded copper wire, bare Conductor type (wire) stranded copper wire, bare Electrical resistance line constant wire 57 Ω/km @ 20 °C AC withstand voltage (wire - wire) 2,5 kV @ 60 s	Installation Cable	
Cable Interfaction 034 Cable Type 3 Jacket Color yellow Type of Certificate cURus Amount stranding 1 Stranding 4 wires twisted wire arrangement brown, black, blue, white Cable weigth 36,3 g/m Material jacket PUR Shore hardness jacket 90 ± 5 Shore A Freedom from ingredients (jacket) lead-free, cadmium-free, CFC-free, halogen-free, silicone-free Outer-diameter (jacket) 4,5 mm Tolerance outer diameter (sheath) ± 5 % Material wire insulation PP Amount wires 4 Outer diameter tolerance core insulation 1,25 mm Outer diameter tolerance core insulation 70 ± 5 Shore D Ingredient freeness wire insulation 10 ± 5 Shore D Ingredient freeness wire insulation lead-free, cadmium-free, CFC-free, halogen-free, silicone-free Amount strands (wire) 42 Diameter of single wires 0,1 mm Conductor crossection (wire) 0,34 mm² Material conductor wire S Tra	wire arrangement	brown, black, blue, white
Jacket Color yellow Type of Certificate cURus Amount stranding 1 Stranding 4 wires twisted wire arrangement brown, black, blue, white Cable weigth 36.3 g/m Material jacket PUR Shore hardness jacket 99.5 Shore A Freedom from ingredients (jacket) lead-free, cadmium-free, CFC-free, halogen-free, silicone-free Outer-diameter (jacket) 4,5 mm Outer diameter (sheath) ± 5 % Material wire insulation PP Amount wires 4 Outer diameter tolerance core insulation 1,25 mm Outer diameter tolerance core insulation 1,25 mm Outer diameter tolerance core insulation 1,25 mm Ingredient freeness wire insulation 70 ± 5 Shore D Ingredient freeness wire insulation 42 Ingredient freeness wire insulation lead-free, cadmium-free, CFC-free, halogen-free, silicone-free Amount strands (wire) 42 Diameter of single wires 0,1 mm Conductor crosssection (wire) 0,34 mm² Material cond	<u> </u>	
Acket Color yellow	Cable Type	3
Type of Certificate cURus Amount stranding 1 Stranding 4 wires twisted wire arrangement brown, black, blue, white Cable weigth 36,3 g/m Material jacket PUR Shore hardness jacket 90 ± 5 Shore A Freedom from ingredients (jacket) lead-free, cadmium-free, CFC-free, halogen-free, silicone-free Outer-diameter (jacket) 4,5 mm Tolerance outer diameter (sheath) ± 5 % Material wire insulation PP Amount wires 4 Outer diameter insulation 1,25 mm Outer diameter tolerance core insulation ± 5 % Shore hardness wire insulation 70 ± 5 Shore D Ingredient freeness wire insulation 70 ± 5 Shore D Ingredient freeness wire insulation 42 Diameter of single wires 0,1 mm Conductor crosssection (wire) 0,34 mm² Material conductor wire Stranded copper wire, bare Conductor type (wire) stranded copper wire, bare Nominal voltage AC max. 300 V Current load capacity (standard)<	**	
Amount stranding 1 Stranding 4 wires twisted wire arrangement brown, black, blue, white Cable weigth 36,3 g/m Material jacket PUR Shore hardness jacket 90 ± 5 Shore A Freedom from ingredients (jacket) lead-free, cadmium-free, CFC-free, halogen-free, silicone-free Outer-diameter (jacket) 4,5 mm Tolerance outer diameter (sheath) ± 5 % Material wire insulation PP Amount wires 4 Outer diameter tolerance core insulation 1,25 mm Outer diameter tolerance core insulation 5 % Shore hardness wire insulation 70 ± 5 Shore D Ingredient freeness wire insulation lead-free, cadmium-free, CFC-free, halogen-free, silicone-free Amount strands (wire) 42 Diameter of single wires 0,1 mm Conductor crosssection (wire) 0,34 mm² Material conductor wire Stranded copper wire, bare Conductor type (wire) strand class 6 Nominal voltage AC max. 300 V Current load capacity (standard) to DIN VDE 0298-4 Current load capacity (wire - wire) 2,5 kV @ 60 s	Type of Certificate	•
Stranding 4 wires twisted wire arrangement brown, black, blue, white Cable weigth 36,3 g/m Material jacket PUR Shore hardness jacket 90 ± 5 Shore A Freedom from ingredients (jacket) lead-free, cadmium-free, CFC-free, halogen-free, silicone-free Outer-diameter (jacket) 4,5 mm Tolerance outer diameter (sheath) ± 5 % Material wire insulation PP Amount wires 4 Outer diameter insulation 1,25 mm Outer diameter insulation 70 ± 5 Shore D Ingredient freeness wire insulation 70 ± 5 Shore D Ingredient freeness wire insulation 1ead-free, cadmium-free, CFC-free, halogen-free, silicone-free Amount strands (wire) 42 Diameter of single wires 0,1 mm Conductor crosssection (wire) 0,34 mm² Material conductor wire Stranded copper wire, bare Conductor type (wire) strand class 6 Nominal voltage AC max. 300 V Current load capacity min. wire 4,8 A Electrical resistance line constant wire 57 Ω/km @ 20 °C AC withstand voltage (wire - wire) 2,5 kV @ 60 s	**	
wire arrangement brown, black, blue, white Cable weigth 36,3 g/m Material jacket PUR Shore hardness jacket 90 ± 5 Shore A Freedom from ingredients (jacket) lead-free, CFC-free, halogen-free, silicone-free Outer-diameter (jacket) 4,5 mm Tolerance outer diameter (sheath) ± 5 % Material wire insulation PP Amount wires 4 Outer diameter insulation 1,25 mm Outer diameter tolerance core insulation ± 5 % Shore hardness wire insulation 70 ± 5 Shore D Ingredient freeness wire insulation lead-free, cadmium-free, CFC-free, halogen-free, silicone-free Amount strands (wire) 42 Diameter of single wires 0,1 mm Conductor crosssection (wire) 0,34 mm² Material conductor wire Stranded copper wire, bare Conductor type (wire) strand class 6 Nominal voltage AC max. 300 V Current load capacity (standard) to DIN VDE 0298-4 Electrical resistance line constant wire 4,8 A Electrical resistance line constant wire 57 Ω/km @ 20 °C AC withstand voltage (wire - wire) 2,5 kV @ 60 s		4 wires twisted
Cable weighth 36,3 g/m Material jacket PUR Shore hardness jacket 90 ± 5 Shore A Freedom from ingredients (jacket) lead-free, cadmium-free, CFC-free, halogen-free, silicone-free Outer-claimeter (jacket) 4,5 mm Tolerance outer diameter (sheath) ± 5 % Material wire insulation PP Amount wires 4 Outer diameter insulation 1,25 mm Outer diameter tolerance core insulation ± 5 % Shore hardness wire insulation 70 ± 5 Shore D Ingredient freeness wire insulation lead-free, cadmium-free, CFC-free, halogen-free, silicone-free Amount strands (wire) 42 Diameter of single wires 0,1 mm Conductor crosssection (wire) 0,34 mm² Material conductor wire Stranded copper wire, bare Conductor type (wire) strand class 6 Nominal voltage AC max. 300 V Current load capacity (standard) to DIN VDE 0298-4 Current load capacity min. wire 4,8 A Electrical resistance line constant wire 57 Ω/km @ 20 °C AC withstand voltage (wire - wire) 2,5 kV @ 60 s		
Material jacket PUR Shore hardness jacket 90 ± 5 Shore A Freedom from ingredients (jacket) lead-free, cadmium-free, CFC-free, halogen-free, silicone-free Outer-diameter (jacket) 4,5 mm Tolerance outer diameter (sheath) ± 5 % Material wire insulation PP Amount wires 4 Outer diameter insulation 1,25 mm Outer diameter tolerance core insulation ± 5 % Shore hardness wire insulation 70 ± 5 Shore D Ingredient freeness wire insulation 10 ± 5 Shore D Ingredient freeness wire insulation lead-free, cadmium-free, CFC-free, halogen-free, silicone-free Amount strands (wire) 42 Diameter of single wires 0,1 mm Conductor crosssection (wire) 0,34 mm² Material conductor wire Stranded copper wire, bare Conductor type (wire) strand class 6 Nominal voltage AC max. 300 V Current load capacity (standard) to DIN VDE 0298-4 Current load capacity min. wire 4,8 A Electrical resistance line constant wire 57 Ω/km @ 20 °C AC withstand voltage (wire - wire) 2,5 kV @ 60 s		· · · ·
Shore hardness jacket 90 ± 5 Shore A Freedom from ingredients (jacket) lead-free, cadmium-free, CFC-free, halogen-free, silicone-free Outer-diameter (jacket) 4,5 mm Tolerance outer diameter (sheath) ± 5 % Material wire insulation PP Amount wires 4 Outer diameter insulation 1,25 mm Outer diameter tolerance core insulation ± 5 % Shore hardness wire insulation 70 ± 5 Shore D Ingredient freeness wire insulation lead-free, cadmium-free, CFC-free, halogen-free, silicone-free Amount strands (wire) 42 Diameter of single wires 0,1 mm Conductor crosssection (wire) 0,34 mm² Material conductor wire Stranded copper wire, bare Conductor type (wire) strand class 6 Nominal voltage AC max. 300 V Current load capacity (standard) to DIN VDE 0298-4 Current load capacity min. wire 4,8 A Electrical resistance line constant wire 57 Ω/km @ 20 °C AC withstand voltage (wire - wire) 2,5 kV @ 60 s		
Freedom from ingredients (jacket) Outer-diameter (jacket) 4,5 mm Tolerance outer diameter (sheath) ± 5 % Material wire insulation PP Amount wires 4 Outer diameter insulation 1,25 mm Outer diameter tolerance core insulation 5 % Shore hardness wire insulation To ± 5 Shore D Ingredient freeness wire insulation Ingredient freeness wire insulation Free, cadmium-free, CFC-free, halogen-free, silicone-free Amount strands (wire) 42 Diameter of single wires O,1 mm Conductor crosssection (wire) O,34 mm² Material conductor wire Stranded copper wire, bare Conductor type (wire) Strand class 6 Nominal voltage AC max. 300 V Current load capacity (standard) to DIN VDE 0298-4 Electrical resistance line constant wire 57 Ω/km @ 20 °C AC withstand voltage (wire - wire) 2,5 kV @ 60 s	·	
Outer-diameter (jacket) 4,5 mm Tolerance outer diameter (sheath) ± 5 % Material wire insulation PP Amount wires 4 Outer diameter insulation 1,25 mm Outer diameter tolerance core insulation ± 5 % Shore hardness wire insulation 70 ± 5 Shore D Ingredient freeness wire insulation lead-free, cadmium-free, CFC-free, halogen-free, silicone-free Amount strands (wire) 42 Diameter of single wires 0,1 mm Conductor crosssection (wire) 0,34 mm² Material conductor wire Stranded copper wire, bare Conductor type (wire) strand class 6 Nominal voltage AC max. 300 V Current load capacity (standard) to DIN VDE 0298-4 Current load capacity min. wire 4,8 A Electrical resistance line constant wire 57 Ω/km @ 20 °C AC withstand voltage (wire - wire) 2,5 kV @ 60 s		lead-free, cadmium-free, CFC-free, halogen-free, silicone-free
Tolerance outer diameter (sheath) ± 5 % Material wire insulation PP Amount wires 4 Outer diameter insulation 1,25 mm Outer diameter tolerance core insulation ± 5 % Shore hardness wire insulation 70 ± 5 Shore D Ingredient freeness wire insulation lead-free, cadmium-free, CFC-free, halogen-free, silicone-free Amount strands (wire) 42 Diameter of single wires 0,1 mm Conductor crosssection (wire) 0,34 mm² Material conductor wire Stranded copper wire, bare Conductor type (wire) strand class 6 Nominal voltage AC max. 300 V Current load capacity (standard) to DIN VDE 0298-4 Current load capacity min. wire 4,8 A Electrical resistance line constant wire 57 Ω/km @ 20 °C AC withstand voltage (wire - wire) 2,5 kV @ 60 s		· · · · · · · · · · · · · · · · · · ·
Material wire insulation PP Amount wires 4 Outer diameter insulation 1,25 mm Outer diameter tolerance core insulation ± 5 % Shore hardness wire insulation 70 ± 5 Shore D Ingredient freeness wire insulation lead-free, cadmium-free, CFC-free, halogen-free, silicone-free Amount strands (wire) 42 Diameter of single wires 0,1 mm Conductor crosssection (wire) 0,34 mm² Material conductor wire Stranded copper wire, bare Conductor type (wire) strand class 6 Nominal voltage AC max. 300 V Current load capacity (standard) to DIN VDE 0298-4 Current load capacity min. wire 4,8 A Electrical resistance line constant wire 57 Ω/km @ 20 °C AC withstand voltage (wire - wire) 2,5 kV @ 60 s		
Amount wires 4 Outer diameter insulation 1,25 mm Outer diameter tolerance core insulation 50 the strandess wire insulation 10 the strands (wire) 10 the stranded copper wire, bare 10 the strand class 6 10 the strand clas	, ,	
Outer diameter insulation 1,25 mm Outer diameter tolerance core insulation ± 5 % Shore hardness wire insulation 70 ± 5 Shore D Ingredient freeness wire insulation lead-free, cadmium-free, CFC-free, halogen-free, silicone-free Amount strands (wire) 42 Diameter of single wires 0,1 mm Conductor crosssection (wire) 0,34 mm² Material conductor wire Stranded copper wire, bare Conductor type (wire) strand class 6 Nominal voltage AC max. 300 V Current load capacity (standard) to DIN VDE 0298-4 Current load capacity min. wire 4,8 A Electrical resistance line constant wire 57 Ω/km @ 20 °C AC withstand voltage (wire - wire) 2,5 kV @ 60 s		
Outer diameter tolerance core insulation ± 5 % Shore hardness wire insulation 70 ± 5 Shore D Ingredient freeness wire insulation lead-free, cadmium-free, CFC-free, halogen-free, silicone-free Amount strands (wire) 42 Diameter of single wires 0,1 mm Conductor crosssection (wire) 0,34 mm² Material conductor wire Stranded copper wire, bare Conductor type (wire) strand class 6 Nominal voltage AC max. 300 V Current load capacity (standard) to DIN VDE 0298-4 Current load capacity min. wire 4,8 A Electrical resistance line constant wire 57 Ω/km @ 20 °C AC withstand voltage (wire - wire) 2,5 kV @ 60 s		•
Shore hardness wire insulation 70 ± 5 Shore D Ingredient freeness wire insulation lead-free, cadmium-free, CFC-free, halogen-free, silicone-free Amount strands (wire) 42 Diameter of single wires 0,1 mm Conductor crosssection (wire) 0,34 mm² Material conductor wire Stranded copper wire, bare Conductor type (wire) strand class 6 Nominal voltage AC max. 300 V Current load capacity (standard) to DIN VDE 0298-4 Current load capacity min. wire 4,8 A Electrical resistance line constant wire 57 Ω/km @ 20 °C AC withstand voltage (wire - wire) 2,5 kV @ 60 s		
Amount strands (wire) 42 Diameter of single wires 0,1 mm Conductor crosssection (wire) 0,34 mm² Material conductor wire Stranded copper wire, bare Conductor type (wire) strand class 6 Nominal voltage AC max. 300 V Current load capacity (standard) to DIN VDE 0298-4 Current load capacity min. wire 4,8 A Electrical resistance line constant wire 57 Ω/km @ 20 °C AC withstand voltage (wire - wire) 2,5 kV @ 60 s		
Amount strands (wire) 42 Diameter of single wires 0,1 mm Conductor crosssection (wire) 0,34 mm² Material conductor wire Stranded copper wire, bare Conductor type (wire) strand class 6 Nominal voltage AC max. 300 V Current load capacity (standard) to DIN VDE 0298-4 Current load capacity min. wire 4,8 A Electrical resistance line constant wire 57 Ω/km @ 20 °C AC withstand voltage (wire - wire) 2,5 kV @ 60 s		
Diameter of single wires 0,1 mm Conductor crosssection (wire) 0,34 mm² Material conductor wire Stranded copper wire, bare Conductor type (wire) strand class 6 Nominal voltage AC max. 300 V Current load capacity (standard) to DIN VDE 0298-4 Current load capacity min. wire 4,8 A Electrical resistance line constant wire 57 Ω/km @ 20 °C AC withstand voltage (wire - wire) 2,5 kV @ 60 s		· · · · · · · · · · · · · · · · · · ·
Conductor crosssection (wire) 0,34 mm² Material conductor wire Stranded copper wire, bare Conductor type (wire) strand class 6 Nominal voltage AC max. 300 V Current load capacity (standard) to DIN VDE 0298-4 Current load capacity min. wire 4,8 A Electrical resistance line constant wire 57 Ω/km @ 20 °C AC withstand voltage (wire - wire) 2,5 kV @ 60 s	. , ,	0,1 mm
Material conductor wire Stranded copper wire, bare Conductor type (wire) strand class 6 Nominal voltage AC max. 300 V Current load capacity (standard) to DIN VDE 0298-4 Current load capacity min. wire 4,8 A Electrical resistance line constant wire 57 Ω/km @ 20 °C AC withstand voltage (wire - wire) 2,5 kV @ 60 s	· · · · · · · · · · · · · · · · · · ·	0.34 mm ²
Conductor type (wire) strand class 6 Nominal voltage AC max. 300 V Current load capacity (standard) to DIN VDE 0298-4 Current load capacity min. wire 4,8 A Electrical resistance line constant wire 57 Ω/km @ 20 °C AC withstand voltage (wire - wire) 2,5 kV @ 60 s	· ,	
Nominal voltage AC max. 300 V Current load capacity (standard) to DIN VDE 0298-4 Current load capacity min. wire 4,8 A Electrical resistance line constant wire 57 Ω/km @ 20 °C AC withstand voltage (wire - wire) 2,5 kV @ 60 s		
Current load capacity (standard) to DIN VDE 0298-4 Current load capacity min. wire 4,8 A Electrical resistance line constant wire 57 Ω/km @ 20 °C AC withstand voltage (wire - wire) 2,5 kV @ 60 s		
Current load capacity min. wire 4,8 A Electrical resistance line constant wire 57 Ω /km @ 20 °C AC withstand voltage (wire - wire) 2,5 kV @ 60 s		
Electrical resistance line constant wire 57 Ω /km @ 20 °C AC withstand voltage (wire - wire) 2,5 kV @ 60 s		4.8 A
AC withstand voltage (wire - wire) 2,5 kV @ 60 s	<u> </u>	· · · · · · · · · · · · · · · · · · ·
Power frequency withstand voltage (wire -	Power frequency withstand voltage (wire -	
jacket) 2,5 kV @ 60 s		2,5 KV @ 60 S
Min. operating temperature (static) -40 °C	Min. operating temperature (static)	-40 °C
Max. operating temperature (fixed) 80 °C / 90 °C @ 10000 h Operation	Max. operating temperature (fixed)	80 °C / 90 °C @ 10000 h Operation
Operating temperature min. (dynamic) -25 °C	Operating temperature min. (dynamic)	-25 °C
Operating temperature max. (dynamic) 80 °C / 90 °C @ 10000 h Operation	Operating temperature max. (dynamic)	80 °C / 90 °C @ 10000 h Operation
Flame resistance IEC 60332-2-2 UL 1581 § 1090 UL 1581 § 1100 FT2	Flame resistance	IEC 60332-2-2 UL 1581 § 1090 UL 1581 § 1100 FT2
chemical resistance Good, application-related testing	chemical resistance	Good, application-related testing
Gasoline resistance Good, application-related testing	Gasoline resistance	Good, application-related testing
Oil resistance Good, application-related testing DIN EN 60811-404	Oil resistance	Good, application-related testing DIN EN 60811-404
Bending radius (fixed) 5 x Outer diameter	Bending radius (fixed)	
Bending radius (dynamic) 10 x Outer diameter	Bending radius (dynamic)	10 x Outer diameter
No. of bending cycles (C-track) 10 Mio. @ 25 °C	No. of bending cycles (C-track)	-
Traversing distance (C-track) 10 m @ 25 °C horizontal	Traversing distance (C-track)	10 m @ 25 °C horizontal
Travel speed (C-track) 3 m/s @ 25 °C	Travel speed (C-track)	3 m/s @ 25 °C
No. of torsion cycles 2 Mio.	No. of torsion cycles	2 Mio.
Torsion stress ± 180 °/m	Torsion stress	± 180 °/m
Torsion speed 35 cycles/min	Torsion speed	35 cycles/min