

M12 female 0° A-cod. with cable

PVC 5x0.34 ye UL/CSA 40m

Female straight M12, 5-pole A-coded


Art-No. 7005 - M12 Lite - (plastic hexagonal screw) on request


Plastic housings with good resistance against chemicals and oils.

The resistance to aggressive media should be individually tested for your application. Further details on request. Further cable lengths on request.

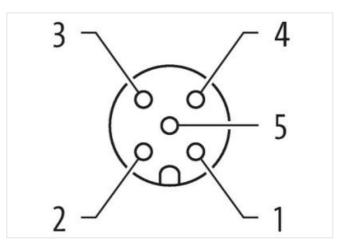
Link to Product

Illustration









Product may differ from Image













Cable length

40 m

Side 1

Tightening torque

0,6 Nm

The information in this Product-PDF has been compiled with the utmost care.

Liability for the correctness completeness and topicality of the information is restricted to gross negligence. Version: 2024-05-20



stay connected

Mounting method	inserted, screwed
Coating contact	gold plated
Family construction form	M12
Thread	M12 x 1
suitable for corrugated tube (internal Ø)	10 mm
Coding	A
Material contact	Copper alloy
Material	PUR
No. of poles	5
Width across flats	SW13
Degree of protection (EN IEC 60529)	IP65, IP66K, IP67
Side 2	
Stripping length (jacket)	20 mm
Coating contact	gold plated
Commercial data	g p
ECLASS-6.0	27279218
ECLASS-7.0	27279218
ECLASS-8.0	27279218
ECLASS-9.0	27060311
ECLASS-10.1	27060311
ECLASS-11.1	27060311
ECLASS-12.0	27060311
ETIM-5.0	EC001855
customs tariff number	85444290
GTIN	4048879489232
Packaging unit	1
Electrical data Supply	
Operating voltage AC max.	125 V
Operating voltage DC max.	125 V
Operating voltage AC (UL-listed)	30 V
Operating voltage DC (UL-listed)	30 V
Current operating per contact max.	4 A
Diagnostics	
Status indication LED	no
Installation Connection	
Stripping length (jacket)	20 mm
Mounting set	M12 x 1
Device protection Electrical	
Additional condition protection degree	inserted, screwed
Pollution Degree	3
Rated surge voltage	1,5 kV
Material group (IEC 60664-1)	T. C.
Mechanical data Material data	
Coating locking	Nickeled
Coating of fitting	nickel plated
Material gasket	FKM
Locking material	Zinc die-casting
Material screw connection	Zinc die-casting
Mechanical data Mounting data	
Mounting method	inserted, screwed, Shaking protection
Environmental characteristics Climatic	

The information in this Product-PDF has been compiled with the utmost care. Liability for the correctness completeness and topicality of the information is restricted to gross negligence. Version: 2024-05-20



stay connected

-25 °C
85 °C
depending on cable quality
Protect the connectors by suitable measures from mechanical loads, e.g. by the usage of cable ties.
Attention: Observe the permissible bending radii when laying cables, as the IP protection class can be endangered by excessive bending forces.
DIN EN 61076-2-101 (M12)
= · · · = · · · · · · · · · · · · · · ·
015
1
•
yellow cURus
1
5 wires around Core filler twisted
yes
brown, black, blue, white, green-yellow
48,4 g/m
PVC
85 ± 5 Shore A
lead-free, cadmium-free, CFC-free, silicone-free
5.2 mm
±5%
PVC
5
1,25 mm
±5%
45 ± 5 Shore D
good machinability
lead-free, cadmium-free, CFC-free, silicone-free
19
0,15 mm
0,34 mm ²
Stranded copper wire, bare
Strand class 5
300 V
to DIN VDE 0298-4
4,5 A
57 Ω/km @ 20 °C
2 kV @ 60 s
2 kV @ 60 s
-30 °C
80 °C
-5 °C
80 °C
UL 1581 § 1100 FT2 UL 1581 § 1090 IEC 60332-2-2
Good, application-related testing
Good, application-related testing
dood, application rotated testing
DIN EN 60811-404 Good, application-related testing