

M12 female 0° A-cod. with cable

PUR 5x0.34 ye UL/CSA 4m

⚠ NOTICE ⚠ PRODUCT IS DISCONTINUED. PLEASE HAVE A LOOK AT THE ALTERNATIVE PRODUCTS.

Female straight M12, 5-pole

A-coded

Art-No. 7005 - M12 Lite - (plastic hexagonal screw) on request


Plastic housings with good resistance against chemicals and oils.

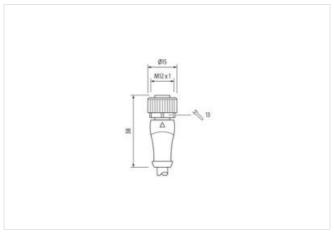
The resistance to aggressive media should be individually tested for your application. Further details on request. Further cable lengths on request.

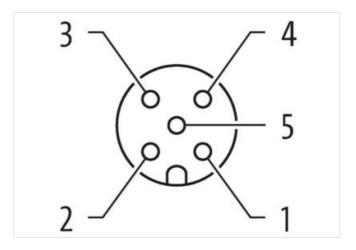
Link to Product

Illustration









Product may differ from Image















stay connected

Cable length	4 m
Side 1	
Tightening torque	0,6 Nm
Mounting method	inserted, screwed
Coating contact	gold plated
Family construction form	M12
Thread	M12 x 1
suitable for corrugated tube (internal Ø)	10 mm
Coding	A
Material contact	Copper alloy
Material	PUR
No. of poles	5
Width across flats	SW13
Degree of protection (EN IEC 60529)	IP65, IP66K, IP67
Side 2	
Stripping length (jacket)	20 mm
Coating contact	gold plated
	goid plated
Commercial data	
ECLASS-6.0	27279218
ECLASS-6.1	27279218
ECLASS-7.0	27279218
ECLASS-8.0	27279218
ECLASS-9.0	27060311
ECLASS-10.1	27060311
ECLASS-11.1	27060311
ECLASS-12.0	27060311
ETIM-5.0	EC001855
customs tariff number	85444290
GTIN	4048879432726
Packaging unit	1
Electrical data Supply	
Operating voltage AC max.	125 V
Operating voltage DC max.	125 V
Operating voltage AC (UL-listed)	30 V
Operating voltage DC (UL-listed)	30 V
Current operating per contact max.	4 A
Diagnostics	
Status indication LED	no
Installation Connection	
Stripping length (jacket)	20 mm
Mounting set	M12 x 1
Device protection Electrical	
Additional condition protection degree	inserted, screwed
Pollution Degree	3
Rated surge voltage	1,5 kV
Material group (IEC 60664-1)	
Mechanical data Material data	
Coating locking	Nickeled
Coating of fitting	nickel plated
Material gasket	FKM
Locking material	Zinc die-casting

The information in this Product-PDF has been compiled with the utmost care. Liability for the correctness completeness and topicality of the information is restricted to gross negligence. Version: 2024-05-17



stay connected

Mounting method protection inserted, screwed, Shaking screwed, Shaking protection inserted, screwed, Shaking	
Environmental characteristics Climatic Operating temperature min.	
Environmental characteristics Climatic Operating temperature min. 25 °C Operating temperature max. 85 °C Additional condition temperature range depending on cable quality Important installation notes Note on strain relief Note on bonding radius Attention: Observe the permissible bending radii when laying cables, as the IP protection endangered by excessive bending forces. Conformity Product standard Installation Cable Cable identification 834 Jacket Color Dive URUs Amount stranding 1 Stranding (type 2) 2 Stranded joints twisted Cable shelding (type 2) 2 Stranding (type 2) 2 Stranding (type 2) 2 Stranding (type 2) 2 Stranding (type 2) 55 % Banding Foil Drain wire (cross-section) 2 2 AWG Water algabeth Material jacket PUR Shore hardness glacket 9 0 £ 5 Shore A Mount-diameter (jacket) Colorer diameter (jacket) Duter diameter insulation 8 £ 5 Shore D Ingredient freeness wrice insulation 8 £ 5 Shore D Ingredient freeness wrice insulation PE Amount derandes wrice insulation 9 £ 2 AWG Water diameter (jacket) Duter di	
Operating temperature min. 25 °C Operating temperature max. 85 °C Additional condition temperature range depending on cable quality Important installation notes Note on strain relief Protect the connectors by suitable measures from mechanical loads, e.g. by the usage of or attention: Observe the permissible bending radii when laying cables, as the IP protection ondangered by excessive bending forces. Conformity Product standard Installation (Cable) Cable identification 3834 Jacket Color blue URB Amount stranding 1 1 Stranding (type 2) 1 Stranding (type 2) 1 Stranding (type 2) 1 Stranding (type 2) 2 Stranding (type 2) 5 Stranding (type 2) 5 Cable shielding (type) copper braid, tinned Cable shielding (type) copper braid, tinned Cable shielding (type) copper braid, tinned Cable wild from wire (cross-section) 22 AWG Write arrangement (white, blue), (black, red) Cable wight 80,312 gim Material (saket) 1 Material jacket PUR Shore hardness jacket 9.2 Shore A Freedom from Ingredients (jacket) 9.2 Shore A Freedom from Ingredients (jacket) 9.2 Shore A Tolerance outer diameter (sheath) 2.5 % Material wire insulation PE Amount strands (wire) 19 Durial micro (cross-section) 2.2 AWG Material wire insulation 1 Culler diameter (sheath) 1.5 % Material or (sheath) 1.5 % Material or (cross-section) 2.4 AWG Conduct cross-section) 2.4 AWG Conduct cross-section) 2.4 AWG Conductor cross-section) 2.4 AWG Conductor cross-section) 2.4 AWG Conductor cross-section) 2.2 AWG Material or (cross-section) 2.2 AWG Material or (cross-section) 2.2 AWG Material or (cross-section) 2.2 AWG Conductor cross-section) 2.2 AWG Conductor cross-section) 2.2 AWG Conductor cross-section) 2.2 AWG Conductor cross-section (wire) 24 AWG	
Operating temperature max. 85 °C Additional condition temperature range depending on cable quality Important installation notes Note on strain relief Protect the connectors by suitable measures from mechanical loads, e.g., by the usage of c Attention: Observe the permissible bending radii when laying cables, as the IP protection endangered by excessive bending forces. Conformity Product standard DIN EN 61076-2-101 (M12) Installation Cable Cable identification 834 Audaked Color blue Type of Certificate cURus Amount stranding 1 Stranding 2 wires twisted Amount stranding (type 2) 1 Stranding (type 2) 2 Stranded joints twisted Cable shielding (type) Cable shielding (toverage) 65 % Banding Foll Drain wire (cross-section) 22 AWG wire arrangement (white, blue), (black, red) Cable weight Shore hardness jacket 9 UR Shore hardness jacket 90.5 % Material jacket PUR Shore hardness jacket 9.5 % Material wire insulation PE Amount wires 2 Couter-diameter (slacker) 6.9 mm Tolerance outer diameter (sheath) ± 5 % Material wire insulation PE Amount wires 2 Couter diameter insulation PE Amount wires 2 Couter diameter folerance core insulation 194 AWG Combineter of single wires 24 AWG Conductor cross-section) 24 AWG Conductor cross-section (wire) 24 AWG Conductor cross-section) 22 AWG Conductor diameter (sheath) 45 Shore D Ingredient freeness wire insulation (Pata) 4 AWG Conductor cross-section (wire) 24 AWG Conductor cross-section (wire) 24 AWG Conductor cross-section (wire) 24 AWG Conductor diameter wire insulation (Data) 1,5 mm Tolerance outer diameter wire insulation (Data) 1,5 mm Tolerance outer diameter wire insulation (Data) 1,5 mm Tolerance outer diameter wire insulation (Data) 1,5 mm	
Additional condition temperature range depending on cable quality Important installation notes Note on strain relief Protect the connectors by suitable measures from mechanical loads, e.g., by the usage of conformity Froduct standard Din Strain (Coserve the permissible bending radii when laying cables, as the IP protection endangered by excessive bending forces. Conformity Froduct standard Din Strain (Coserve the permissible bending radii when laying cables, as the IP protection endangered by excessive bending forces. Conformity Froduct standard Din Strain (Coserve the permissible bending radii when laying cables, as the IP protection endangered by excessive bending forces. Conformity Froduct standard Din Strain (Coserve the permissible bending radii when laying cables, as the IP protection endangered by excessive bending forces. Conformity Froduct standard (Din Strain (Coserve the permissible bending radii when laying cables, as the IP protection endangered by excessive bending forces. Conformity Froduct standard (Din Strain (Mile) Din Strain (Coserve the permissible bending radii when laying cables, as the IP protection endangered by excessive bending forces. Conformity Type of Certificate College (Governance) Froduct action (Governance) Froduct action (Governance) Froduct action (Governance) Froduct action (Governance) Froduct diameter (Jacket) Frodu	
Important installation notes Note on strain relief Protect the connectors by suitable measures from mechanical loads, e.g. by the usage of or Attentions. Observe the permissible bending radii when laying cables, as the IP protection endangered by excessive bending forces. Conformity Product standard DIN EN 61076-2-101 (M12) Installation Cable Cable identification 834 Jacket Color blue Coperation of Certificate cultures Type of Certificate cultures Amount stranding 1 1 Stranding 2 wires twisted Amount stranding (type 2) 1 Stranding (type 2) 2 Stranded joints wisted Cable shielding (type) copper braid, tinned Cable shielding (coverage) 65 % Banding Foil Drain wire (cross-section) 22 AWG wire arrangement (white, blue), (black, red) Cable weight 63.12 pim Material jacket PUR Shore hardness jacket Piesedom from ingredients (jacket) 6.9 mm Tolerance outer diameter (sacket) 6.9 mm Tolerance outer diameter (sheath) 15 % Material wire insulation PE Amount strands (wire) 19 Diameter of sing wire insulation (each of 2.5 Shore D Ingredient freeness wire insulation (each of 2.5 Shore D Ingredient freeness wire insulation (each of 2.5 Shore D Ingredient freeness wire insulation (each of 2.5 Shore D Ingredient freeness wire insulation (each of 2.5 Shore D Ingredient freeness wire insulation (each of 2.5 Shore D Ingredient freeness wire insulation (each of 2.5 Shore D Ingredient freeness wire insulation (each of 2.5 Shore D Ingredient freeness wire insulation (each of 2.5 Shore D Ingredient freeness wire insulation (each of 2.5 Shore D Ingredient freeness wire insulation (each of 2.5 Shore D Ingredient freeness wire insulation (each of 2.5 Shore D Ingredient freeness wire insulation (each of 2.5 Shore D Ingredient freeness wire insulation (each of 2.5 Shore D Ingredient freeness wire insulation (each of 2.5 Shore D Ingredient freeness wire insulation (each of 2.5 Shore D Ingredient freeness wire insulation (each of 2.5 Shore D Ingredient freeness wire insulation (each of 2.5 Shore D	_
Note on strain relief Protect the connectors by suitable measures from mechanical loads, e.g. by the usage of or Attention: Observe the permissible bending radii when laying cables, as the IP protection endangered by excessive bending forces. **Conformity** Product standard DIN EN 61076-2-101 (M12) Installation Cable Cable identification 834	
Attention: Observe the permissible bending radii when laying cables, as the IP protection endangered by excessive bending forces. Conformity Product standard DIN EN 61076-2-101 (M12) Installation Cable Cable identification 834 Jacket Color blue Type of Certificate cURus Amount stranding 1 Stranding 2 wires twisted Amount stranding (type 2) 1 Stranding (type 2) 2 Stranded joints twisted Cable shielding (type) 2 2 Stranded joints twisted Cable shielding (type) 2 2 Stranded joints twisted Cable shielding (type) 2 2 Stranded joints twisted Cable shielding (coverage) 65 % Banding Foil Drain wire (cross-section) 22 AWG wire arrangement (white, blue), (black, red) Cable weight 63,12 g/m Material jacket PUR Shore hardness jacket 90 ± 5 Shore A Freedom from ingredients (facket) lead-free, cadmium-free, CFC-free, halogen-free, silicone-free Outer-diameter (jacket) 6,9 mm Tollerance outer diameter (sheath) ± 5 % Material wire insulation PE Amount wires 2 Outer diameter tolerance core insulation 4± 5 Shore D Ingredient freeness wire insulation 44 ± 5 Shore D Ingredient freeness wire insulation 44 ± 5 Shore D Ingredient freeness wire insulation 44 ± 5 Shore D Drain wire (cross-section) 22 AWG Material control of the ship wires 24 AWG Conductor crosssection (wire) 24 AWG Drain wire (cross-section) 22 AWG Material function wire Data Material function wire insulation (Data) PE Material court diameter wire insulation (Data) PE Material function wire insulation (Data) PE Material function wire insulation (Data) PE Material wire insulation (Data) PE Material wire insulation (Data) PE Material function wire insulation (Data) PE Material wire insulation (Data) PE Material wire insulation (Data) PE Material function wire insulation (Data) PE Material function wire insulation (Data)	
endangered by excessive bending forces. Conformity Product standard Installation Cable Cable identification 834 Jacket Cotor blue CPye of Certificate Amount stranding 1 Stranding (type 2) Cable shielding (type 2) Cable shielding (type) Cable shielding (toverage) 65 % Banding Foil Drain wire (cross-section) 22 AWG Material Jacket 90 ± 5 Shore A Freedom from ingredients (jacket) Material wire insulation PE Amount stranding (type 2) 65 % Freedom from ingredients (jacket) Duter-diameter (jacket) Duter-diameter (bearth) \$5 % Material wire insulation PE Amount wires 2 Coulter diameter tolerance core insulation Outer diameter tolerance core insulation Both and the section of the section	
Product standard DIN EN 61076-2-101 (M12) Installation Cable Cable identification 834 Jacket Color blue Type of Certificate cURus Amount stranding 1 Stranding 2 wires twisted Amount stranding (type 2) 1 Stranding (type 2) 2 stranded joints twisted Cable shielding (toverage) 65 % Banding Foil Drain wire (cross-section) 22 AWG wire arrangement (white, blue), (black, red) Cable weigth 63,12 g/m Material jacket PUR Shore hardness jacket 9U ± 5 Shore A Freedom from ingredients (jacket) 6,9 mm Tolerance outer diameter (sheath) ± 5 % Material wire insulation PE Amount wires 2 Outer diameter tolerance core insulation ± 5 % Shore hardness wire insulation 2,1 mm Outer diameter tolerance core insulation 2.5 % Brough diameter swire insulation 6.4 ± 5 Shore D Ingredien	tection class can be
Installation (Cable) Cable identification 834 Jacket Color blue Type of Certificate CURus Amount stranding 1 Stranding 2 wires twisted Amount stranding (type 2) 1 Stranding (type 2) 2 Stranded joints twisted Cable shielding (type) copper braid, tinned Cable shielding (coverage) 65 % Banding Foil Drain wire (cross-section) 22 AWG wire arrangement (white, blue), (black, red) Cable weigth 63,12 g/m Material jacket PUR Shore hardness jacket PUR Shore hardness jacket 90 ± 5 Shore A Freedom from ingredients (jacket) lead-free, cadmium-free, CFC-free, halogen-free, silicone-free Outer-diameter (jacket) 6,9 mm Tolerance outer diameter (sheath) ± 5 % Material wire insulation PE Outer diameter risulation 2,1 mm Outer diameter rolerance core insulation 64 ± 5 Shore D Ingredient freeness wire insulation <td< td=""><td></td></td<>	
Cable identification 834 Jacket Color blue Type of Certificate cURus Amount stranding 1 Stranding 2 wires twisted Amount stranding (type 2) 1 Stranding (type 2) 2 Stranded joints twisted Cable shielding (type) copper braid, tinned Cable shielding (coverage) 65 % Banding Foil Drain wire (cross-section) 22 AWG wire arrangement (white, blue), (black, red) Cable weigth 63,12 g/m Material jacket PUR Shore hardness jacket 90 ± 5 Shore A Freedom from ingredients (jacket) lead-free, cadmium-free, CFC-free, halogen-free, silicone-free Outer-diameter (jacket) 6,9 mm Tolerance outer diameter (sheath) ± 5 % Material wire insulation PE Amount wires 2 Outer diameter insulation 2,1 mm Outer diameter insulation 64 ± 5 Shore D Ingredient freeness wire insulation lead-free, CFC-free, halogen-free Amount strands	
Cable identification 834 Jacket Color blue Type of Certificate cURus Amount stranding 1 Stranding 2 wires twisted Amount stranding (type 2) 1 Stranding (type 2) 2 Stranded joints twisted Cable shielding (type) copper braid, tinned Cable shielding (coverage) 65 % Bandring Foil Drain wire (cross-section) 22 AWG wire arrangement (white, blue), (black, red) Cable weigth 63,12 g/m Material jacket PUR Shore hardness jacket 90 ± 5 Shore A Freedom from ingredients (jacket) lead-free, cadmium-free, CFC-free, halogen-free, silicone-free Outer-diameter (jacket) 6,9 mm Tolerance outer diameter (sheath) ± 5 % Material wire insulation PE Amount wires 2 Outer diameter insulation 2,1 mm Outer diameter insulation 64 ± 5 Shore D Ingredient freeness wire insulation 1 sed-free, CFC-free, halogen-free Amount stran	
Jacket Color blue	
Type of Certificate cURus Amount stranding 1 Stranding 2 wires twisted Amount stranding (type 2) 1 Stranding (type 2) 2 Stranded joints twisted Cable shielding (type) copper braid, tinned Cable shielding (coverage) 65 % Banding Foil Drain wire (cross-section) 22 AWG wire arrangement (white, blue), (black, red) Cable weigth 63,12 g/m Material jacket PUR Shore hardness jacket PUR Shore hardness jacket 90 ± 5 Shore A Freedom from ingredients (jacket) lead-free, cadmium-free, CFC-free, halogen-free, silicone-free Outer-diameter (jacket) 6,9 mm Tolerance outer diameter (sheath) ± 5 % Material wire insulation PE Amount wires 2 Outer diameter tolerance core insulation ± 5 % Shore hardness wire insulation 64 ± 5 Shore D Ingredient freeness wire insulation lead-free, CFC-free, halogen-free Amount strands (wire) 19	
Amount stranding 1 Stranding 2 wires twisted Amount stranding (type 2) 1 Stranding (type 2) 2 Stranded joints twisted Cable shielding (type) copper braid, tinned Cable shielding (type) 65 % Banding Foil Drain wire (cross-section) 22 AWG wire arrangement (white, blue), (black, red) Cable weigth 63,12 g/m Material jacket PUR Shore hardness jacket 90 ± 5 Shore A Freedom from ingredients (jacket) lead-free, cadmium-free, CFC-free, halogen-free, silicone-free Outer-diameter (jacket) ± 5 % Material wire insulation PE Amount wires 2 Outer diameter tolerance core insulation ± 5 % Shore hardness wire insulation 2,1 mm Outer diameter tolerance core insulation 64 ± 5 Shore D Ingredient freeness wire insulation lead-free, CFC-free, halogen-free Amount wires 2 Outer diameter tolerance core insulation 64 ± 5 Shore D Ingredient freeness wire insulation lead-free, CFC-free, halogen-free Amount strands (wire) 19 Diameter of single wires 24 AWG Conductor crosssection (wire) 24 AWG Conductor crosssection (wire) 24 AWG Drain wire (cross-section) 22 AWG Material wire insulation (Data) PE Electrical function wire bata Material wire insulation (Data) 1,5 mm Tolerance outer diameter wire insulation (data) ± 53 %	
Stranding 2 wires twisted Amount stranding (type 2) 1 Stranding (type 2) 2 Stranded joints twisted Cable shielding (type) copper braid, tinned Cable shielding (coverage) 65 % Banding Foil Drain wire (cross-section) 22 AWG wire arrangement (white, blue), (black, red) Cable weigth 63,12 g/m Material jacket PUR Shore hardness jacket 90 ± 5 Shore A Freedom from ingredients (jacket) lead-free, cadmium-free, CFC-free, halogen-free, silicone-free Outer-diameter (jacket) 6,9 mm Tolerance outer diameter (sheath) ± 5 % Material wire insulation PE Amount wires 2 Outer diameter tolerance core insulation 2,1 mm Outer diameter tolerance core insulation 4± 5 % Shore hardness wire insulation 64 ± 5 Shore D Ingredient freeness wire insulation lead-free, CFC-free, halogen-free Amount strands (wire) 19 Diameter of single wires 24 AWG Conductor crosssection (wire) 24 AWG Drain wire (cross-section) 22 AWG Material wire insulation wire copper stranded wire, tinned Electrical function wire bata insulation (Data) 1,5 mm Tolerance outer diameter wire insulation (Data) ± 53 % Tolerance outer diameter wire insulation (Data) ± 53 %	
Amount stranding (type 2) 1 Stranding (type 2) 2 Stranded joints twisted Cable shielding (type) copper braid, tinned Cable shielding (coverage) 65 % Banding Foil Drain wire (cross-section) 22 AWG wire arrangement (white, blue), (black, red) Cable weigth 63,12 g/m Material jacket PUR Shore hardness jacket 90 ± 5 Shore A Freedom from ingredients (jacket) 6,9 mm Outer-diameter (jacket) 6,9 mm Tolerance outer diameter (sheath) ± 5 % Material wire insulation PE Amount wires 2 Outer diameter insulation 2,1 mm Outer diameter tolerance core insulation ± 5 % Shore hardness wire insulation 64 ± 5 Shore D Ingredient freeness wire insulation 19 Ingredient freeness wire insulation 24 AWG Conductor cross-section (wire) 24 AWG Drain wire (cross-section) 22 AWG Material conductor wire copper stranded wire, tinned	
Stranding (type 2) 2 Stranded joints twisted Cable shielding (type) copper braid, tinned Cable shielding (coverage) 65 % Banding Foil Drain wire (cross-section) 22 AWG wire arrangement (white, blue), (black, red) Cable weigth 63,12 g/m Material jacket PUR Shore hardness jacket 90 ± 5 Shore A Freedom from ingredients (jacket) lead-free, cadmium-free, CFC-free, halogen-free, silicone-free Outer-diameter (jacket) 6,9 mm Tolerance outer diameter (sheath) ± 5 % Material wire insulation PE Amount wires 2 Outer diameter tolerance core insulation ± 5 % Shore hardness wire insulation 1 Lead-free, CFC-free, halogen-free Amount strands (wire) 19 Diameter of single wires 24 AWG Conductor crosssection (wire) 22 AWG Material wire (cross-section) 22 AWG Material conductor wire copper stranded wire, tinned Electrical function wire copper stranded wire, tinned Electrical function wire copper stranded wire, tinned Electrical function (Data) 1,5 mm Tolerance outer diameter wire insulation (Data) 1,5 mm Tolerance outer diameter wire insulation (Data) ± 53 %	
Cable shielding (type) copper braid, tinned Cable shielding (coverage) 65 % Banding Foil Drain wire (cross-section) 22 AWG wire arrangement (white, blue), (black, red) Cable weigth 63,12 g/m Material jacket PUR Shore hardness jacket 90 ± 5 Shore A Freedom from ingredients (jacket) lead-free, cadmium-free, CFC-free, halogen-free, silicone-free Outer-diameter (jacket) 6,9 mm Tolerance outer diameter (sheath) ± 5 % Material wire insulation PE Amount wires 2 Outer diameter tolerance core insulation ± 5 % Shore hardness wire insulation 64 ± 5 Shore D Ingredient freeness wire insulation lead-free, CFC-free, halogen-free Amount strands (wire) 19 Diameter of single wires 24 AWG Conductor cross-section (wire) 24 AWG Drain wire (cross-section) 22 AWG Material conductor wire copper stranded wire, tinned Electrical function wire Data Material wire insulatio	
Cable shielding (coverage) 65 % Banding Foil Drain wire (cross-section) 22 AWG wire arrangement (white, blue), (black, red) Cable weight 63,12 g/m Material jacket PUR Shore hardness jacket 90 ± 5 Shore A Freedom from ingredients (jacket) lead-free, cadmium-free, CFC-free, halogen-free, silicone-free Outer-diameter (jacket) 6,9 mm Tolerance outer diameter (sheath) ± 5 % Material wire insulation PE Amount wires 2 Outer diameter tolerance core insulation 64 ± 5 Shore D Ingredient freeness wire insulation lead-free, CFC-free, halogen-free Amount strands (wire) 19 Diameter of single wires 24 AWG Conductor crosssection (wire) 24 AWG Drain wire (cross-section) 22 AWG Material conductor wire copper stranded wire, tinned Electrical function wire bata Material function wire insulation (Data) PE Outer diameter wire insulation (Data) 1,5 mm Tolerance outer diameter wire insulation (data) ± 53 %	
Banding Foil Drain wire (cross-section) 22 AWG wire arrangement (white, blue), (black, red) Cable weigth 63.12 g/m Material jacket PUR Shore hardness jacket 90 ± 5 Shore A Freedom from ingredients (jacket) lead-free, cadmium-free, CFC-free, halogen-free, silicone-free Outer-diameter (jacket) 6,9 mm Tolerance outer diameter (sheath) ± 5 % Material wire insulation PE Amount wires 2 Outer diameter insulation 2,1 mm Outer diameter tolerance core insulation ± 5 % Shore hardness wire insulation 64 ± 5 Shore D Ingredient freeness wire insulation lead-free, CFC-free, halogen-free Amount strands (wire) 19 Diameter of single wires 24 AWG Conductor crosssection (wire) 24 AWG Drain wire (cross-section) 22 AWG Material conductor wire copper stranded wire, tinned Electrical function wire Data Material wire insulation (Data) PE Outer diameter wire insulation (
Drain wire (cross-section) 22 AWG wire arrangement (white, blue), (black, red) Cable weigth 63,12 g/m Material jacket PUR Shore hardness jacket 90 ± 5 Shore A Freedom from ingredients (jacket) lead-free, cadmium-free, CFC-free, halogen-free, silicone-free Outer-diameter (jacket) 6,9 mm Tolerance outer diameter (sheath) ± 5 % Material wire insulation PE Amount wires 2 Outer diameter insulation 2,1 mm Outer diameter tolerance core insulation 2,1 mm Outer diameter insulation 64 ± 5 Shore D Ingredient freeness wire insulation lead-free, CFC-free, halogen-free Amount strands (wire) 19 Diameter of single wires 24 AWG Conductor crosssection (wire) 24 AWG Drain wire (cross-section) 22 AWG Material conductor wire copper stranded wire, tinned Electrical function wire Data Material wire insulation (Data) PE Outer diameter wire insulation (Data) 1,5 mm Tolerance outer diameter wire insulation (data) ± 53 %	
wire arrangement (white, blue), (black, red) Cable weigth 63,12 g/m Material jacket PUR Shore hardness jacket 90 ± 5 Shore A Freedom from ingredients (jacket) lead-free, cadmium-free, CFC-free, halogen-free, silicone-free Outer-diameter (jacket) 6,9 mm Tolerance outer diameter (sheath) ± 5 % Material wire insulation PE Amount wires 2 Outer diameter tolerance core insulation 2,1 mm Outer diameter tolerance core insulation 64 ± 5 Shore D Ingredient freeness wire insulation lead-free, CFC-free, halogen-free Amount strands (wire) 19 Diameter of single wires 24 AWG Conductor crosssection (wire) 24 AWG Drain wire (cross-section) 22 AWG Material conductor wire copper stranded wire, tinned Electrical function wire Data Material wire insulation (Data) PE Outer diameter wire insulation (Data) 1,5 mm Tolerance outer diameter wire insulation (data) ± 53 %	
Cable weight 63,12 g/m Material jacket PUR Shore hardness jacket 90 ± 5 Shore A Freedom from ingredients (jacket) lead-free, cadmium-free, CFC-free, halogen-free, silicone-free Outer-diameter (jacket) 6,9 mm Tolerance outer diameter (sheath) ± 5 % Material wire insulation PE Amount wires 2 Outer diameter insulation 2,1 mm Outer diameter tolerance core insulation ± 5 % Shore hardness wire insulation 64 ± 5 Shore D Ingredient freeness wire insulation lead-free, CFC-free, halogen-free Amount strands (wire) 19 Diameter of single wires 24 AWG Conductor crosssection (wire) 24 AWG Drain wire (cross-section) 22 AWG Material conductor wire copper stranded wire, tinned Electrical function wire Data Material wire insulation (Data) PE Outer diameter wire insulation (Data) 1,5 mm Tolerance outer diameter wire insulation (data) ± 53 %	
Material jacket PUR Shore hardness jacket 90 ± 5 Shore A Freedom from ingredients (jacket) lead-free, cadmium-free, CFC-free, halogen-free, silicone-free Outer-diameter (jacket) 6,9 mm Tolerance outer diameter (sheath) ± 5 % Material wire insulation PE Amount wires 2 Outer diameter insulation 2,1 mm Outer diameter tolerance core insulation ± 5 % Shore hardness wire insulation 64 ± 5 Shore D Ingredient freeness wire insulation lead-free, CFC-free, halogen-free Amount strands (wire) 19 Diameter of single wires 24 AWG Conductor crosssection (wire) 24 AWG Drain wire (cross-section) 22 AWG Material conductor wire copper stranded wire, tinned Electrical function wire Data Material wire insulation (Data) PE Outer diameter wire insulation (Data) 1,5 mm Tolerance outer diameter wire insulation (data) ± 53 %	
Shore hardness jacket 90 ± 5 Shore A Freedom from ingredients (jacket) lead-free, cadmium-free, CFC-free, halogen-free, silicone-free Outer-diameter (jacket) 6,9 mm Tolerance outer diameter (sheath) ± 5 % Material wire insulation PE Amount wires 2 Outer diameter insulation 2,1 mm Outer diameter tolerance core insulation ± 5 % Shore hardness wire insulation 64 ± 5 Shore D Ingredient freeness wire insulation lead-free, CFC-free, halogen-free Amount strands (wire) 19 Diameter of single wires 24 AWG Conductor crosssection (wire) 24 AWG Drain wire (cross-section) 22 AWG Material conductor wire copper stranded wire, tinned Electrical function wire Data Material wire insulation (Data) PE Outer diameter wire insulation (Data) 1,5 mm Tolerance outer diameter wire insulation (data) ± 53 %	
Freedom from ingredients (jacket) Gead-free, cadmium-free, CFC-free, halogen-free, silicone-free Outer-diameter (jacket) Ge9 mm Tolerance outer diameter (sheath) EE Amount wires PE Amount wires Quter diameter insulation Anount wires Outer diameter tolerance core insulation Eshore hardness wire insulation Amount strands (wire) Diameter of single wires 24 AWG Conductor crosssection (wire) Drain wire (cross-section) At a WG Material conductor wire Data Material wire insulation (Data) PE Outer diameter wire insulation (Data) PE Outer diameter wire insulation (Data) 1,5 mm Tolerance outer diameter wire insulation (data) ± 53 %	
Outer-diameter (jacket) 6,9 mm Tolerance outer diameter (sheath) ± 5 % Material wire insulation PE Amount wires 2 Outer diameter insulation 2,1 mm Outer diameter tolerance core insulation ± 5 % Shore hardness wire insulation 64 ± 5 Shore D Ingredient freeness wire insulation lead-free, CFC-free, halogen-free Amount strands (wire) 19 Diameter of single wires 24 AWG Conductor crosssection (wire) 24 AWG Drain wire (cross-section) 22 AWG Material conductor wire copper stranded wire, tinned Electrical function wire Data Material wire insulation (Data) PE Outer diameter wire insulation (Data) 1,5 mm Tolerance outer diameter wire insulation (data) ± 53 %	
Tolerance outer diameter (sheath) ± 5 % Material wire insulation PE Amount wires 2 Outer diameter insulation 2,1 mm Outer diameter tolerance core insulation ± 5 % Shore hardness wire insulation 64 ± 5 Shore D Ingredient freeness wire insulation lead-free, CFC-free, halogen-free Amount strands (wire) 19 Diameter of single wires 24 AWG Conductor crosssection (wire) 24 AWG Drain wire (cross-section) 22 AWG Material conductor wire copper stranded wire, tinned Electrical function wire Data Material wire insulation (Data) PE Outer diameter wire insulation (Data) 1,5 mm Tolerance outer diameter wire insulation (data) ± 53 %	
Amount wires 2 Outer diameter insulation 2,1 mm Outer diameter tolerance core insulation ± 5 % Shore hardness wire insulation 64 ± 5 Shore D Ingredient freeness wire insulation lead-free, CFC-free, halogen-free Amount strands (wire) 19 Diameter of single wires 24 AWG Conductor crosssection (wire) 24 AWG Drain wire (cross-section) 22 AWG Material conductor wire copper stranded wire, tinned Electrical function wire Data Material wire insulation (Data) PE Outer diameter wire insulation (Data) 1,5 mm Tolerance outer diameter wire insulation (data) ± 53 %	
Amount wires 2 Outer diameter insulation 2,1 mm Outer diameter tolerance core insulation 5 % Shore hardness wire insulation 64 ± 5 Shore D Ingredient freeness wire insulation lead-free, CFC-free, halogen-free Amount strands (wire) 19 Diameter of single wires 24 AWG Conductor crosssection (wire) 24 AWG Drain wire (cross-section) 22 AWG Material conductor wire copper stranded wire, tinned Electrical function wire Data Material wire insulation (Data) PE Outer diameter wire insulation (Data) 1,5 mm Tolerance outer diameter wire insulation (data) ± 53 %	
Outer diameter insulation 2,1 mm Outer diameter tolerance core insulation ±5 % Shore hardness wire insulation 64 ± 5 Shore D Ingredient freeness wire insulation lead-free, CFC-free, halogen-free Amount strands (wire) 19 Diameter of single wires 24 AWG Conductor crosssection (wire) 24 AWG Drain wire (cross-section) 22 AWG Material conductor wire copper stranded wire, tinned Electrical function wire Data Material wire insulation (Data) PE Outer diameter wire insulation (Data) 1,5 mm Tolerance outer diameter wire insulation (data) ±53 %	
Outer diameter tolerance core insulation ± 5 % Shore hardness wire insulation 64 ± 5 Shore D Ingredient freeness wire insulation lead-free, CFC-free, halogen-free Amount strands (wire) 19 Diameter of single wires 24 AWG Conductor crosssection (wire) 24 AWG Drain wire (cross-section) 22 AWG Material conductor wire copper stranded wire, tinned Electrical function wire Data Material wire insulation (Data) PE Outer diameter wire insulation (Data) 1,5 mm Tolerance outer diameter wire insulation (data) ± 53 %	_
Shore hardness wire insulation 64 ± 5 Shore D Ingredient freeness wire insulation lead-free, CFC-free, halogen-free Amount strands (wire) 19 Diameter of single wires 24 AWG Conductor crosssection (wire) 24 AWG Drain wire (cross-section) 22 AWG Material conductor wire copper stranded wire, tinned Electrical function wire Data Material wire insulation (Data) PE Outer diameter wire insulation (Data) 1,5 mm Tolerance outer diameter wire insulation (data) ± 53 %	
Ingredient freeness wire insulation lead-free, CFC-free, halogen-free Amount strands (wire) 19 Diameter of single wires 24 AWG Conductor crosssection (wire) 24 AWG Drain wire (cross-section) 22 AWG Material conductor wire copper stranded wire, tinned Electrical function wire Data Material wire insulation (Data) PE Outer diameter wire insulation (Data) 1,5 mm Tolerance outer diameter wire insulation (data) ± 53 %	
Amount strands (wire) Diameter of single wires 24 AWG Conductor crosssection (wire) 24 AWG Drain wire (cross-section) 22 AWG Material conductor wire copper stranded wire, tinned Electrical function wire Data Material wire insulation (Data) PE Outer diameter wire insulation (Data) Tolerance outer diameter wire insulation (data) ± 53 %	
Diameter of single wires 24 AWG Conductor crosssection (wire) 24 AWG Drain wire (cross-section) 22 AWG Material conductor wire copper stranded wire, tinned Electrical function wire Data Material wire insulation (Data) PE Outer diameter wire insulation (Data) 1,5 mm Tolerance outer diameter wire insulation (data) ± 53 %	_
Conductor crosssection (wire) 24 AWG Drain wire (cross-section) 22 AWG Material conductor wire copper stranded wire, tinned Electrical function wire Data Material wire insulation (Data) PE Outer diameter wire insulation (Data) 1,5 mm Tolerance outer diameter wire insulation (data) ± 53 %	
Drain wire (cross-section) 22 AWG Material conductor wire copper stranded wire, tinned Electrical function wire Data Material wire insulation (Data) PE Outer diameter wire insulation (Data) 1,5 mm Tolerance outer diameter wire insulation (data) ± 53 %	
Material conductor wire copper stranded wire, tinned Electrical function wire Data Material wire insulation (Data) PE Outer diameter wire insulation (Data) 1,5 mm Tolerance outer diameter wire insulation (data) ± 53 %	
Electrical function wire Data Material wire insulation (Data) PE Outer diameter wire insulation (Data) 1,5 mm Tolerance outer diameter wire insulation (data) ± 53 %	
Material wire insulation (Data) PE Outer diameter wire insulation (Data) 1,5 mm Tolerance outer diameter wire insulation (data) ± 53 %	
Outer diameter wire insulation (Data) 1,5 mm Tolerance outer diameter wire insulation (data) ± 53 %	
Tolerance outer diameter wire insulation (data) ± 53 %	
INGROGIONI TROPIOSE MILO INCLUSION (1979) 1000 TROC 1:F1: TROC NOIGRON TROC	
Ingredient freeness wire insulation (Data) lead-free, CFC-free, halogen-free	
Amount wires (Data) 2 Amount strands wire (Data) 19	
` '	
Diameter of single wires (Data) 22 AWG	
Conductor crosssection wire (Data) 22 AWG Material conductor wire (Data) copper stranded wire, tinned	

The information in this Product-PDF has been compiled with the utmost care. Liability for the correctness completeness and topicality of the information is restricted to gross negligence. Version: 2024-05-17



Electrical function wire (data)	Power
Traversing distance (C-track)	5 m
Nominal voltage AC max.	300 V
Current load capacity (standard)	to DIN VDE 0298-4
Current load capacity min. wire	4,5 A
Current load capacity min. Wire (Data)	6 A
Electrical function wire	Data
Electrical function wire (data)	Power
Characteristic impedance	120 Ω ± 10 % @ 1 MHz
Electrical resistance line constant wire	78 Ω/km
Electrical resistance coating wire (Data)	54 Ω/km
AC withstand voltage (wire - wire)	2 kV @ 60 s
Electric capacitance	40000 pF/km
AC withstand voltage (wire - shield)	2 kV @ 60 s
Min. operating temperature (static)	-40 °C
Max. operating temperature (fixed)	80 °C
Operating temperature min. (dynamic)	-30 °C
Operating temperature max. (dynamic)	70 °C
Flame resistance	UL 1581 § 1100 FT2 UL 1581 § 1090 IEC 60332-2-2
chemical resistance	Good, application-related testing
Gasoline resistance	Good, application-related testing
Oil resistance	Good, application-related testing DIN EN 60811-404
Bending radius (installation)	x Outer diameter
Bending radius (fixed)	6 x Outer diameter
Bending radius (dynamic)	10 x Outer diameter
Travel speed (C-track)	1 Mio.
No. of torsion cycles	2 Mio.
Torsion stress	± 30 °/m
Torsion speed	35 cycles/min