

## M12 female 90° A-cod. with cable

PVC 3x0.34 gy UL/CSA 4m

Female 90° M12, 3-pole

Art-No. 7005 - M12 Lite - (plastic hexagonal screw) on request

with cable sleeves

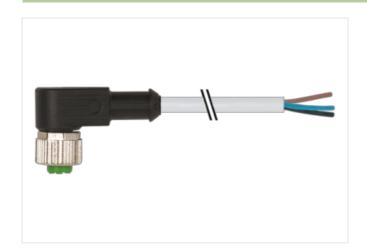
Plastic housings with good resistance against chemicals and oils.

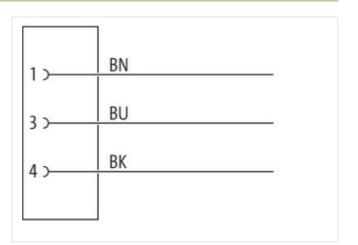
The resistance to aggressive media should be individually tested for your application. Further details on request.

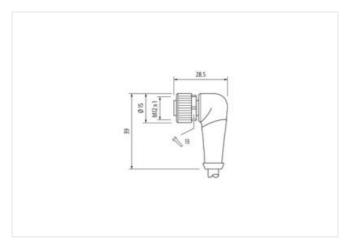
Further cable lengths on request.

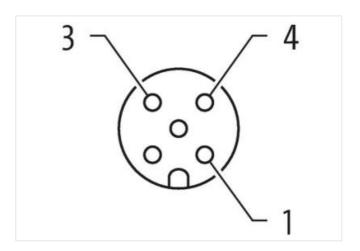
## **Link to Product**

## Illustration









Product may differ from Image













Cable length

4 m

Side 1

Tightening torque

0,6 Nm

The information in this Product-PDF has been compiled with the utmost care.

Liability for the correctness completeness and topicality of the information is restricted to gross negligence. Version: 2024-05-16



sta	у с	oni	nec	ted

Mounting method	inserted, screwed
Family construction form	M12
Thread	M12 x 1
suitable for corrugated tube (internal Ø)	10 mm
Coding	A
Material	PUR
No. of poles	3
Width across flats	SW13
Degree of protection (EN IEC 60529)	IP65, IP66K, IP67
Side 2	
Stripping length (jacket)	20 mm
Commercial data	
ECLASS-6.0	27279218
ECLASS-6.1	27279218
ECLASS-7.0	27279218
ECLASS-8.0	27279218
ECLASS-9.0	27060311
ECLASS-10.1	27060311
ECLASS-11.1	27060311
ECLASS-12.0	27060311
ETIM-5.0	EC001855
customs tariff number	85444290
GTIN	4048879320481
Packaging unit	1
Electrical data   Supply	
Operating voltage AC max.	250 V
Operating voltage DC max.	250 V
Operating voltage AC (UL-listed)	30 V
Operating voltage DC (UL-listed)	30 V
Current operating per contact max.	4 A
Installation   Connection	
Stripping length (jacket)	20 mm
Mounting set	M12 x 1
Device protection   Electrical	
Additional condition protection degree	inserted, screwed
Pollution Degree	3
Rated surge voltage	2,5 kV
Material group (IEC 60664-1)	1
Mechanical data   Material data	
Coating locking	Nickeled
Coating of fitting	nickel plated
Locking material	Zinc die-casting
Material screw connection	Zinc die-casting
Mechanical data   Mounting data	
Mounting method	inserted, screwed, Shaking protection
Environmental characteristics   Climatic	
Operating temperature min.	-25 °C
Operating temperature max.	85 °C
Additional condition temperature range	depending on cable quality
Important installation nates	
Important installation notes	



stay connected

Note on bending radius	Attention: Observe the permissible bending radii when laying cables, as the IP protection class can be		
Trote on behaling radius	endangered by excessive bending forces.		
Conformity			
Product standard	DIN EN 61076-2-101 (M12)		
Installation   Cable			
Cable identification	213		
Cable Type	1		
Jacket Color	gray		
Type of Certificate	cURus		
Amount stranding	1		
Stranding	3 wires twisted		
wire arrangement	brown, black, blue		
Cable weigth	34,1 g/m		
Material jacket	PVC		
Shore hardness jacket	85 ± 5 Shore A		
Freedom from ingredients (jacket)	lead-free, cadmium-free, CFC-free, silicone-free		
Outer-diameter (jacket)	4,6 mm		
Tolerance outer diameter (sheath)	± 5 %		
Material wire insulation	PVC		
Amount wires	3		
Outer diameter insulation	1,25 mm		
Outer diameter tolerance core insulation	± 5 %		
Shore hardness wire insulation	45 ± 5 Shore D		
Material properties wire insulation	good machinability		
Ingredient freeness wire insulation	lead-free, cadmium-free, CFC-free, silicone-free		
Amount strands (wire)	19		
Diameter of single wires	0,15 mm		
Conductor crosssection (wire)	0,34 mm <sup>2</sup>		
Material conductor wire	Stranded copper wire, bare		
Conductor type (wire)	Strand class 5		
Nominal voltage AC max.	300 V		
Current load capacity (standard)	to DIN VDE 0298-4		
Current load capacity min. wire	6 A		
Electrical resistance line constant wire	57 Ω/km @ 20 °C		
AC withstand voltage (wire - wire)	2 kV @ 60 s		
Power frequency withstand voltage (wire - jacket)	2 kV @ 60 s		
Min. operating temperature (static)	-30 °C		
Max. operating temperature (fixed)	80 °C		
Operating temperature min. (dynamic)	-5 °C		
Operating temperature max. (dynamic)	80 °C		
Flame resistance	IEC 60332-2-2   UL 1581 § 1100 FT2   UL 1581 § 1090		
chemical resistance	Good, application-related testing		
Gasoline resistance	Good, application-related testing		
Oil resistance	Good, application-related testing   DIN EN 60811-404		
Bending radius (fixed)	5 x Outer diameter		