

M12 male 0° A-cod. with cable

PUR AWG24+22 shielded vt UL/CSA+drag ch. 3.5m

DeviceNet, CANopen Male straight M12, 5-pole

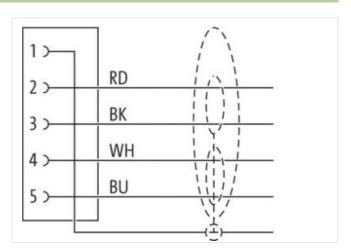
Plastic housings with good resistance against chemicals and oils.

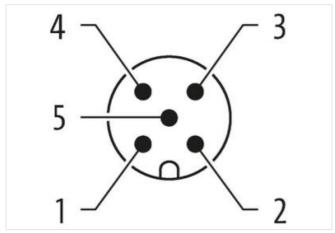
The resistance to aggressive media should be individually tested for your application. Further details on request. Further cable lengths on request.

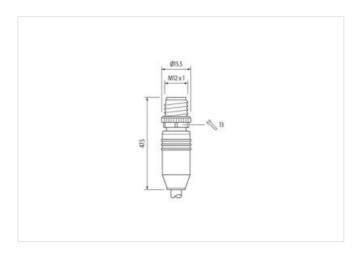
Link to Product

Illustration









Product may differ from Image













Cable length

3,5 m

Side 1

Tightening torque

0,6 Nm



Mounting method inserted, screwed M12 Family construction form Thread M12 x 1 Coding Α Material PUR Width across flats SW13 Degree of protection (EN IEC 60529) IP65, IP66K, IP67 Side 2 Stripping length (jacket) 20 mm Commercial data ECLASS-6.0 27061801 ECLASS-7.0 27061801 ECLASS-8.0 27061801 ECLASS-9.0 27061801 ECLASS-10.1 27060307 ECLASS-11.1 27060307 ECLASS-12.0 27060307 ETIM-5.0 EC000830 customs tariff number 85444290 4048879685092 GTIN Packaging unit Electrical data | Supply Operating voltage AC max. 60 V Operating voltage DC max. 60 V Operating voltage AC (UL-listed) 30 V Operating voltage DC (UL-listed) 30 V Current operating per contact max. 4 A Installation | Connection Stripping length (jacket) 20 mm M12 x 1 Mounting set Device protection | Electrical Additional condition protection degree inserted, screwed Pollution Degree 3 Rated surge voltage 1,5 kV Material group (IEC 60664-1) Mechanical data Contour for corrugated hose without Mechanical data | Material data Coating locking Nickeled Coating of fitting nickel plated Locking material Zinc die-casting Material screw connection Zinc die-casting Mechanical data | Mounting data Mounting method inserted, screwed, Shaking protection Environmental characteristics | Climatic Operating temperature min. -25 °C Operating temperature max. 85 °C Additional condition temperature range depending on cable quality Important installation notes Note on strain relief Protect the connectors by suitable measures from mechanical loads, e.g. by the usage of cable ties.

Liability for the correctness completeness and topicality of the information is restricted to gross negligence. Version: 2024-05-02

The information in this Product-PDF has been compiled with the utmost care.



Attention: Observe the permissible bending radii when laying cables, as the IP protection class can be Note on bending radius endangered by excessive bending forces.

Note on bending radius	endangered by excessive bending forces.
Conformity	
Product standard	DIN EN 61076-2-101 (M12)
Installation Cable	
Cable identification	803
Jacket Color	violet
	cURus
Type of Certificate	1
Amount stranding Stranding	
	2 wires twisted
Amount stranding (type 2)	2 Stranded joints twisted
Stranding (type 2)	copper braid, tinned
Cable shielding (type)	65 %
Cable shielding (coverage)	Foil
Banding	22 AWG
Drain wire (cross-section)	
wire arrangement	(white, blue), (black, red)
Cable weight	63,12 g/m
Material jacket	PUR
Shore hardness jacket	90 ± 5 Shore A
Freedom from ingredients (jacket)	lead-free, cadmium-free, CFC-free, halogen-free, silicone-free
Outer-diameter (jacket)	6,9 mm ±5 %
Tolerance outer diameter (sheath)	
Material wire insulation	PE .
Amount wires	2
Outer diameter insulation	2,1 mm
Outer diameter tolerance core insulation	±5%
Shore hardness wire insulation	64 ± 5 Shore D
Ingredient freeness wire insulation	lead-free, CFC-free, halogen-free
Amount strands (wire)	19 24 AWG
Diameter of single wires	
Conductor crosssection (wire)	24 AWG 22 AWG
Drain wire (cross-section)	
Material conductor wire	copper stranded wire, tinned
Electrical function wire	Data
Material wire insulation (Data)	PE 45 mm
Outer diameter wire insulation (Data)	1,5 mm
Tolerance outer diameter wire insulation (data)	
Ingredient freeness wire insulation (Data)	lead-free, CFC-free, halogen-free
Amount wires (Data)	2
Amount strands wire (Data)	19
Diameter of single wires (Data)	22 AWG
Conductor crosssection wire (Data)	22 AWG
Material conductor wire (Data)	copper stranded wire, tinned
Electrical function wire (data)	Power
Traversing distance (C-track)	5 m
Nominal voltage AC max.	300 V
Current load capacity (standard)	to DIN VDE 0298-4
Current load capacity min. wire	4,5 A
Current load capacity min. Wire (Data)	6 A
Electrical function wire	Data
Electrical function wire (data)	Power 400 O 4 MHz
Characteristic impedance	120 Ω ± 10 % @ 1 MHz
Electrical resistance line constant wire	78 Ω/km

The information in this Product-PDF has been compiled with the utmost care. Liability for the correctness completeness and topicality of the information is restricted to gross negligence. Version: 2024-05-02



Electrical resistance coating wire (Data)	$54 \Omega/km$
AC withstand voltage (wire - wire)	2 kV @ 60 s
Electric capacitance	40000 pF/km
AC withstand voltage (wire - shield)	2 kV @ 60 s
Min. operating temperature (static)	-40 °C
Max. operating temperature (fixed)	80 °C
Operating temperature min. (dynamic)	-30 °C
Operating temperature max. (dynamic)	70 °C
Flame resistance	UL 1581 § 1100 FT2 IEC 60332-2-2 UL 1581 § 1090
chemical resistance	Good, application-related testing
Gasoline resistance	Good, application-related testing
Oil resistance	DIN EN 60811-404 Good, application-related testing
Bending radius (installation)	x Outer diameter
Bending radius (fixed)	6 x Outer diameter
Bending radius (dynamic)	10 x Outer diameter
No. of bending cycles (C-track)	1 Mio.
No. of torsion cycles	2 Mio.
Torsion speed	35 cycles/min
Torsion stress	± 30 °/m