

M12 female 0° A-cod. with cable shielded

PUR 3x0.34 shielded bk UL/CSA+drag ch. 60m

Female straight M12, 3-pole shielded

with cable sleeves

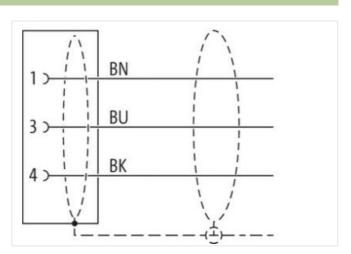
Plastic housings with good resistance against chemicals and oils.

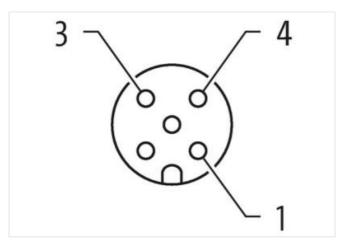
The resistance to aggressive media should be individually tested for your application. Further details on request. Further cable lengths on request.

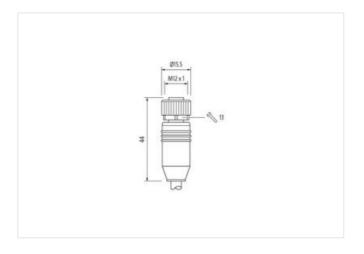
Link to Product

Illustration









Product may differ from Image













Cable length

60 m

Side 1

Tightening torque

0,6 Nm

The information in this Product-PDF has been compiled with the utmost care.

Liability for the correctness completeness and topicality of the information is restricted to gross negligence. Version: 2024-05-06



stay connected

Mounting method	inserted, screwed
Family construction form	M12
Thread	M12 x 1
Coding	A
Material	PUR
Width across flats	SW13
Degree of protection (EN IEC 60529)	IP65, IP66K, IP67
Commercial data	
ECLASS-6.0	27279218
ECLASS-6.1	27279218
ECLASS-7.0	27279218
ECLASS-8.0	27279218
ECLASS-9.0	27060311
ECLASS-10.1	27060311
ECLASS-11.1	27060311
ECLASS-12.0	27060311
ETIM-5.0	EC001855
customs tariff number	85444290
GTIN	4048879676182
Packaging unit	1
Electrical data Supply	
Operating voltage AC max.	60 V
Operating voltage DC max.	60 V
Operating voltage AC (UL-listed)	30 V
Operating voltage DC (UL-listed)	30 V
Current operating per contact max.	4 A
Installation Connection	
Mounting set	M12 x 1
Device protection Electrical	
Additional condition protection degree	inserted, screwed
Pollution Degree	3
Rated surge voltage	1,5 kV
Material group (IEC 60664-1)	I
Mechanical data Material data	
Coating locking	Nickeled
Coating of fitting	nickel plated
Locking material	Zinc die-casting
Material screw connection	Zinc die-casting
Mechanical data Mounting data	
Mounting method	inserted, screwed, Shaking protection
Environmental characteristics Climatic	
Operating temperature min.	-25 °C
Operating temperature max.	85 °C
Additional condition temperature range	depending on cable quality
Important installation notes	
Note on strain relief	Protect the connectors by suitable measures from mechanical loads, e.g. by the usage of cable ties.
	Attention: Observe the permissible bending radii when laying cables, as the IP protection class can be
Note on bending radius	endangered by excessive bending forces.
Conformity	
Product standard	DIN EN 61076-2-101 (M12)
Installation Cable	

The information in this Product-PDF has been compiled with the utmost care. Liability for the correctness completeness and topicality of the information is restricted to gross negligence. Version: 2024-05-06



stay connected

Authority Court	Cable identification	640
Jacket Color Type of Certificate Amount stranding 1 Stranding 3 wires twisted Cable shielding (type) Copper praid, furned Cable shielding (type) Copper praid, furned Cable shielding (type) So S Banding Fleec, Foil Wire arrangement brown, black, blue Traversing distance (C-track) 5 m ⊕ 25 °C horizontal Cable weight 44 g/m Material packet Shore hardness jucket 90 ± 5 Shore A Freedom from ingredients (jacket) PUR Shore hardness jucket 90 ± 5 Shore A Freedom from ingredients (jacket) National wire insulation Outer-clameter (jacket) 5 mm Talesance outer demanter (shearth) ± 5 % Material wire insulation PP Anount wires 3 Outer-diameter insulation 1,25 mm Outer diameter insulation		
Type of Cartificate CURus Amount stranding 1 Amount stranding (ye) Cable shelding (yye) Cable shelding (yye) Cable shelding (yye) Sanding Fleece, Foil Wine arrangement Fravening distance (C-track) Banding Fleece, Foil Wine arrangement Fravening distance (C-track) Cable weigh Af yer Material jacket PUR Shore hardness jacket PUR Shore hardness jacket Shore (Jacket) Shore A Freedom from ingredients (jacket) Cable disease (gaket) Freedom from ingredients (jacket) Freedom freedom freedom from ingredients (jacket) Freedom fr		
Amount stranding 1 Stranding 3 wires twisted Cable shielding (type) cooper braid, sinned Cable shielding (coverage) 80 % Banding Fleece, Foil wire arrangement brown, black, blue Traversing distance (C-track) 5 m @ 25 °C hortzontal Cable weight 44 g/m Material placket PUR Shore hardness wire insulation 5 mm Tolerandous direction of the shore hardness placket PUR Material wire insulation PP Amount wires 3 Outer diameter (sheath) 5 mm Outer diameter (sheath) 1,25 mm Outer diameter insulation PP Amount wires 3 Outer diameter insulation 1,25 mm Outer diameter insulation 2,5 % Shore hardness wire insulation 1,25 mm Outer diameter 1,25 mm Ou		
Stranding 3 wires twisted Cabbe shielding (type) copper braid, finned Cabbe shielding (coverage) 80 % Banding Fleece, Foll wire arrangement bown, black, blue Traversing distance (C-track) 5 m @ 25 °C horizontal Cabbe weight 44 g/m Material jacket PUR Shore hardness jacket 90 ± 5 Shore A Freedom from ingredients (jacket) 5 mm Tolerance outer cliameter (lacket) 5 mm Tolerance outer cliameter (lacket) 5 mm Material wire installation FP Anount wires 3 3 Outer diameter installation 79 P Anount wires 3 3 Outer diameter following cover insulation 70 ± 5 Shore A Freedom from togrediente (jacket) 5 mm Tolerance wire insulation 70 ± 5 Shore A Freedom from the short of the		
Cable shielding (overage) copper braid, threed Gable shielding (overage) 80 % Bandring Fleeo, Foll wire arrangement brown, black, blue Traversing distance (C-track) 5 m @ 25 °C I horizontal Gable weight 44 g/m Malaterial jacket PUR Shore hardroses jacket 90 ± 5 Shore A Freedom from ingredients (jacket) 164 free, cadmium-free, CFC-free, halogen-free, silicone-free Outer diameter (jacket) 5 mm Toldrandouter (wire) 2 5 % Material wire insulation PP Amount wires 3 Outer diameter insulation 1,25 mm Outer diameter insulation 1,25 mm Outer diameter insulation 1,25 mm Ingredient freeness wire insulation 75 ± 5 Shore D Ingredient freeness wire insulation 16 ± 5 Shore D Ingredient freeness wire insulation 16 ± 5 Shore D Ingredient freeness wire insulation 16 ± 5 Shore D Ingredient freeness wire insulation 17 ± 5 Shore D Ingredient freeness wire insulation 18 ± 5 Shore D <		
Sandring		
Banding Fleece, Foli		
wire arrangement brown, black, blue Traversing distance (C-track) 5 m @ 25 °C (Incraorlat) Cabbe weight 44 g/m Matorial jacket PUR Shore hardness jacket 90 - 5 Shore A Freedom from ingredients (jacket) Isad-free, cadmium-free, CFC-free, halogen-free, silicone-free Outer diamoter (jacket) 5 mm Toferance outer diamoter (health) ± 5 % Matorial wire insulation PP Amount wires 3 Outer diamoter loterance core insulation ± 5 % Shore hardness wire insulation 70 ± 5 Shore D Ingredient freeness wire insulation ± 5 % Amount strands (wire) 42 Dameter of single wires 0.1 mm Conductor crossection (wire) 0.34 mm² Matorial conductor wire Strand class 6 Conductor type (wire) strand class 6 Nominal voltage AC max. 300 V Current load capacity (standard) to DIN VDE 0298-4 Current load capacity (standard) to DIN VDE 0298-4 Current load capacity (standard) 57 CMm @ 20 °C		
Traversing distance (C-track) 5 m @ 25 °C horizontal Cable weight 44 g/m Material jacket PUR Shore hardness jacket 90 ± 5 Shore A Freedom from ingredients (jacket) 5 m Outer-diameter (jacket) 5 m Tolerance outer diameter (jacket) 5 m Material wire insulation PP Amount wires 3 Outer diameter insulation 70 ± 5 Shore D Ingredient freeness wire insulation 70 ± 5 Shore D Ingredient freeness wire insulation 70 ± 5 Shore D Ingredient freeness wire insulation 70 ± 5 Shore D Ingredient freeness wire insulation 70 ± 5 Shore D Ingredient freeness wire insulation 70 ± 5 Shore D Ingredient freeness wire insulation 70 ± 5 Shore D Ingredient freeness wire insulation 70 ± 8 Shore D Ingredient freeness wire insulation 70 ± 8 Shore D Ingredient freeness wire insulation 70 ± 8 Shore D Ingredient freeness wire insulation 70 ± 8 Shore D Ingredient freeness wire insulation 70 ± 8 Shore D Ingredient freeness wire in		<u>`</u>
Cable weigth 44 g/m Material jacket PUR Amount jacket 90 ± 5 Shore A Freedom from ingredients (jacket) lead free, cadmium-free, CFC-free, halogen-free, silicone-free Outer-diameter (jacket) 5 mm Toflerance outer diameter (sheath) ± 5 % Material wire insulation PP Amount wires 3 Outer diameter folerance core insulation 1,25 mm Outer diameter folerance core insulation 1,5 % Shore hardness wire insulation 1,25 mm Ingredient freeness wire insulation 1,25 mm Outer of Linear free insulation 1,25 mm Ingredient freeness wire insulation 1,25 mm Outer of Linear free insulation 1,25 mm Outer familiant free insulation 1,25 mm		
Material jacket		
Shore hardness jacket 90 ± 5 Shore A Freedom from ingredients (jacket) lead free, cadmium-free, CFC-free, halogen-free, silicone-free Outer-diameter (jacket) 5 mm Tollerance outer diameter (sheath) ± 5 % Material wire insulation PP Amount wires 3 Outer diameter insulation 1,25 mm Outer diameter tolerance core insulation 70 ± 5 Shore D Ingredient freeness wire insulation 70 ± 5 Shore D Ingredient freeness wire insulation lead-free, cadmium-free, CFC-free, halogen-free, silicone-free Amount strands (wire) 42 Diameter of single wires 0,1 mm Conductor or sessection (wire) 0,34 mm² Material conductor wire Stranded copper wire, bare Conductor type (wire) strand class 6 Nominal voltage AC max. 300 V Current load capacity (standard) to DIN VDE 098-4 Current load capacity (standard) to DIN VDE 098-4 Current load capacity (wire v-wire) 2 kW @ 60 s Power frequency withstand voltage (wire - where) 2 kW @ 60 s Power frequency withstand voltage (wire - shield) </td <td></td> <td></td>		
Freedom from ingredients (jacket) lead-free, cadmium-free, CFC-free, halogen-free, silicone-free Outer-diameter (jacket) 5 mm Tolerance utile diameter (sheath) 5 % Material wire insulation PP Amount wires 3 Outer diameter foresit insulation 1,25 mm Outer diameter tolerance core insulation 70 ± 5 % Shore hardness wire insulation 70 ± 5 % hore D Ingredient freeness wire insulation 70 ± 5 % hore D Ingredient freeness wire insulation 1,1 mm Conductor street (wire) 42 Diameter of single wires 0,1 mm Conductor prossection (wire) 0,34 mm² Material conductor wire stranded copper wire, bare Conductor type (wire) strand class 6 Nominal voltage AC max. 300 V Current load capacity (standard) to DIN VDE 0298-4 Current load capacity win, wire 6 A Electrical resistance line constant wire 5 Okm @ 20 °C AC withstand voltage (wire - wire) 2 kV @ 60 s Power frequency withstand voltage (wire - shield) 2 kV @ 60 s Min		
Outer-diameter (jacket) 5 mm Tolerance outer diameter (sheath) ± 5 % Material wire insulation PP Amount wires 3 Outer diameter insulation 1.25 mm Outer diameter insulation 2 5 % Shore hardness wire insulation 70 ± 5 Shore D Ingredient freeness wire insulation lead-free, cadmium-free, CFC-free, halogen-free, silicone-free Amount strands (wire) 42 Diameter of single wires 0,1 mm Conductor rosssection (wire) 0,34 mm² Material conductor wire Stranded copper wire, bare Conductor type (wire) strand class 6 Nominal voltage AC max. 300 Y Current load capacity (standard) to DIN VDE 0298-4 Current load capacity min. wire 6 A Electrical resistance line constant wire 57 Ω/km @ 20 °C AC withstand voltage (wire - shield) 2 kV @ 60 s AC withstand voltage (wire - shield) 2 kV @ 60 s AC withstand voltage (wire - shield) 2 kV @ 60 s AC withstand voltage (wire - shield) 2 kV @ 60 s AC withstand voltage (wire - shie	· · · · · · · · · · · · · · · · · · ·	
Tolerance outer diameter (sheath) ± 5 % Material wire insulation PP Amount wires 3 Outer diameter insulation 1,25 mm Outer diameter tolerance core insulation ± 5 % Shore hardness wire insulation 70 ± 5 Shore D Ingredient freeness wire insulation lead-free, cadmium-free, CFC-free, halogen-free, silicone-free Amount strands (wire) 42 Diameter of single wires 0,1 mm Conductor crosssection (wire) 0,34 mm² Material conductor wire Stranded copper wire, bare Conductor type (wire) strand class 6 Nominal voltage AG max. 300 V Current load capacity (standard) to DIN VDE 0298-4 Current load capacity (standard) to DIN VDE 0298-4 Current load capacity imit wire 6 A Electrical resistance line constant wire 57 Q/km @ 20 °C AC withstand voltage (wire - shield) 2 kV @ 60 s Max. operating temperature (static) 40 °C Max. operating temperature (fixed) 80 °C / 90 °C @ 10000 h Operation UV resistance Unit Sits 1 § 100 FT2 UL 1581 § 1000 IEC 60332-2-		
Material wire insulation PP Amount wires 3 Outer diameter insulation 1,25 mm Outer diameter folerance core insulation ± 5 % Shore hardness wire insulation 70 ± 5 Shore D Ingredient freeness wire insulation lead-free, cadmium-free, CFC-free, halogen-free, silicone-free Amount strands (wire) 42 Diameter of single wires 0,1 mm Conductor crosssection (wire) 0,34 mm² Material conductor wire Stranded copper wire, bare Conductor type (wire) strand class 6 Nominal voltage AC max. 300 V Current load capacity (stendard) to DIN VDE 0298-4 Current load capacity (stendard) to DIN VDE 0298-4 Current load capacity (wire) 2 kV @ 60 s AC withstand voltage (wire - wire) 2 kV @ 60 s AC withstand voltage (wire - wire) 2 kV @ 60 s AC withstand voltage (wire - shield) 2 kV @ 60 s Min. operating temperature (static) -40 °C Max. operating temperature (static) -40 °C Operating temperature max. (dynamic) -25 °C Operating	Tolerance outer diameter (sheath)	•
Amount wires 3 Outer diameter insulation 1,25 mm Outer diameter insulation ± 5 % Shore hardness wire insulation 70 ± 5 Shore D Ingredient freeness wire insulation read-free, cadmium-free, CFC-free, halogen-free, silicone-free Amount strands (wire) 42 Diameter of single wires 0,1 mm Conductor or discoverion (wire) 0,34 mm² Material conductor wire Stranded copper wire, bare Conductor type (wire) strand class 6 Nominal voltage AC max. 300 V Current load capacity (standard) to DIN VDE 0298-4 Current load capacity min. wire 6 A Electrical resistance line constant wire 57 O/km @ 20 °C AC withstand voltage (wire - wire) 2 kV @ 60 s Power frequency withstand voltage (wire - shield) 2 kV @ 60 s Max. operating temperature (fixed) 80 °C / 90 °C @ 100000 h Operation Operating temperature min. (dynamic) -25 °C Operating temperature min. (dynamic) -25 °C Operating temperature min. (dynamic) -25 °C Operating temperature (fixed) 80 °C / 90 °C @ 100	Material wire insulation	
Outer diameter tolerance core insulation ± 5 % Shore hardness wire insulation 70 ± 5 Shore D Ingredient freeness wire insulation lead-free, cadmium-free, CFC-free, halogen-free, silicone-free Amount strands (wire) 42 Diameter of single wires 0,1 mm Conductor crosssection (wire) 0,34 mm² Material conductor wire Stranded copper wire, bare Conductor type (wire) strand class 6 Nominal voltage AC max. 300 V Current load capacity (standard) to DIN VDE 0298-4 Current load capacity (standard) to DIN VDE 0298-4 Current load capacity (wire - wire) 2 kV @ 60 s Power frequency withstand voltage (wire - wire) 2 kV @ 60 s Row iffistand voltage (wire - shield) 2 kV @ 60 s Min. operating temperature (static) -40 °C Max. operating temperature (fixed) 80 °C / 90 °C @ 10000 h Operation Operating temperature (fixed) 80 °C / 90 °C @ 10000 h Operation UV resistance DIN EN ISO 4892-2 A Flame resistance U1 1581 § 1100 FTZ U1 1581 § 1090 IEC 60332-2-2 Chemical resistance Good, application-related testing	Amount wires	
Outer diameter tolerance core insulation ± 5 % Shore hardness wire insulation 70 ± 5 Shore D Ingredient freeness wire insulation lead-free, cadmium-free, CFC-free, halogen-free, silicone-free Amount strands (wire) 42 Diameter of single wires 0,1 mm Conductor crosssection (wire) 0,34 mm² Material conductor wire Stranded copper wire, bare Conductor type (wire) strand class 6 Nominal voltage AC max. 300 V Current load capacity (standard) to DIN VDE 0298-4 Current load capacity (standard) to DIN VDE 0298-4 Current load capacity (wire - wire) 2 kV @ 60 s Power frequency withstand voltage (wire - wire) 2 kV @ 60 s Row iffistand voltage (wire - shield) 2 kV @ 60 s Min. operating temperature (static) -40 °C Max. operating temperature (fixed) 80 °C / 90 °C @ 10000 h Operation Operating temperature (fixed) 80 °C / 90 °C @ 10000 h Operation UV resistance DIN EN ISO 4892-2 A Flame resistance U1 1581 § 1100 FTZ U1 1581 § 1090 IEC 60332-2-2 Chemical resistance Good, application-related testing	Outer diameter insulation	1,25 mm
Ingredient freeness wire insulation lead-free, cadmium-free, CFC-free, halogen-free, silicone-free Amount strands (wire) 42 Diameter of single wires 0,1 mm Conductor crosssection (wire) 0,34 mm² Material conductor wire Stranded copper wire, bare Conductor type (wire) strand class 6 Nominal voltage AC max. 300 V Current load capacity (standard) to DIN VDE 0298-4 Current load capacity (standard) to DIN VDE 0298-4 Current load capacity min. wire 6 A Electrical resistance line constant wire 57 Ω/km @ 20 °C AC withstand voltage (wire - wire) 2 kV @ 60 s Power frequency withstand voltage (wire - lack) 40 °C Max. operating temperature (static) 40 °C Max. operating temperature (static) 40 °C Max. operating temperature (static) 80 °C / 90 °C @ 10000 h Operation UV resistance DIN EN ISO 4892-2 A Flame resistance UL 1581 § 1100 FT2 UL 1581 § 199 IEC 60332-2-2 Chemical resistance Good, application-related testing Gasoline resistance Good, application-related testing Coll resistance (Sood, application-related testing) Ending radius (fixed) 5 x Outer diameter Tavel speed (C-track) 5 Mio. @ 25 °C No. of torsion cycles 2 Mio. Torsion stress ± ± 30 °/m	Outer diameter tolerance core insulation	± 5 %
Amount strands (wire) 42 Diameter of single wires 0,1 mm Conductor crosssection (wire) 0,34 mm² Material conductor wire Stranded copper wire, bare Conductor type (wire) strand class 6 Nominal voltage AC max. 300 V Current load capacity (standard) to DIN VDE 0298-4 Current load capacity min. wire 6 A Electrical resistance line constant wire 57 Ω/km @ 20 °C AC withstand voltage (wire - wire) 2 kV @ 60 s Power frequency withstand voltage (wire - shield) 2 kV @ 60 s AC withstand voltage (wire - shield) 2 kV @ 60 s Min. operating temperature (static) -40 °C Max. operating temperature (fixed) 80 °C / 90 °C @ 10000 h Operation Operating temperature min. (dynamic) -25 °C Operating temperature max. (dynamic) 80 °C / 90 °C @ 10000 h Operation UV resistance DIN EN ISO 4892-2 A Flame resistance U.1 1581 § 1100 FT2 U.1 1581 § 1090 IEC 60332-2-2 chemical resistance Good, application-related testing Gasoline resistance Good, application-related testing Gasoli	Shore hardness wire insulation	70 ± 5 Shore D
Amount strands (wire) 42 Diameter of single wires 0,1 mm Conductor crosssection (wire) 0,34 mm² Material conductor wire Stranded copper wire, bare Conductor type (wire) strand class 6 Nominal voltage AC max. 300 V Current load capacity (standard) to DIN VDE 0298-4 Current load capacity min. wire 6 A Electrical resistance line constant wire 57 Ω/km @ 20 °C AC withstand voltage (wire - wire) 2 kV @ 60 s Power frequency withstand voltage (wire - shield) 2 kV @ 60 s AC withstand voltage (wire - shield) 2 kV @ 60 s Min. operating temperature (static) -40 °C Max. operating temperature (fixed) 80 °C / 90 °C @ 10000 h Operation Operating temperature min. (dynamic) -25 °C Operating temperature max. (dynamic) 80 °C / 90 °C @ 10000 h Operation UV resistance DIN EN ISO 4892-2 A Flame resistance U.1 1581 § 1100 FT2 U.1 1581 § 1090 IEC 60332-2-2 chemical resistance Good, application-related testing Gasoline resistance Good, application-related testing Gasoli	Ingredient freeness wire insulation	lead-free, cadmium-free, CFC-free, halogen-free, silicone-free
Conductor crosssection (wire) 0,34 mm² Material conductor wire Stranded copper wire, bare Conductor type (wire) strand class 6 Nominal voltage AC max. 300 V Current load capacity (standard) to DIN VDE 0298-4 Current load capacity min. wire 6 A Electrical resistance line constant wire 57 Ω/km @ 20 °C AC withstand voltage (wire - wire) 2 kV @ 60 s Power frequency withstand voltage (wire - shield) 2 kV @ 60 s AC withstand voltage (wire - shield) 2 kV @ 60 s Min. operating temperature (static) -40 °C Max. operating temperature (fixed) 80 °C / 90 °C @ 10000 h Operation Operating temperature min. (dynamic) -25 °C Operating temperature max. (dynamic) 80 °C / 90 °C @ 10000 h Operation UV resistance DIN EN ISO 4892-2 A Flame resistance UL 1581 § 1100 FT2 UL 1581 § 1090 IEC 60332-2-2 chemical resistance Good, application-related testing Gasoline resistance Good, application-related testing DIN EN 60811-404 Bending radius (fixed) 5 x Outer diameter Bending radius (dynamic) 10 x Outer diam	Amount strands (wire)	
Conductor crosssection (wire) 0,34 mm² Material conductor wire Stranded copper wire, bare Conductor type (wire) strand class 6 Nominal voltage AC max. 300 V Current load capacity (standard) to DIN VDE 0298-4 Current load capacity min. wire 6 A Electrical resistance line constant wire 57 Ω/km @ 20 °C AC withstand voltage (wire - wire) 2 kV @ 60 s Power frequency withstand voltage (wire - shield) 2 kV @ 60 s AC withstand voltage (wire - shield) 2 kV @ 60 s Min. operating temperature (static) -40 °C Max. operating temperature (fixed) 80 °C / 90 °C @ 10000 h Operation Operating temperature min. (dynamic) -25 °C Operating temperature max. (dynamic) 80 °C / 90 °C @ 10000 h Operation UV resistance DIN EN ISO 4892-2 A Flame resistance UL 1581 § 1100 FT2 UL 1581 § 1090 IEC 60332-2-2 chemical resistance Good, application-related testing Gasoline resistance Good, application-related testing DIN EN 60811-404 Bending radius (fixed) 5 x Outer diameter Bending radius (dynamic) 10 x Outer diam	Diameter of single wires	0.1 mm
Material conductor wire Stranded copper wire, bare Conductor type (wire) strand class 6 Nominal voltage AC max. 300 V Current load capacity (standard) to DIN VDE 0298-4 Current load capacity min. wire 6 A Electrical resistance line constant wire 57 \(\textit{ N/m} \) \(\textit{ m/m} \) 20 °C AC withstand voltage (wire - wire) 2 kV @ 60 s Power frequency withstand voltage (wire - wire) 2 kV @ 60 s AC withstand voltage (wire - shield) 2 kV @ 60 s Min. operating temperature (static) -40 °C Max. operating temperature (fixed) 80 °C / 90 °C @ 10000 h Operation Operating temperature min. (dynamic) -25 °C Operating temperature max. (dynamic) 80 °C / 90 °C @ 10000 h Operation UV resistance DIN EN ISO 4892-2 A Flame resistance UL 1581 § 1100 FT2 UL 1581 § 1090 IEC 60332-2-2 chemical resistance Good, application-related testing Gasoline resistance Good, application-related testing DIN EN 60811-404 Bending radius (fixed) 5 x Outer diameter Bending radius (fixed) 5 x Outer diameter Travel speed (C-track) </td <td></td> <td>·</td>		·
Conductor type (wire) strand class 6 Nominal voltage AC max. 300 V Current load capacity (standard) to DIN VDE 0298-4 Current load capacity min. wire 6 A Electrical resistance line constant wire 57 Ω/km @ 20 °C AC withstand voltage (wire - wire) 2 kV @ 60 s Power frequency withstand voltage (wire - shield) 2 kV @ 60 s AC withstand voltage (wire - shield) 2 kV @ 60 s Min. operating temperature (fixed) 80 °C / 90 °C @ 10000 h Operation Max. operating temperature (fixed) 80 °C / 90 °C @ 10000 h Operation Operating temperature max. (dynamic) -25 °C Operating temperature max. (dynamic) -25 °C Operating temperature max. (dynamic) 80 °C / 90 °C @ 10000 h Operation UV resistance DIN EN ISO 4892-2 A Flame resistance UL 1581 § 1100 FT2 UL 1581 § 1090 IEC 60332-2-2 chemical resistance Good, application-related testing Gasoline resistance Good, application-related testing DIN EN 60811-404 Bending radius (fixed) 5 x Outer diameter Bending radius (dynamic) 10 x Outer diameter Travel speed (C-track)		
Nominal voltage AC max. 300 V Current load capacity (standard) to DIN VDE 0298-4 Current load capacity min. wire 6 A Electrical resistance line constant wire 57 Ω/km @ 20 °C AC withstand voltage (wire - wire) 2 kV @ 60 s Power frequency withstand voltage (wire - shield) 2 kV @ 60 s AC withstand voltage (wire - shield) 2 kV @ 60 s AC withstand voltage (wire - shield) 2 kV @ 60 s Min. operating temperature (static) -40 °C Max. operating temperature (fixed) 80 °C / 90 °C @ 10000 h Operation Operating temperature min. (dynamic) -25 °C Operating temperature max. (dynamic) 80 °C / 90 °C @ 10000 h Operation UV resistance DIN EN ISO 4892-2 A Flame resistance UL 1581 § 1100 FT2 UL 1581 § 1090 IEC 60332-2-2 chemical resistance Good, application-related testing Gasoline resistance Good, application-related testing Oil resistance Good, application-related testing DIN EN 60811-404 Bending radius (fixed) 5 × Outer diameter Bending radius (fixed) 5 × Outer diameter Travel speed (C-track) 5 Mio. @ 25 °C No. of torsion cycles 2 Mio. Torsion stress ± 30 °/m	Conductor type (wire)	······································
Current load capacity (standard) to DIN VDE 0298-4 Current load capacity min. wire 6 A Electrical resistance line constant wire 57 Ω/km @ 20 °C AC withstand voltage (wire - wire) 2 kV @ 60 s Power frequency withstand voltage (wire - jacket) 2 kV @ 60 s AC withstand voltage (wire - shield) 2 kV @ 60 s Min. operating temperature (static) -40 °C Max. operating temperature (sixed) 80 °C / 90 °C @ 10000 h Operation Operating temperature min. (dynamic) -25 °C Operating temperature max. (dynamic) 80 °C / 90 °C @ 10000 h Operation UV resistance DIN EN ISO 4892-2 A Flame resistance UL 1581 § 1100 FT2 UL 1581 § 1090 IEC 60332-2-2 chemical resistance Good, application-related testing Gasoline resistance Good, application-related testing Oil resistance Good, application-related testing DIN EN 60811-404 Bending radius (fixed) 5 x Outer diameter Bending radius (dynamic) 10 x Outer diameter Travel speed (C-track) 5 Mio. @ 25 °C No. of torsion cycles 2 Mio. Torsion stress ± 30 °/m		
Current load capacity min. wire 6 A Electrical resistance line constant wire 57 Ω/km @ 20 °C AC withstand voltage (wire - wire) 2 kV @ 60 s Power frequency withstand voltage (wire - shield) 2 kV @ 60 s AC withstand voltage (wire - shield) 2 kV @ 60 s Min. operating temperature (static) -40 °C Max. operating temperature (fixed) 80 °C / 90 °C @ 10000 h Operation Operating temperature min. (dynamic) -25 °C Operating temperature max. (dynamic) 80 °C / 90 °C @ 10000 h Operation UV resistance DIN EN ISO 4892-2 A Flame resistance UL 1581 § 1100 FT2 UL 1581 § 1090 IEC 60332-2-2 chemical resistance Good, application-related testing Gasoline resistance Good, application-related testing Oil resistance Good, application-related testing DIN EN 60811-404 Bending radius (fixed) 5 x Outer diameter Bending radius (dynamic) 10 x Outer diameter Travel speed (C-track) 5 Mio. @ 25 °C No. of torsion cycles 2 Mio. Torsion stress ± 30 °/m	Current load capacity (standard)	to DIN VDE 0298-4
AC withstand voltage (wire - wire) Power frequency withstand voltage (wire - jacket) AC withstand voltage (wire - shield) AC withstand voltage (wire withstand voltage (withstand vol	Current load capacity min. wire	6 A
Power frequency withstand voltage (wire - jacket) AC withstand voltage (wire - shield) AC withstand voltage (wire withstand) AC withstand voltage (withstand) AC withstand voltage (withstand) AC woll of woll of woll of withstand voltage (withstand) AC withstand voltage (withstand) AC withstand voltage (withstand) AC woll of wol	Electrical resistance line constant wire	57 Ω/km @ 20 °C
Jacket) AC withstand voltage (wire - shield) AC wolt withstand voltage (wire withstand volt	AC withstand voltage (wire - wire)	2 kV @ 60 s
Min. operating temperature (static) Max. operating temperature (fixed) 80 °C / 90 °C @ 10000 h Operation Operating temperature min. (dynamic) -25 °C Operating temperature max. (dynamic) 80 °C / 90 °C @ 10000 h Operation UV resistance DIN EN ISO 4892-2 A Flame resistance UL 1581 § 1100 FT2 UL 1581 § 1090 IEC 60332-2-2 chemical resistance Good, application-related testing Gasoline resistance Good, application-related testing Oil resistance Good, application-related testing DIN EN 60811-404 Bending radius (fixed) 5 x Outer diameter Bending radius (dynamic) 10 x Outer diameter Travel speed (C-track) 5 Mio. @ 25 °C No. of torsion cycles ± 30 °/m	Power frequency withstand voltage (wire - jacket)	2 kV @ 60 s
Max. operating temperature (fixed) 80 °C / 90 °C @ 10000 h Operation Operating temperature min. (dynamic) -25 °C Operating temperature max. (dynamic) 80 °C / 90 °C @ 10000 h Operation UV resistance DIN EN ISO 4892-2 A Flame resistance UL 1581 § 1100 FT2 UL 1581 § 1090 IEC 60332-2-2 chemical resistance Good, application-related testing Gasoline resistance Good, application-related testing Oil resistance Good, application-related testing DIN EN 60811-404 Bending radius (fixed) 5 x Outer diameter Bending radius (dynamic) 10 x Outer diameter Travel speed (C-track) 5 Mio. @ 25 °C No. of torsion cycles ± 30 °/m	AC withstand voltage (wire - shield)	2 kV @ 60 s
Operating temperature min. (dynamic) Operating temperature max. (dynamic) 80 °C / 90 °C @ 10000 h Operation UV resistance DIN EN ISO 4892-2 A Flame resistance UL 1581 § 1100 FT2 UL 1581 § 1090 IEC 60332-2-2 chemical resistance Good, application-related testing Gasoline resistance Good, application-related testing Oil resistance Good, application-related testing DIN EN 60811-404 Bending radius (fixed) 5 x Outer diameter Bending radius (dynamic) 10 x Outer diameter Travel speed (C-track) 5 Mio. @ 25 °C No. of torsion cycles ± 30 °/m	Min. operating temperature (static)	-40 °C
Operating temperature max. (dynamic) 80 °C / 90 °C @ 10000 h Operation UV resistance DIN EN ISO 4892-2 A Flame resistance UL 1581 § 1100 FT2 UL 1581 § 1090 IEC 60332-2-2 chemical resistance Good, application-related testing Gasoline resistance Good, application-related testing Oil resistance Good, application-related testing DIN EN 60811-404 Bending radius (fixed) 5 x Outer diameter Bending radius (dynamic) 10 x Outer diameter Travel speed (C-track) No. of torsion cycles 2 Mio. Torsion stress ± 30 °/m	Max. operating temperature (fixed)	80 °C / 90 °C @ 10000 h Operation
UV resistance DIN EN ISO 4892-2 A Flame resistance UL 1581 § 1100 FT2 UL 1581 § 1090 IEC 60332-2-2 chemical resistance Good, application-related testing Gasoline resistance Good, application-related testing Oil resistance Good, application-related testing Oil resistance Good, application-related testing DIN EN 60811-404 Bending radius (fixed) 5 x Outer diameter Bending radius (dynamic) 10 x Outer diameter Travel speed (C-track) 5 Mio. @ 25 °C No. of torsion cycles 2 Mio. Torsion stress ± 30 °/m	Operating temperature min. (dynamic)	-25 °C
Flame resistance Chemical resistance Good, application-related testing Gasoline resistance Good, application-related testing Oil resistance Good, application-related testing Oil resistance Good, application-related testing DIN EN 60811-404 Bending radius (fixed) 5 x Outer diameter Bending radius (dynamic) 10 x Outer diameter Travel speed (C-track) No. of torsion cycles 2 Mio. Torsion stress ± 30 °/m	Operating temperature max. (dynamic)	80 °C / 90 °C @ 10000 h Operation
chemical resistance Good, application-related testing Gasoline resistance Good, application-related testing Oil resistance Good, application-related testing DIN EN 60811-404 Bending radius (fixed) 5 x Outer diameter Bending radius (dynamic) 10 x Outer diameter Travel speed (C-track) 5 Mio. @ 25 °C No. of torsion cycles 2 Mio. Torsion stress ± 30 °/m	UV resistance	DIN EN ISO 4892-2 A
Gasoline resistance Good, application-related testing Oil resistance Good, application-related testing DIN EN 60811-404 Bending radius (fixed) 5 x Outer diameter Bending radius (dynamic) 10 x Outer diameter Travel speed (C-track) 5 Mio. @ 25 °C No. of torsion cycles 2 Mio. Torsion stress ± 30 °/m	Flame resistance	UL 1581 § 1100 FT2 UL 1581 § 1090 IEC 60332-2-2
Oil resistance Good, application-related testing DIN EN 60811-404 Bending radius (fixed) 5 x Outer diameter Bending radius (dynamic) 10 x Outer diameter Travel speed (C-track) 5 Mio. @ 25 °C No. of torsion cycles 2 Mio. Torsion stress ± 30 °/m	chemical resistance	Good, application-related testing
Bending radius (fixed) 5 x Outer diameter Bending radius (dynamic) 10 x Outer diameter Travel speed (C-track) 5 Mio. @ 25 °C No. of torsion cycles 2 Mio. Torsion stress ± 30 °/m	Gasoline resistance	Good, application-related testing
Bending radius (dynamic) 10 x Outer diameter Travel speed (C-track) 5 Mio. @ 25 °C No. of torsion cycles 2 Mio. Torsion stress ± 30 °/m	Oil resistance	Good, application-related testing DIN EN 60811-404
Travel speed (C-track) 5 Mio. @ 25 °C No. of torsion cycles 2 Mio. Torsion stress ± 30 °/m	Bending radius (fixed)	5 x Outer diameter
No. of torsion cycles 2 Mio. Torsion stress ± 30 °/m	Bending radius (dynamic)	10 x Outer diameter
Torsion stress ± 30 °/m	Travel speed (C-track)	5 Mio. @ 25 °C
	No. of torsion cycles	2 Mio.
Torsion speed 35 cycles/min	Torsion stress	± 30 °/m
	Torsion speed	35 cycles/min