

M12 female 0° A-cod. with cable shielded

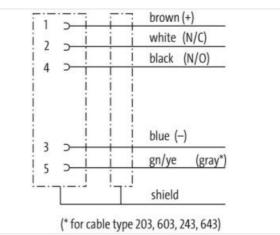
PVC 5x0.34 shielded gy 10m

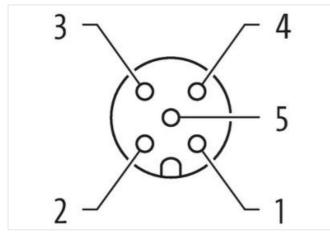
M12, 5-pole Female straight shielded with cable sleeves Plastic housings with good resistance against chemicals and oils. The resistance to aggressive media should be individually tested for your application. Further details on request. Further cable lengths on request.

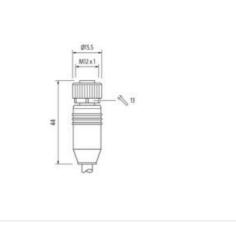
Link to Product

Illustration









Product may differ from Image



Cable length

Side 1

10 m

Tightening torque

The information in this Product-PDF has been compiled with the utmost care. Liability for the correctness completeness and topicality of the information is restricted to gross negligence. Version: 2024-05-07

0,6 Nm

Murrelektronik Ltd. | 5 Albion Street, Pendlebury Industrial Estate, Swinton | Manchester M27 4FG | Fon +44 161 728 3133 | Fax +44 161 728 3130 | shop@murrelektronik.co.uk | shop.murrelektronik.co.uk



Mounting method	inserted, screwed
Family construction form	M12
Thread	M12 x 1
Cable outlet	straight
Coding	Α
Material	PUR
Width across flats	SW13
Degree of protection (EN IEC 60529)	IP65, IP66K, IP67
Side 2	
Stripping length (jacket)	20 mm
Commercial data	
ECLASS-6.0	27279218
ECLASS-7.0	27279218
ECLASS-8.0	27279218
ECLASS-9.0	27060311
ECLASS-10.1	27060311
ECLASS-11.1	27060311
ECLASS-12.0	27060311
ETIM-5.0	EC001855
customs tariff number	85444290
GTIN	4048879199896
Packaging unit	1
Electrical data Supply	
Operating voltage AC max.	60 V
Operating voltage DC max.	60 V
Current operating per contact max.	4 A
Installation Connection	
Stripping length (jacket)	20 mm
Mounting set	M12 x 1
Gender	female
Device protection Electrical	
Additional condition protection degree	inserted, screwed
Pollution Degree	3
Rated surge voltage	1,5 kV
Material group (IEC 60664-1)	1
Mechanical data	
Contour for corrugated hose	without
Mechanical data Material data	
Coating locking	Nickeled
Coating of fitting	nickel plated
Locking material	Zinc die-casting
Material screw connection	Zinc die-casting
Mechanical data Mounting data	
Mounting method	inserted, screwed, Shaking protection
Environmental characteristics Climatic	
Operating temperature min.	-25 °C
Operating temperature max.	85 °C
Additional condition temperature range	depending on cable quality
Important installation notes	
Note on strain relief	Protect the connectors by suitable measures from mechanical loads, e.g. by the usage of cable ties.

The information in this Product-PDF has been compiled with the utmost care. Liability for the correctness completeness and topicality of the information is restricted to gross negligence. Version: 2024-05-07

Murrelektronik Ltd. | 5 Albion Street, Pendlebury Industrial Estate, Swinton | Manchester M27 4FG | Fon +44 161 728 3133 | Fax +44 161 728 3130 | shop@murrelektronik.co.uk | shop.murrelektronik.co.uk



Conformity Product standard DIN EN 61076-2-101 (M12) Installation | Cable Cable identification 348 Jacket Color gray Amount stranding 1 Stranding 5 wires around Core filler twisted Stranding factor min. 75 mm Stranding factor max. 75 mm Cable shielding (type) copper braid, tinned Cable shielding (coverage) 85 % Banding Foil Filler yes wire arrangement brown, black, blue, white, green-yellow Cable weigth 72,05 g/m Material jacket PVC Shore hardness jacket 75 Shore A Freedom from ingredients (jacket) lead-free, cadmium-free, CFC-free Outer-diameter (jacket) 5,9 mm Tolerance outer diameter (sheath) ±5% Material wire insulation PVC Amount wires 5 Outer diameter insulation 1,4 mm Outer diameter tolerance core insulation ±5% Shore hardness wire insulation 85 Shore A Ingredient freeness wire insulation lead-free, CFC-free Amount strands (wire) 42 Diameter of single wires 0.1 mm Conductor crosssection (wire) 0,34 mm² Material conductor wire Stranded copper wire, bare Conductor type (wire) strand class 6 Max. rated voltage (conductor - conductor) 500 V Max. rated voltage (conductor - ground) 300 V Current load capacity (standard) to DIN VDE 0298-4 Current load capacity min. wire 4.8 A Electrical resistance line constant wire 57 Ω/km @ 20 °C AC withstand voltage (wire - wire) 1,5 kV @ 60 s Power frequency withstand voltage (wire -1,5 kV @ 60 s jacket) AC withstand voltage (wire - shield) 1,5 kV @ 60 s -30 °C Min. operating temperature (static) Max. operating temperature (fixed) 80 °C Operating temperature min. (dynamic) -5 °C Operating temperature max. (dynamic) 70 °C Flame resistance UL 1581 § 1100 FT2 | UL 1581 § 1090 | IEC 60332-2-2 chemical resistance Good, application-related testing Gasoline resistance Good, application-related testing

The information in this Product-PDF has been compiled with the utmost care.

Oil resistance

Bending radius (dynamic)

Liability for the correctness completeness and topicality of the information is restricted to gross negligence. Version: 2024-05-07

Murrelektronik Ltd. | 5 Albion Street, Pendlebury Industrial Estate, Swinton | Manchester M27 4FG | Fon +44 161 728 3133 | Fax +44 161 728 3130 | shop@murrelektronik.co.uk | shop.murrelektronik.co.uk

15 x Outer diameter

Good, application-related testing | DIN EN 60811-404

Note on bending radius

Attention: Observe the permissible bending radii when laying cables, as the IP protection class can be endangered by excessive bending forces.