

M12 female 90° A-cod. with cable shielded

PUR 5x0.34 shielded gy 1m

Female 90° M12, 5-pole shielded

with cable sleeves

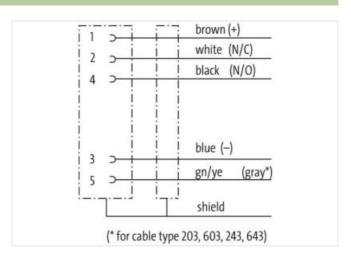
Plastic housings with good resistance against chemicals and oils.

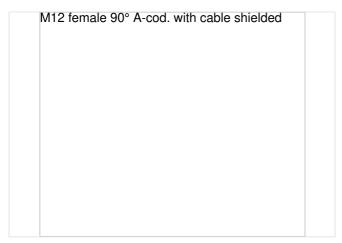
The resistance to aggressive media should be individually tested for your application. Further details on request. Further cable lengths on request.

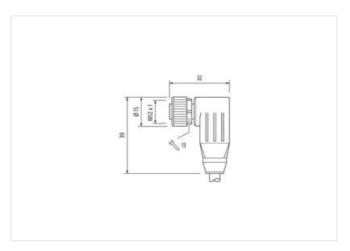
Link to Product

Illustration









Product may differ from Image











Cable length

1 m

Side 1

Tightening torque

0,6 Nm



Mounting method	inserted, screwed
Coating contact	gold plated
Family construction form	M12
Thread	M12 x 1
Coding	A
Material contact	Copper alloy
Material	PUR
No. of poles	5
Width across flats	SW13
Degree of protection (EN IEC 60529)	IP65, IP66K, IP67
Side 2	
Stripping length (jacket)	20 mm
Coating contact	gold plated
-	goid plated
Commercial data	
ECLASS-6.0	27279218
ECLASS-7.0	27279218
ECLASS-8.0	27279218
ECLASS-9.0	27060311
ECLASS-10.1	27060311
ECLASS-11.1	27060311
ECLASS-12.0	27060311
ETIM-5.0	EC001855
customs tariff number	85444290
GTIN	4048879768368
Packaging unit	1
Electrical data Supply	
Operating voltage AC max.	60 V
Operating voltage DC max.	60 V
Current operating per contact max.	4 A
Diagnostics	
Status indication LED	200
	no
Installation Connection	
Stripping length (jacket)	20 mm
Mounting set	M12 x 1
Device protection Electrical	
Additional condition protection degree	inserted, screwed
Pollution Degree	3
Rated surge voltage	1,5 kV
Material group (IEC 60664-1)	1,5
Mechanical data	
Contour for corrugated hose	without
Mechanical data Material data	
Coating locking	Nickeled
Coating of fitting	nickel plated
Material gasket	FKM
Locking material	Zinc die-casting
Material screw connection	Zinc die-casting

Environmental characteristics | Climatic

Mechanical data | Mounting data

Mounting method

The information in this Product-PDF has been compiled with the utmost care. Liability for the correctness completeness and topicality of the information is restricted to gross negligence. Version: 2024-05-17

inserted, screwed, Shaking protection



stay connected

Operating temperature min.	-25 °C	
Operating temperature max.	85 °C	
Additional condition temperature range	depending on cable quality	
Important installation notes		
Note on strain relief	Protect the connectors by suitable measures from mechanical loads, e.g. by the usage of cable ties.	
Note on bending radius	Attention: Observe the permissible bending radii when laying cables, as the IP protection class can be endangered by excessive bending forces.	
Conformity		
Product standard	DIN EN 61076-2-101 (M12)	
Installation Cable		
·	0.40	
Cable identification	349 Grav	
Jacket Color	gray	
Amount stranding	1 5 wires around Core filler twisted	
Stranding Coble chielding (type)	copper braid, tinned	
Cable shielding (type) Cable shielding (coverage)	copper oraid, tinned	
Banding	Fleece, Foil	
Filler	yes	
wire arrangement	brown, black, blue, white, green-yellow	
Cable weigth	59,4 g/m	
Material jacket	PUR	
Shore hardness jacket	85 ± 5 Shore A	
Freedom from ingredients (jacket)	lead-free, cadmium-free, CFC-free, halogen-free	
Outer-diameter (jacket)	5,9 mm	
Tolerance outer diameter (sheath)	±5%	
Material inner jacket	PVC	
Color (inner jacket)	gray	
Material wire insulation	PVC	
Amount wires	5	
Outer diameter insulation	1,45 mm	
Outer diameter tolerance core insulation	± 5 %	
Shore hardness wire insulation	85 ± 5 Shore A	
Material properties wire insulation	good machinability	
Ingredient freeness wire insulation	lead-free, cadmium-free, CFC-free, silicone-free	
Amount strands (wire)	42	
Diameter of single wires	0,1 mm	
Conductor crosssection (wire)	0,34 mm²	
Material conductor wire	Stranded copper wire, bare	
Conductor type (wire)	strand class 6	
Traversing distance (C-track)	5 m @ 25 °C	
Max. rated voltage (conductor - conductor)	350 V	
Max. rated voltage (conductor - ground)	300 V	
Current load capacity (standard)	to DIN VDE 0298-4	
Current load capacity min. wire	4,5 A	
Electrical resistance line constant wire	57 Ω/km @ 20 °C	
AC withstand voltage (wire - wire)	2 kV @ 60 s	
Power frequency withstand voltage (wire - jacket)	2 kV @ 60 s	
AC withstand voltage (wire - shield)	1,5 kV @ 60 s	
Min. operating temperature (static)	-40 °C	
Max. operating temperature (fixed)	80 °C	
Operating temperature min. (dynamic)	-5 °C	
Operating temperature max. (dynamic)	70 °C	
Flame resistance	IEC 60332-2-2 UL 1581 § 1090 UL 1581 § 1100 FT2	

The information in this Product-PDF has been compiled with the utmost care. Liability for the correctness completeness and topicality of the information is restricted to gross negligence. Version: 2024-05-17



chemical resistance	Good, application-related testing	
Gasoline resistance	Good, application-related testing	
Oil resistance	DIN EN 60811-404 Good, application-related testing	
Bending radius (fixed)	10 x Outer diameter	
Bending radius (dynamic)	15 x Outer diameter	
Travel speed (C-track)	0.1 Mio. @ 25 °C	