


M12 female 90° A-cod. with cable shielded

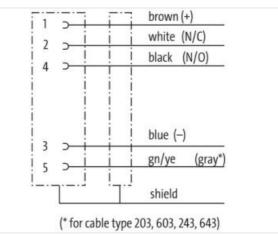
PUR 5x0.34 shielded bk UL/CSA+drag ch. 15m

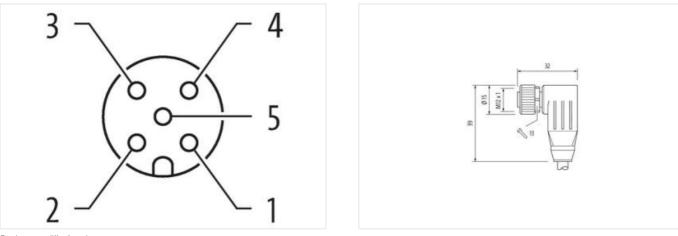
Female 90° M12, 5-pole shielded with cable sleeves Plastic housings with good resistance against chemicals and oils. The resistance to aggressive media should be individually tested for your application. Further details on request. Further cable lengths on request.

Link to Product

Illustration







Product may differ from Image



Cable length

Side 1

Tightening torque

The information in this Product-PDF has been compiled with the utmost care. Liability for the correctness completeness and topicality of the information is restricted to gross negligence. Version: 2024-04-30

15 m

0,6 Nm



blated x 1 er alloy a er alloy a a a a a a a a a a a a a a a a a a a
x 1 er alloy 3 IP66K, IP67 m olated 9218 9218 9218 9218 9218 9218 0311 0311 0311
er alloy 3 IP66K, IP67 m bolated 9218 9218 9218 9218 0311 0311 0311 0311 0311
3 IP66K, IP67 m olated 9218 9218 9218 9218 0311 0311 0311 0311
3 IP66K, IP67 m olated 9218 9218 9218 9218 0311 0311 0311 0311
IP66K, IP67 m polated 9218 9218 9218 9218 0311 0311 0311 0311 0311
IP66K, IP67 m polated 9218 9218 9218 9218 0311 0311 0311 0311 0311
IP66K, IP67 m polated 9218 9218 9218 9218 0311 0311 0311 0311 0311
m plated 9218 9218 9218 9218 0311 0311 0311 0311 0311
blated 9218 9218 9218 0311 0311 0311 0311 0311 0311 0311 0311 0311 0311 0311 0311
blated 9218 9218 9218 0311 0311 0311 0311 0311 0311 0311 0311 0311 0311 0311 0311
9218 9218 9218 0311 0311 0311 0311 0311 0311
9218 9218 9218 0311 0311 0311 0311 0311 0311
9218 9218 0311 0311 0311 0311 0311 0311 11855
9218 9218 0311 0311 0311 0311 0311 0311 11855
9218 0311 0311 0311 0311 0311 0311 0315
0311 0311 0311 0311 0311 11855
0311 0311 0311 0311 11855
0311 0311 11855
0311 11855
11855
4290
879465243
m
x 1
ted, screwed
V
ut
led
l plated
die-casting

The information in this Product-PDF has been compiled with the utmost care. Liability for the correctness completeness and topicality of the information is restricted to gross negligence. Version: 2024-04-30



Mounting method	inserted, screwed, Shaking protection
Environmental characteristics Climatic	
Operating temperature min.	-25 °C
Operating temperature max.	85 °C
Additional condition temperature range	depending on cable quality
Important installation notes	
Note on strain relief	Protect the connectors by suitable measures from mechanical loads, e.g. by the usage of cable ties.
	Attention: Observe the permissible bending radii when laying cables, as the IP protection class can be
Note on bending radius	endangered by excessive bending forces.
Conformity	
Product standard	DIN EN 61076-2-101 (M12)
Installation Cable	
Cable identification	643
Cable Type	3
Jacket Color	black
Type of Certificate	cURus
Amount stranding	1
Stranding	5 wires around Core filler twisted
Cable shielding (type)	copper braid, tinned
Cable shielding (coverage)	80 %
Banding	Fleece, Foil
Filler	yes
wire arrangement	brown, black, blue, white, gray
Cable weigth	57,2 g/m
Material jacket	PUR
Shore hardness jacket	90 ± 5 Shore A
Freedom from ingredients (jacket)	lead-free, cadmium-free, CFC-free, halogen-free, silicone-free
Outer-diameter (jacket)	5,6 mm
Tolerance outer diameter (sheath)	±5%
Material wire insulation	PP
Amount wires	5
Outer diameter insulation	1,25 mm
Outer diameter tolerance core insulation	±5%
Shore hardness wire insulation	70 ± 5 Shore D
Ingredient freeness wire insulation	lead-free, cadmium-free, CFC-free, halogen-free, silicone-free
Amount strands (wire)	42
Diameter of single wires	0,1 mm
Conductor crosssection (wire)	0,34 mm ²
Material conductor wire	Stranded copper wire, bare
Conductor type (wire)	strand class 6
Traversing distance (C-track)	5 m @ 25 °C horizontal
Current load capacity (standard)	to DIN VDE 0298-4
Current load capacity min. wire	4,5 A
Electrical resistance line constant wire	57 Ω/km @ 20 °C
Nominal voltage power AC max.	300 V
AC withstand voltage power (wire - shield)	2 kV @ 60 s
Power frequency withstand voltage power (wire - jacket)	2 kV @ 60 s
AC withstand voltage power (wire - wire)	2 kV @ 60 s
Min. operating temperature (static)	-40 °C
Max. operating temperature (fixed)	80 °C / 90 °C @ 10000 h Operation
Operating temperature min. (dynamic)	-25 °C
Operating temperature max. (dynamic)	80 °C / 90 °C @ 10000 h Operation
nation in this Product-PDF has been compiled with the	utmost care

The information in this Product-PDF has been compiled with the utmost care. Liability for the correctness completeness and topicality of the information is restricted to gross negligence. Version: 2024-04-30



UV resistance	DIN EN ISO 4892-2 A
Flame resistance	UL 1581 § 1100 FT2 IEC 60332-2-2 UL 1581 § 1090
chemical resistance	Good, application-related testing
Gasoline resistance	Good, application-related testing
Oil resistance	DIN EN 60811-404 Good, application-related testing
No. of bending cycles (C-track)	5 Mio. @ 25 °C
Bending radius (fixed)	5 x Outer diameter
Bending radius (dynamic)	10 x Outer diameter
No. of torsion cycles	2 Mio.
Torsion speed	35 cycles/min
Torsion stress	± 30 °/m

The information in this Product-PDF has been compiled with the utmost care. Liability for the correctness completeness and topicality of the information is restricted to gross negligence. Version: 2024-04-30