

M12 female 90° A-cod. with cable shielded

PUR 5x0.34 shielded bk UL/CSA+drag ch. 50m

Female 90° M12, 5-pole shielded

with cable sleeves

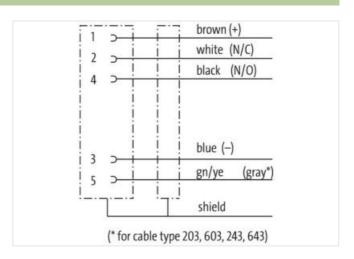
Plastic housings with good resistance against chemicals and oils.

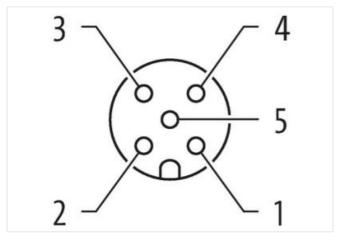
The resistance to aggressive media should be individually tested for your application. Further details on request. Further cable lengths on request.

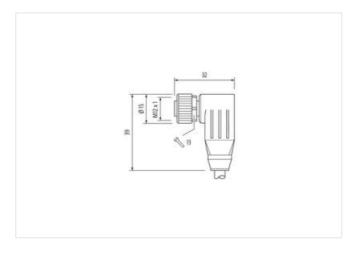
Link to Product

Illustration









Product may differ from Image













Cable length

50 m

Side 1

Tightening torque

0,6 Nm

The information in this Product-PDF has been compiled with the utmost care.

Liability for the correctness completeness and topicality of the information is restricted to gross negligence. Version: 2024-05-09



stay connected

| Mounting method | inserted, screwed |
|--|-----------------------|
| Coating contact | gold plated |
| Family construction form | M12 |
| Thread | M12 x 1 |
| Coding | Α |
| Material contact | Copper alloy |
| Material | PUR |
| No. of poles | 5 |
| Width across flats | SW13 |
| Degree of protection (EN IEC 60529) | IP65, IP66K, IP67 |
| Side 2 | 11 00, 11 00.1, 11 07 |
| Stripping length (jacket) | 20 mm |
| Coating contact | gold plated |
| | goid plated |
| Commercial data | |
| ECLASS-6.0 | 27279218 |
| ECLASS-7.0 | 27279218 |
| ECLASS-8.0 | 27279218 |
| ECLASS-9.0 | 27060311 |
| ECLASS-10.1 | 27060311 |
| ECLASS-11.1 | 27060311 |
| ECLASS-12.0 | 27060311 |
| ETIM-5.0 | EC001855 |
| customs tariff number | 85444290 |
| GTIN | 4048879645843 |
| Packaging unit | 1 |
| Electrical data Supply | |
| Operating voltage AC max. | 60 V |
| Operating voltage DC max. | 60 V |
| Operating voltage AC (UL-listed) | 30 V |
| Operating voltage DC (UL-listed) | 30 V |
| Current operating per contact max. | 4 A |
| Diagnostics | |
| Status indication LED | no |
| Installation Connection | |
| Stripping length (jacket) | 20 mm |
| Mounting set | M12 x 1 |
| Device protection Electrical | |
| Additional condition protection degree | inserted, screwed |
| Pollution Degree | 3 |
| Rated surge voltage | 1,5 kV |
| Material group (IEC 60664-1) | I |
| Mechanical data | |
| Contour for corrugated hose | without |
| Mechanical data Material data | |
| Coating locking | Nickeled |
| Coating of fitting | nickel plated |
| Material gasket | FKM |
| Locking material | Zinc die-casting |
| Material screw connection | Zinc die-casting |
| | |



stay connected

| Mounting method | inserted, screwed, Shaking protection | |
|--|--|--|
| Environmental characteristics Climatic | | |
| Operating temperature min. | -25 °C | |
| Operating temperature max. | 85 °C | |
| Additional condition temperature range | depending on cable quality | |
| Important installation notes | | |
| Note on strain relief | Protect the connectors by suitable measures from mechanical loads, e.g. by the usage of cable ties. | |
| Note on bending radius | Attention: Observe the permissible bending radii when laying cables, as the IP protection class can be endangered by excessive bending forces. | |
| Conformity | | |
| Product standard | DIN EN 61076-2-101 (M12) | |
| | 5.1. 2.1. 010. 0 2 . 10.1 (2) | |
| Installation Cable | | |
| Cable identification | 643 | |
| Cable Type | 3 | |
| Jacket Color | black | |
| Type of Certificate | cURus | |
| Amount stranding | 1 | |
| Stranding | 5 wires around Core filler twisted | |
| Cable shielding (type) | copper braid, tinned | |
| Cable shielding (coverage) | 80 % | |
| Banding | Fleece, Foil | |
| Filler | yes | |
| vire arrangement | brown, black, blue, white, gray | |
| raversing distance (C-track) | 5 m @ 25 °C horizontal | |
| Cable weigth | 57,2 g/m | |
| Material jacket | PUR | |
| Shore hardness jacket | 90 ± 5 Shore A | |
| reedom from ingredients (jacket) | lead-free, cadmium-free, CFC-free, halogen-free, silicone-free | |
| Outer-diameter (jacket) | 5,6 mm | |
| Tolerance outer diameter (sheath) | ± 5 % | |
| Material wire insulation | PP | |
| Amount wires | 5 | |
| Outer diameter insulation | 1,25 mm | |
| Outer diameter tolerance core insulation | ± 5 % | |
| Shore hardness wire insulation | 70 ± 5 Shore D | |
| ngredient freeness wire insulation | lead-free, cadmium-free, CFC-free, halogen-free, silicone-free | |
| Amount strands (wire) | 42 | |
| Diameter of single wires | 0,1 mm | |
| Conductor crosssection (wire) | 0,34 mm² | |
| Material conductor wire | Stranded copper wire, bare | |
| Conductor type (wire) | strand class 6 | |
| Nominal voltage AC max. | 300 V | |
| Current load capacity (standard) | to DIN VDE 0298-4 | |
| Current load capacity min. wire | 4,5 A | |
| Electrical resistance line constant wire | 57 Ω/km @ 20 °C | |
| AC withstand voltage (wire - wire) | 2 kV @ 60 s | |
| Power frequency withstand voltage (wire - acket) | 2 kV @ 60 s | |
| AC withstand voltage (wire - shield) | 2 kV @ 60 s | |
| Min. operating temperature (static) | -40 °C | |
| Max. operating temperature (fixed) | 80 °C / 90 °C @ 10000 h Operation | |
| Operating temperature min. (dynamic) | -25 °C | |
| Operating temperature max. (dynamic) | 80 °C / 90 °C @ 10000 h Operation | |



| UV resistance | DIN EN ISO 4892-2 A |
|--------------------------|--|
| Flame resistance | UL 1581 § 1100 FT2 IEC 60332-2-2 UL 1581 § 1090 |
| chemical resistance | Good, application-related testing |
| Gasoline resistance | Good, application-related testing |
| Oil resistance | DIN EN 60811-404 Good, application-related testing |
| Bending radius (fixed) | 5 x Outer diameter |
| Bending radius (dynamic) | 10 x Outer diameter |
| Travel speed (C-track) | 5 Mio. @ 25 °C |
| No. of torsion cycles | 2 Mio. |
| Torsion stress | ± 30 °/m |
| Torsion speed | 35 cycles/min |