

M12 female 0° B-cod. with cable shielded

PUR AWG24+22 shielded bu UL/CSA+drag ch. 30m

Female straight

M12, 4-pole

B-coded

shielded


Plastic housings with good resistance against chemicals and oils.

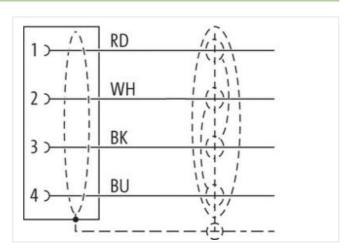
The resistance to aggressive media should be individually tested for your application. Further details on request.

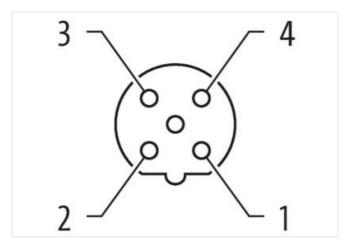
Further cable lengths on request.

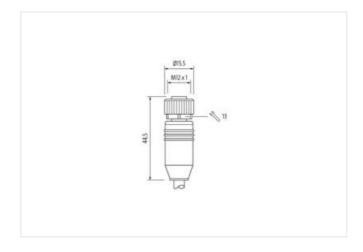
Link to Product

Illustration









Product may differ from Image













Cable length

30 m

Side 1

Tightening torque

0,6 Nm

The information in this Product-PDF has been compiled with the utmost care.

Liability for the correctness completeness and topicality of the information is restricted to gross negligence. Version: 2024-05-17



stay connected

Mounting method	inserted, screwed
Family construction form	M12
Thread	M12 x 1
Coding	В
Material	PUR
No. of poles	4
Width across flats	SW13
Degree of protection (EN IEC 60529)	IP67
Commercial data	
ECLASS-6.0	27061801
ECLASS-6.1	27060307
ECLASS-7.0	27060307
ECLASS-8.0	27060307
ECLASS-9.0	27060307
ECLASS-10.1	27060307
ECLASS-11.1	27060307
ECLASS-12.0	27060307
ETIM-5.0	EC001855
customs tariff number	85444290
GTIN	4065909081150
Packaging unit	1
Electrical data Supply	
Operating voltage AC max.	60 V
Operating voltage DC max.	60 V
Operating voltage AC (UL-listed)	30 V
Operating voltage DC (UL-listed)	30 V
Current operating per contact max.	4 A
Installation Connection	
Mounting set	M12 x 1
Device protection Electrical	
Additional condition protection degree	inserted, screwed
Pollution Degree	3
Rated surge voltage	1,5 kV
Material group (IEC 60664-1)	
Mechanical data	
	u
Contour for corrugated hose	without
Mechanical data Material data	
Coating locking	Nickeled
Coating of fitting	nickel plated
Locking material	Zinc die-casting
Material screw connection	Zinc die-casting
Mechanical data Mounting data	
Mounting method	inserted, screwed, Shaking protection
Environmental characteristics Climatic	
Operating temperature min.	-25 °C
Operating temperature max.	85 °C
Additional condition temperature range	depending on cable quality
Important installation notes	
Note on strain relief	Protect the connectors by suitable measures from mechanical loads, e.g. by the usage of cable ties.
	Attention: Observe the permissible bending radii when laying cables, as the IP protection class can be
Note on bending radius	endangered by excessive bending forces.

The information in this Product-PDF has been compiled with the utmost care. Liability for the correctness completeness and topicality of the information is restricted to gross negligence. Version: 2024-05-17



stay connected

Conformity	
Product standard	DIN EN 61076-2-101 (M12)
Installation Cable	
Cable identification	834
Jacket Color	blue
	cURus
Type of Certificate	1
Amount stranding	
Stranding	2 wires twisted
Amount stranding (type 2)	
Stranding (type 2)	2 Stranded joints twisted
Cable shielding (type)	copper braid, tinned
Cable shielding (coverage)	65 %
Banding	Foil
Drain wire (cross-section)	22 AWG
wire arrangement	(white, blue), (black, red)
Cable weigth	63,12 g/m
Material jacket	PUR
Shore hardness jacket	90 ± 5 Shore A
Freedom from ingredients (jacket)	lead-free, cadmium-free, CFC-free, halogen-free, silicone-free
Outer-diameter (jacket)	6,9 mm
Tolerance outer diameter (sheath)	±5%
Material wire insulation	PE
Amount wires	2
Outer diameter insulation	2,1 mm
Outer diameter tolerance core insulation	±5%
Shore hardness wire insulation	64 ± 5 Shore D
Ingredient freeness wire insulation	lead-free, CFC-free, halogen-free
Amount strands (wire)	19
Diameter of single wires	24 AWG
Conductor crosssection (wire)	24 AWG
	217.00
Drain wire (cross-section)	22 AWG
Drain wire (cross-section) Material conductor wire	
	22 AWG
Material conductor wire	22 AWG copper stranded wire, tinned
Material conductor wire Electrical function wire	22 AWG copper stranded wire, tinned Data
Material conductor wire Electrical function wire Material wire insulation (Data)	22 AWG copper stranded wire, tinned Data PE
Material conductor wire Electrical function wire Material wire insulation (Data) Outer diameter wire insulation (Data)	22 AWG copper stranded wire, tinned Data PE 1,5 mm
Material conductor wire Electrical function wire Material wire insulation (Data) Outer diameter wire insulation (Data) Tolerance outer diameter wire insulation (data)	22 AWG copper stranded wire, tinned Data PE 1,5 mm ± 53 %
Material conductor wire Electrical function wire Material wire insulation (Data) Outer diameter wire insulation (Data) Tolerance outer diameter wire insulation (data) Ingredient freeness wire insulation (Data)	22 AWG copper stranded wire, tinned Data PE 1,5 mm ± 53 % lead-free, CFC-free, halogen-free
Material conductor wire Electrical function wire Material wire insulation (Data) Outer diameter wire insulation (Data) Tolerance outer diameter wire insulation (data) Ingredient freeness wire insulation (Data) Amount wires (Data)	22 AWG copper stranded wire, tinned Data PE 1,5 mm ± 53 % lead-free, CFC-free, halogen-free 2
Material conductor wire Electrical function wire Material wire insulation (Data) Outer diameter wire insulation (Data) Tolerance outer diameter wire insulation (data) Ingredient freeness wire insulation (Data) Amount wires (Data) Amount strands wire (Data)	22 AWG copper stranded wire, tinned Data PE 1,5 mm ± 53 % lead-free, CFC-free, halogen-free 2
Material conductor wire Electrical function wire Material wire insulation (Data) Outer diameter wire insulation (Data) Tolerance outer diameter wire insulation (data) Ingredient freeness wire insulation (Data) Amount wires (Data) Amount strands wire (Data) Diameter of single wires (Data)	22 AWG copper stranded wire, tinned Data PE 1,5 mm ± 53 % lead-free, CFC-free, halogen-free 2 19 22 AWG
Material conductor wire Electrical function wire Material wire insulation (Data) Outer diameter wire insulation (Data) Tolerance outer diameter wire insulation (data) Ingredient freeness wire insulation (Data) Amount wires (Data) Amount strands wire (Data) Diameter of single wires (Data) Conductor crosssection wire (Data)	22 AWG copper stranded wire, tinned Data PE 1,5 mm ± 53 % lead-free, CFC-free, halogen-free 2 19 22 AWG 22 AWG
Material conductor wire Electrical function wire Material wire insulation (Data) Outer diameter wire insulation (Data) Tolerance outer diameter wire insulation (Data) Ingredient freeness wire insulation (Data) Amount wires (Data) Amount strands wire (Data) Diameter of single wires (Data) Conductor crosssection wire (Data) Material conductor wire (Data) Electrical function wire (data)	22 AWG copper stranded wire, tinned Data PE 1,5 mm ± 53 % lead-free, CFC-free, halogen-free 2 19 22 AWG 22 AWG copper stranded wire, tinned
Material conductor wire Electrical function wire Material wire insulation (Data) Outer diameter wire insulation (Data) Tolerance outer diameter wire insulation (data) Ingredient freeness wire insulation (Data) Amount wires (Data) Amount strands wire (Data) Diameter of single wires (Data) Conductor crosssection wire (Data) Material conductor wire (Data) Electrical function wire (data) Traversing distance (C-track)	22 AWG copper stranded wire, tinned Data PE 1,5 mm ± 53 % lead-free, CFC-free, halogen-free 2 19 22 AWG 22 AWG copper stranded wire, tinned Power
Material conductor wire Electrical function wire Material wire insulation (Data) Outer diameter wire insulation (Data) Tolerance outer diameter wire insulation (data) Ingredient freeness wire insulation (Data) Amount wires (Data) Amount strands wire (Data) Diameter of single wires (Data) Conductor crosssection wire (Data) Material conductor wire (Data) Electrical function wire (data) Traversing distance (C-track) Nominal voltage AC max.	22 AWG copper stranded wire, tinned Data PE 1,5 mm ± 53 % lead-free, CFC-free, halogen-free 2 19 22 AWG 22 AWG copper stranded wire, tinned Power 5 m
Material conductor wire Electrical function wire Material wire insulation (Data) Outer diameter wire insulation (Data) Tolerance outer diameter wire insulation (data) Ingredient freeness wire insulation (Data) Amount wires (Data) Amount strands wire (Data) Diameter of single wires (Data) Conductor crosssection wire (Data) Material conductor wire (Data) Electrical function wire (data) Traversing distance (C-track) Nominal voltage AC max. Current load capacity (standard)	22 AWG copper stranded wire, tinned Data PE 1,5 mm ± 53 % lead-free, CFC-free, halogen-free 2 19 22 AWG 22 AWG copper stranded wire, tinned Power 5 m 300 V to DIN VDE 0298-4
Material conductor wire Electrical function wire Material wire insulation (Data) Outer diameter wire insulation (Data) Tolerance outer diameter wire insulation (data) Ingredient freeness wire insulation (Data) Amount wires (Data) Amount strands wire (Data) Diameter of single wires (Data) Conductor crosssection wire (Data) Material conductor wire (Data) Electrical function wire (data) Traversing distance (C-track) Nominal voltage AC max. Current load capacity (standard) Current load capacity min. wire	copper stranded wire, tinned Data PE 1,5 mm ± 53 % lead-free, CFC-free, halogen-free 2 19 22 AWG 22 AWG 22 AWG copper stranded wire, tinned Power 5 m 300 V to DIN VDE 0298-4 4,5 A
Material conductor wire Electrical function wire Material wire insulation (Data) Outer diameter wire insulation (Data) Tolerance outer diameter wire insulation (Data) Ingredient freeness wire insulation (Data) Amount wires (Data) Amount strands wire (Data) Diameter of single wires (Data) Conductor crosssection wire (Data) Material conductor wire (Data) Electrical function wire (data) Traversing distance (C-track) Nominal voltage AC max. Current load capacity (standard) Current load capacity min. wire Current load capacity min. Wire (Data)	22 AWG copper stranded wire, tinned Data PE 1,5 mm ± 53 % lead-free, CFC-free, halogen-free 2 19 22 AWG 22 AWG copper stranded wire, tinned Power 5 m 300 V to DIN VDE 0298-4 4,5 A 6 A
Material conductor wire Electrical function wire Material wire insulation (Data) Outer diameter wire insulation (Data) Tolerance outer diameter wire insulation (Data) Ingredient freeness wire insulation (Data) Amount wires (Data) Amount strands wire (Data) Diameter of single wires (Data) Conductor crosssection wire (Data) Material conductor wire (Data) Electrical function wire (data) Traversing distance (C-track) Nominal voltage AC max. Current load capacity (standard) Current load capacity min. wire Current load capacity min. Wire (Data) Electrical function wire	22 AWG copper stranded wire, tinned Data PE 1,5 mm ± 53 % lead-free, CFC-free, halogen-free 2 19 22 AWG 22 AWG copper stranded wire, tinned Power 5 m 300 V to DIN VDE 0298-4 4,5 A 6 A Data
Material conductor wire Electrical function wire Material wire insulation (Data) Outer diameter wire insulation (Data) Tolerance outer diameter wire insulation (data) Ingredient freeness wire insulation (Data) Amount wires (Data) Amount strands wire (Data) Diameter of single wires (Data) Conductor crosssection wire (Data) Material conductor wire (Data) Electrical function wire (data) Traversing distance (C-track) Nominal voltage AC max. Current load capacity (standard) Current load capacity min. wire Current load capacity min. Wire (Data) Electrical function wire (data)	22 AWG Copper stranded wire, tinned Data PE 1,5 mm ± 53 % lead-free, CFC-free, halogen-free 2 19 22 AWG 22 AWG Copper stranded wire, tinned Power 5 m 300 V to DIN VDE 0298-4 4,5 A 6 A Data Power
Material conductor wire Electrical function wire Material wire insulation (Data) Outer diameter wire insulation (Data) Tolerance outer diameter wire insulation (data) Ingredient freeness wire insulation (Data) Amount wires (Data) Amount strands wire (Data) Diameter of single wires (Data) Conductor crosssection wire (Data) Material conductor wire (Data) Electrical function wire (data) Traversing distance (C-track) Nominal voltage AC max. Current load capacity (standard) Current load capacity min. wire Current load capacity min. Wire (Data) Electrical function wire Electrical function wire (data) Characteristic impedance	22 AWG copper stranded wire, tinned Data PE 1,5 mm ± 53 % lead-free, CFC-free, halogen-free 2 19 22 AWG 22 AWG copper stranded wire, tinned Power 5 m 300 V to DIN VDE 0298-4 4,5 A 6 A Data Power 120 Ω ± 10 % @ 1 MHz
Material conductor wire Electrical function wire Material wire insulation (Data) Outer diameter wire insulation (Data) Tolerance outer diameter wire insulation (Data) Ingredient freeness wire insulation (Data) Amount wires (Data) Amount strands wire (Data) Diameter of single wires (Data) Conductor crosssection wire (Data) Material conductor wire (Data) Electrical function wire (data) Traversing distance (C-track) Nominal voltage AC max. Current load capacity (standard) Current load capacity min. wire Current load capacity min. Wire (Data) Electrical function wire Electrical function wire (data)	22 AWG Copper stranded wire, tinned Data PE 1,5 mm ± 53 % lead-free, CFC-free, halogen-free 2 19 22 AWG 22 AWG Copper stranded wire, tinned Power 5 m 300 V to DIN VDE 0298-4 4,5 A 6 A Data Power

The information in this Product-PDF has been compiled with the utmost care. Liability for the correctness completeness and topicality of the information is restricted to gross negligence. Version: 2024-05-17



AC withstand voltage (wire - wire)	2 kV @ 60 s
Electric capacitance	40000 pF/km
AC withstand voltage (wire - shield)	2 kV @ 60 s
Min. operating temperature (static)	-40 °C
Max. operating temperature (fixed)	80 °C
Operating temperature min. (dynamic)	-30 °C
Operating temperature max. (dynamic)	70 °C
Flame resistance	UL 1581 § 1100 FT2 UL 1581 § 1090 IEC 60332-2-2
chemical resistance	Good, application-related testing
Gasoline resistance	Good, application-related testing
Oil resistance	Good, application-related testing DIN EN 60811-404
Bending radius (installation)	x Outer diameter
Bending radius (fixed)	6 x Outer diameter
Bending radius (dynamic)	10 x Outer diameter
Travel speed (C-track)	1 Mio.
No. of torsion cycles	2 Mio.
Torsion stress	± 30 °/m
Torsion speed	35 cycles/min