

## M12 female recept. D-cod. shielded rear

PUR 1x4xAWG22 shielded gn UL/CSA 0.5m

**Ethernet CAT5** Flange female M12, 4-pole D-coded shielded


Rear mounting

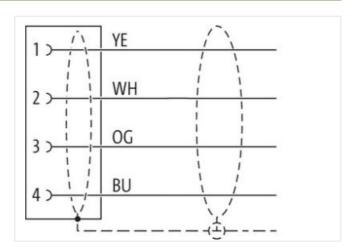
Further cable lengths on request.

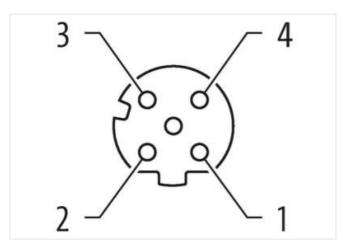
The resistance to aggressive media should be individually tested for your application. Further details on request.

## **Link to Product**

## Illustration







Product may differ from Image









Cable length

0,5 m

Side 1



stay connected

Tightening torque	0,6 Nm
Mounting method	inserted, screwed
Family construction form	M12
Thread	M12 x 1
Coding	D
Material	Brass
Degree of protection (EN IEC 60529)	IP67
Commercial data	
ECLASS-6.0	27279220
ECLASS-6.1	27279220
ECLASS-7.0	27440103
ECLASS-8.0	27440103
ECLASS-9.0	27440103
ECLASS-10.1	27440103
ECLASS-11.1	27440103
ECLASS-12.0	27440103
ETIM-5.0	EC001855
customs tariff number	85444290
GTIN	4048879606998
Packaging unit	1
Electrical data   Supply	
Operating voltage DC max.	60 V
Current operating per contact max.	1,5 A
Industrial communication	
Transfer parameters	CAT5, Class D (ISO/IEC 11801:2002), (EN 50173-1)
Data transmission rate max.	100 MBit/s
Industrial communication   Ethernet fur	nctionality
duplex	Full duplex
·	ruii dupiex
Installation   Connection	
Mounting set	M16 x 1.5
•	M16 x 1.5 SW19
Mounting set	
Mounting set Width across flats	
Mounting set Width across flats  Device protection   Electrical	SW19
Mounting set Width across flats  Device protection   Electrical  Protection NEMA	SW19 3, 4, 6P
Mounting set Width across flats  Device protection   Electrical  Protection NEMA  Additional condition protection degree  Pollution Degree  Rated surge voltage	SW19  3, 4, 6P inserted, screwed
Mounting set Width across flats  Device protection   Electrical  Protection NEMA  Additional condition protection degree  Pollution Degree	SW19  3, 4, 6P inserted, screwed 3
Mounting set Width across flats  Device protection   Electrical  Protection NEMA  Additional condition protection degree  Pollution Degree  Rated surge voltage	SW19  3, 4, 6P inserted, screwed  3 1,5 kV
Mounting set Width across flats  Device protection   Electrical  Protection NEMA Additional condition protection degree Pollution Degree Rated surge voltage Material group (IEC 60664-1)	SW19  3, 4, 6P inserted, screwed  3 1,5 kV
Mounting set Width across flats  Device protection   Electrical  Protection NEMA  Additional condition protection degree Pollution Degree  Rated surge voltage  Material group (IEC 60664-1)  Mechanical data   Material data	SW19  3, 4, 6P inserted, screwed  3 1,5 kV
Mounting set Width across flats  Device protection   Electrical  Protection NEMA Additional condition protection degree Pollution Degree Rated surge voltage Material group (IEC 60664-1)  Mechanical data   Material data Coating locking	SW19  3, 4, 6P inserted, screwed  3 1,5 kV I
Mounting set Width across flats  Device protection   Electrical  Protection NEMA Additional condition protection degree  Pollution Degree Rated surge voltage  Material group (IEC 60664-1)  Mechanical data   Material data  Coating locking  Coating of fitting	SW19  3, 4, 6P inserted, screwed  3  1,5 kV  I  nickel plated nickel plated
Mounting set Width across flats  Device protection   Electrical  Protection NEMA Additional condition protection degree Pollution Degree Rated surge voltage Material group (IEC 60664-1)  Mechanical data   Material data  Coating locking Coating of fitting Locking material	SW19  3, 4, 6P inserted, screwed  3 1,5 kV I  nickel plated nickel plated Brass
Mounting set Width across flats  Device protection   Electrical  Protection NEMA Additional condition protection degree Pollution Degree Rated surge voltage Material group (IEC 60664-1)  Mechanical data   Material data  Coating locking Coating of fitting Locking material Material screw connection	SW19  3, 4, 6P inserted, screwed  3  1,5 kV  I  nickel plated nickel plated Brass Brass
Mounting set Width across flats  Device protection   Electrical  Protection NEMA Additional condition protection degree Pollution Degree Rated surge voltage Material group (IEC 60664-1)  Mechanical data   Material data  Coating locking Coating of fitting Locking material Material screw connection  Mechanical data   Mounting data  Mounting method	SW19  3, 4, 6P inserted, screwed  3 1,5 kV I  nickel plated nickel plated Brass Brass Brass Schraubgewinde
Mounting set Width across flats  Device protection   Electrical  Protection NEMA Additional condition protection degree Pollution Degree Rated surge voltage Material group (IEC 60664-1)  Mechanical data   Material data  Coating locking Coating of fitting Locking material Material screw connection  Mechanical data   Mounting data  Mounting method Looking techniques	SW19  3, 4, 6P inserted, screwed  3 1,5 kV I  nickel plated nickel plated Brass Brass  Schraubgewinde Schraubgewinde
Mounting set Width across flats  Device protection   Electrical  Protection NEMA Additional condition protection degree Pollution Degree Rated surge voltage Material group (IEC 60664-1)  Mechanical data   Material data  Coating locking Coating of fitting Locking material Material screw connection  Mechanical data   Mounting data  Mounting method Looking techniques  Environmental characteristics   Climatic	SW19  3, 4, 6P inserted, screwed 3 1,5 kV I  nickel plated nickel plated Brass Brass  Schraubgewinde Schraubgewinde
Mounting set Width across flats  Device protection   Electrical  Protection NEMA Additional condition protection degree Pollution Degree Rated surge voltage Material group (IEC 60664-1)  Mechanical data   Material data Coating locking Coating of fitting Locking material Material screw connection  Mechanical data   Mounting data  Mounting method Looking techniques  Environmental characteristics   Climatic	SW19  3, 4, 6P inserted, screwed 3 1,5 kV I  nickel plated nickel plated Brass Brass  Schraubgewinde Schraubgewinde  c -25 °C
Mounting set Width across flats  Device protection   Electrical  Protection NEMA Additional condition protection degree Pollution Degree Rated surge voltage Material group (IEC 60664-1)  Mechanical data   Material data  Coating locking Coating of fitting Locking material Material screw connection  Mechanical data   Mounting data  Mounting method Looking techniques  Environmental characteristics   Climatic	SW19  3, 4, 6P inserted, screwed 3 1,5 kV I  nickel plated nickel plated Brass Brass  Schraubgewinde Schraubgewinde



stay connected

Note on strain relief	Protect the connectors by suitable measures from mechanical loads, e.g. by the usage of cable ties.
Note on bending radius	<b>Attention:</b> Observe the permissible bending radii when laying cables, as the IP protection class can be endangered by excessive bending forces.
Approvals	
JL 50E	yes
Installation   Cable	
Cable identification	794
Jacket Color	
Type of Certificate	cURus
Amount stranding	1
Stranding	4 wires around Filler twisted
Cable shielding (type)	copper braid, tinned
Cable shielding (type)	85 %
Banding	Fleece, Foil
Filler	
	yes
wire arrangement	white, yellow, blue, orange
Cable weigth	75,87 g/m
Material jacket	PUR  90 Share A
Shore hardness jacket	89 Shore A
Freedom from ingredients (jacket)	lead-free, cadmium-free, CFC-free, halogen-free, silicone-free
Outer-diameter (jacket)	6,7 mm
Tolerance outer diameter (sheath)	±5%
Material inner jacket	FRNC
Color (inner jacket)	white
Material wire insulation	PE .
Amount wires	4
Outer diameter insulation	1,55 mm
Outer diameter tolerance core insulation	±5%
Shore hardness wire insulation	65 Shore D
ngredient freeness wire insulation	lead-free, CFC-free, halogen-free
Amount strands (wire)	7
Diameter of single wires	22 AWG
Conductor crosssection (wire)	22 AWG
Material conductor wire	Stranded copper wire, bare
Nominal voltage AC max.	300 V
Current load capacity (standard)	to DIN VDE 0298-4
Current load capacity min. wire	4,8 A
Characteristic impedance	100 Ω ± 15 %
Electrical resistance line constant wire	55 Ω/km @ 20 °C
AC withstand voltage (wire - wire)	2 kV @ 60 s
Electrical capacity line constant (wire - wire)	52000 pF/km
Power frequency withstand voltage (wire - acket)	2 kV @ 60 s
AC withstand voltage (wire - shield)	2 kV @ 60 s
Min. operating temperature (static)	-40 °C
Max. operating temperature (fixed)	0° C
Operating temperature min. (dynamic)	-30 °C
Operating temperature max. (dynamic)	70 °C
Flame resistance	UL 1581 § 1090   IEC 60332-2-2   UL 1581 § 1100 FT2
chemical resistance	Good, application-related testing
Gasoline resistance	Good, application-related testing
Oil resistance	Good, application-related testing   DIN EN 60811-404
Bending radius (fixed)	6 x Outer diameter

The information in this Product-PDF has been compiled with the utmost care. Liability for the correctness completeness and topicality of the information is restricted to gross negligence. Version: 2024-05-17



Bending radius (dynamic)

12 x Outer diameter