

## M12 female 0° A-cod. with cable

PUR 2x0.5 gy UL/CSA+drag ch. 7m

Cube67 Female straight M12, 2-pole A-coded

Actuator supply external

Art-No. 7005 - M12 Lite - (plastic hexagonal screw) on request


Further cable lengths on request.

Plastic housings with good resistance against chemicals and oils.

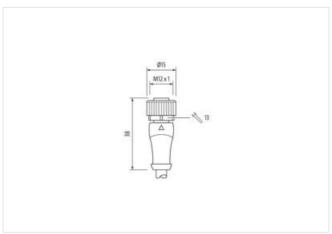
The resistance to aggressive media should be individually tested for your application. Further details on request.

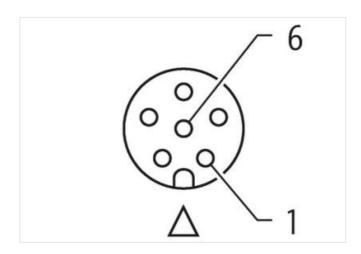
## **Link to Product**

## Illustration









Product may differ from Image











Cable length



stay connected

| Side 1                                    |                      |
|---|----------------------|
|   |                      |
| Tightening torque                         | 0,6 Nm               |
| Mounting method                           | inserted, screwed    |
| Coating contact                           | gold plated          |
| Family construction form                  | M12                  |
| Thread                                    | M12 x 1              |
| suitable for corrugated tube (internal Ø) | 10 mm                |
| Coding                                    | A                    |
| Material contact                          | Copper alloy         |
| Material                                  | PUR                  |
| No. of poles                              | 2                    |
| Width across flats                        | SW13                 |
| Degree of protection (EN IEC 60529)       | IP65, IP66K, IP67    |
| Side 2                                    |                      |
| Stripping length (jacket)                 | 20 mm                |
| Coating contact                           | gold plated          |
| Commercial data                           |                      |
|   | 07070010             |
| ECLASS-6.0                                | 27279218             |
| ECLASS-6.1<br>ECLASS-7.0                  | 27279218<br>27279218 |
|   |                      |
| ECLASS-8.0                                | 27279218             |
| ECLASS-9.0                                | 27060311             |
| ECLASS-10.1                               | 27060311             |
| ECLASS-11.1                               | 27060311             |
| ECLASS-12.0                               | 27060311             |
| ETIM-5.0                                  | EC001855             |
| customs tariff number                     | 85444290             |
| GTIN                                      | 4048879430821        |
| Packaging unit                            | 1                    |
| Electrical data   Supply                  |                      |
| Operating voltage AC max.                 | 30 V                 |
| Operating voltage DC max.                 | 30 V                 |
| Operating voltage AC (UL-listed)          | 30 V                 |
| Operating voltage DC (UL-listed)          | 30 V                 |
| Current operating per contact max.        | 4 A                  |
| Diagnostics                               |                      |
| Status indication LED                     | no                   |
|   | 110                  |
| Installation   Connection                 |                      |
| Stripping length (jacket)                 | 20 mm                |
| Mounting set                              | M12 x 1              |
| Device protection   Electrical            |                      |
| Additional condition protection degree    | inserted, screwed    |
| Pollution Degree                          | 3                    |
| Rated surge voltage                       | 0,8 kV               |
| Material group (IEC 60664-1)              |                      |
| Mechanical data   Material data           |                      |
|   | Niekeled             |
| Coating locking                           | Nickeled             |
| Coating of fitting                        | nickel plated        |
| Material gasket                           | FKM                  |
| Locking material                          | Zinc die-casting     |
| Material screw connection                 | Zinc die-casting     |

The information in this Product-PDF has been compiled with the utmost care. Liability for the correctness completeness and topicality of the information is restricted to gross negligence. Version: 2024-05-20



stay connected

| Mounting method                                  | inserted, screwed, Shaking protection   |
|--|---|
| Environmental characteristics   Climatic         |   |
| Operating temperature min.                       | -25 °C  |
| Operating temperature max.                       | 85 °C   |
| Additional condition temperature range           | depending on cable quality  |
| Important installation notes                     | doportuning on outside quality  |
| •  |   |
| Note on strain relief                            | Protect the connectors by suitable measures from mechanical loads, e.g. by the usage of cable ties.   |
| Note on bending radius                           | <b>Attention:</b> Observe the permissible bending radii when laying cables, as the IP protection class can be endangered by excessive bending forces. |
| Conformity                                       |   |
| Product standard                                 | DIN EN 61076-2-101 (M12)  |
| Installation   Cable                             |   |
| vire arrangement                                 | brown, blue   |
| Cable identification                             | 414   |
| Cable Type                                       | 3   |
| Jacket Color                                     | gray  |
| Type of Certificate                              | cURus   |
| Amount stranding                                 | 1   |
| Stranding  | 2 wires twisted   |
| vire arrangement                                 | brown, blue   |
| Cable weigth                                     | 30,8 g/m  |
| Material jacket                                  | PUR   |
| Shore hardness jacket                            | 90 ± 5 Shore A  |
| reedom from ingredients (jacket)                 | lead-free, cadmium-free, CFC-free, halogen-free, silicone-free  |
| Outer-diameter (jacket)                          | 4,4 mm  |
| Folerance outer diameter (sheath)                | ± 5 %   |
| Material wire insulation                         | PP  |
| Amount wires                                     | 2   |
| Outer diameter insulation                        | 1,4 mm  |
| Outer diameter tolerance core insulation         | ±5%   |
| Shore hardness wire insulation                   | 70 ± 5 Shore D  |
| ngredient freeness wire insulation               | lead-free, cadmium-free, CFC-free, halogen-free, silicone-free  |
| Amount strands (wire)                            | 28  |
| Diameter of single wires                         | 0,15 mm   |
| Conductor crosssection (wire)                    | 0,5 mm²   |
| Material conductor wire                          | Stranded copper wire, bare  |
| Conductor type (wire)                            | strand class 6  |
| Nominal voltage AC max.                          | 300 V   |
| Current load capacity (standard)                 | to DIN VDE 0298-4   |
| Current load capacity min. wire                  | 9 A   |
| Electrical resistance line constant wire         | 39 Ω/km @ 20 °C   |
| AC withstand voltage (wire - wire)               | 2,5 kV @ 60 s   |
| Power frequency withstand voltage (wire - acket) | 2,5 kV @ 60 s   |
| Ain. operating temperature (static)              | -40 °C  |
| Max. operating temperature (fixed)               | 80 °C / 90 °C @ 10000 h Operation   |
| Operating temperature min. (dynamic)             | -25 °C  |
| Operating temperature max. (dynamic)             | 80 °C / 90 °C @ 10000 h Operation   |
| Flame resistance                                 | UL 1581 § 1100 FT2   UL 1581 § 1090   IEC 60332-2-2   |
| chemical resistance                              | Good, application-related testing   |
| Gasoline resistance                              | Good, application-related testing   |
| Oil resistance                                   | Good, application-related testing   DIN EN 60811-404  |



| Bending radius (fixed)          | 5 x Outer diameter        |
|---------------------------------|---------------------------|
| Bending radius (dynamic)        | 10 x Outer diameter       |
| No. of bending cycles (C-track) | 10 Mio. @ 25 °C           |
| Traversing distance (C-track)   | 10 m @ 25 °C   horizontal |
| Travel speed (C-track)          | 3 m/s @ 25 °C             |
| No. of torsion cycles           | 2 Mio.                    |
| Torsion stress                  | ± 180 °/m                 |
| Torsion speed                   | 35 cycles/min             |