

stay connected

M12 female 0° A-cod. with cable

PUR 12x0.25 gy UL/CSA+drag ch. 50m

Female straight

M12, 12-pole

Art-No. 7005 - M12 Lite - (plastic hexagonal screw) on request

with cable sleeves

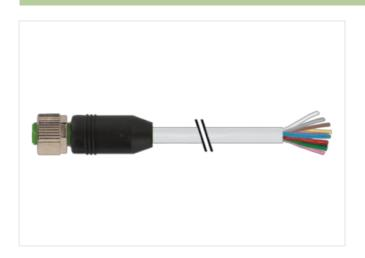
Plastic housings with good resistance against chemicals and oils.

The resistance to aggressive media should be individually tested for your application. Further details on request.

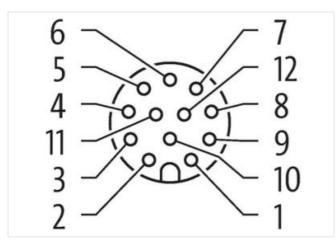
Further cable lengths on request.

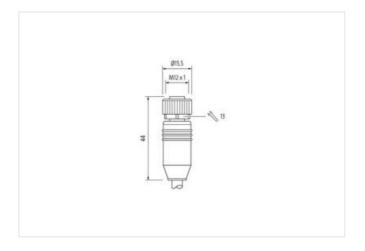
Link to Product

Illustration



BN	
BU	
l WH	
GN	
PK	
YE	
BK	
l GY	
RD	
VT	
I GY PK	
RD BU	





Product may differ from Image











Cable length

50 m

Side 1

Tightening torque

0,6 Nm

The information in this Product-PDF has been compiled with the utmost care.

Liability for the correctness completeness and topicality of the information is restricted to gross negligence. Version: 2024-05-17



stay connected

Mounting method	inserted, screwed
Family construction form	M12
Coding	A
Material	PUR
Width across flats	SW13
Degree of protection (EN IEC 60529)	IP65, IP66K, IP67
Commercial data	
ECLASS-6.0	27279218
ECLASS-6.1	27279218
ECLASS-7.0	27279218
ECLASS-8.0	27279218
ECLASS-9.0	27060311
ECLASS-10.1	27060311
ECLASS-11.1	27060311
ECLASS-12.0	27060311
ETIM-5.0	EC001855
customs tariff number	85444290
GTIN	4065909049310
Packaging unit	1
Electrical data Supply	
Operating voltage AC max.	30 V
Operating voltage DC max.	30 V
Operating voltage AC (UL-listed)	30 V
Operating voltage DC (UL-listed)	30 V
Current operating per contact max.	1,5 A
Installation Connection	
Mounting set	M12 x 1
Device protection Electrical	
Additional condition protection degree	inserted, screwed
Pollution Degree	3
Rated surge voltage	0,8 kV
Material group (IEC 60664-1)	
Mechanical data	
Contour for corrugated hose	without
<u> </u>	without
Mechanical data Material data	AP 1 1 1
Coating locking	Nickeled
Coating of fitting	nickel plated
Locking material Material screw connection	Zinc die-casting
	Zinc die-casting
Mechanical data Mounting data	
Mounting method	inserted, screwed, Shaking protection
Environmental characteristics Climatic	
Operating temperature min.	-25 °C
Operating temperature max.	85 °C
Additional condition temperature range	depending on cable quality
Important installation notes	
Note on strain relief	Protect the connectors by suitable measures from mechanical loads, e.g. by the usage of cable ties.
Note on bending radius	Attention: Observe the permissible bending radii when laying cables, as the IP protection class can be endangered by excessive bending forces.
Conformity	
Product standard	DIN EN 61076-2-101 (M12)

The information in this Product-PDF has been compiled with the utmost care. Liability for the correctness completeness and topicality of the information is restricted to gross negligence. Version: 2024-05-17



stay connected

Installation Cable				
Cable identification	301			
Jacket Color	gray			
Type of Certificate	cURus			
Amount stranding	1			
Stranding	3 wires twisted			
Amount stranding (type 2)	1			
Stranding (type 2)	9 wires around Stranding combination twisted			
Banding	Fleece			
wire arrangement	gray-pink, violet, red-blue, brown, red, gray, black, yellow, pink, green, white, blue			
Cable weigth	69,3 g/m			
Material jacket	PUR			
Shore hardness jacket	85 ± 5 Shore A			
Freedom from ingredients (jacket)	lead-free, cadmium-free, CFC-free, halogen-free, silicone-free			
Outer-diameter (jacket)	7 mm			
Tolerance outer diameter (sheath)	±5%			
Material wire insulation	PP			
Amount wires	12			
Outer diameter insulation	1,25 mm			
Outer diameter tolerance core insulation	±5%			
Shore hardness wire insulation	50 ± 5 Shore D			
Ingredient freeness wire insulation	lead-free, cadmium-free, CFC-free, halogen-free, silicone-free			
Amount strands (wire)	32			
Diameter of single wires	0,1 mm			
Conductor crosssection (wire)	0,25 mm²			
Material conductor wire	Stranded copper wire, bare			
Conductor type (wire)	strand class 6			
Traversing distance (C-track)	5 m @ 25 °C horizontal			
Nominal voltage AC max.	300 V			
Current load capacity (standard)	to DIN VDE 0298-4			
Current load capacity min. wire	3 A			
Electrical resistance line constant wire	76 Ω/km @ 20 °C			
AC withstand voltage (wire - wire)	1,5 kV @ 60 s			
Electric capacitance	80000 pF/km			
Power frequency withstand voltage (wire - jacket)	1,5 kV @ 60 s			
Min. operating temperature (static)	-40 °C			
Max. operating temperature (fixed)	80 °C			
Operating temperature min. (dynamic)	-20 °C			
Operating temperature max. (dynamic)	80 °C			
Flame resistance	UL 1581 § 1090 UL 1581 § 1100 FT2 IEC 60332-2-2			
chemical resistance	Good, application-related testing			
Gasoline resistance	Good, application-related testing			
Oil resistance	Good, application-related testing DIN EN 60811-404			
Bending radius (fixed)	10 x Outer diameter			
Bending radius (dynamic)	15 x Outer diameter			
Travel speed (C-track)	3 Mio. @ 25 °C			