

M23 female 90° with cable

PUR 16x0.5+3x1.0 gy UL/CSA+drag ch. 30m

Female 90° M23, 19-pole 19-pole used

for 8-way distribution boxes, 5-pole

Further cable lengths on request.


Plastic housings with good resistance against chemicals and oils.

The resistance to aggressive media should be individually tested for your application. Further details on request.

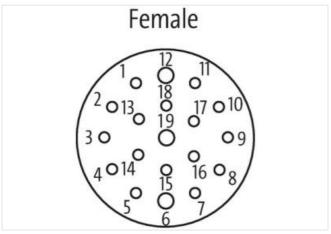
7.5 A (1.0 mm²); 3.5 A (0.5 mm²)

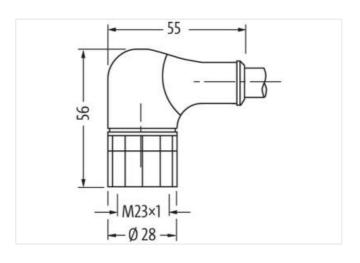
Link to Product

Illustration



15 >	white
7 >	gray/pink
5 2-	I green
3.3	red/blue
4 -	yellow
16 5	white/ green
8 >	gray
3 >	i brown/green
14 >	! pink
17 >	white/yellow
9 >	red
2 >	i yellow/brown
13 >	l black
11 >	white/gray
10 >	violet
1 >	gray/brown
18 >	brown 10mm ²
19 5	blue 1.0mm²
6 >	green/yellow 1.0mm²
12 >	1 0 1





Product may differ from Image



Cable length

30 m

Side 1



stay connected

Tightening torque	2 Nm	
Mounting method	inserted, screwed	
Family construction form	M23	
Thread	M23 x 1	
suitable for corrugated tube (internal Ø)	16 mm	
Material	PUR	
No. of poles	19	
Width across flats	SW27	
Degree of protection (EN IEC 60529)	IP67	
Commercial data		
ECLASS-6.0	27279218	
ECLASS-7.0	27279218	
ECLASS-8.0	27279218	
ECLASS-9.0	27060311	
ECLASS-10.1	27060311	
ECLASS-11.1	27060311	
ECLASS-12.0	27060311	
ETIM-5.0	EC001855	
customs tariff number	85444290	
GTIN	4048879187794	
Packaging unit	1	
Electrical data Supply		
Operating voltage AC max.	125 V	
Operating voltage DC max.	125 V	
Current operating per contact max.	7,5 A	
Installation Connection		
Mounting set	M23 x 1	
Device protection Electrical		
Additional condition protection degree	inserted, screwed	
Pollution Degree	3	
Rated surge voltage	2 kV	
Material group (IEC 60664-1)	I	
Mechanical data Material data		
Coating locking	nickel plated	
Coating of fitting	nickel plated	
Locking material	Brass	
Material screw connection	Brass	
Mechanical data Mounting data		
Mounting method	inserted, screwed, Shaking protection	
Environmental characteristics Climatic		
Operating temperature min.	-25 °C	
Operating temperature max.	85 °C	
Additional condition temperature range	depending on cable quality	
Important installation notes		
Note on strain relief	Protect the connectors by suitable measures from mechanical loads, e.g. by the usage of cable ties.	
Note on bending radius	Attention: Observe the permissible bending radii when laying cables, as the IP protection class can be endangered by excessive bending forces.	
Installation Cable		
Installation Cable	450	
Cable identification	452	
Jacket Color	gray	

The information in this Product-PDF has been compiled with the utmost care. Liability for the correctness completeness and topicality of the information is restricted to gross negligence. Version: 2024-05-19



Type of Certificate cURus Amount stranding Stranding 7 wires around Core filler twisted Amount stranding (type 2) 1 Stranding (type 2) 12 wires counter-rotating twisted Banding Fleece Filler yes gray-pink, brown-green, yellow, green-white, green, red-blue, white, (brown-gray, black, gray-white, red, brownwire arrangement yellow, pink, yellow-white, gray, blue, brown, green-yellow, violet) Cable weigth 231 g/m Material jacket PUR Shore hardness jacket 94 ± 5 Shore A Freedom from ingredients (jacket) lead-free, cadmium-free, CFC-free, halogen-free Outer-diameter (jacket) 11,5 mm Tolerance outer diameter (sheath) ±5% Material wire insulation TPE-E Amount wires 16 Outer diameter insulation 1,6 mm Outer diameter tolerance core insulation ±5% Shore hardness wire insulation 55 ± 5 Shore D lead-free, CFC-free, halogen-free, silicone-free, LABS-free Ingredient freeness wire insulation Amount strands (wire) 64 Diameter of single wires 0,1 mm Conductor crosssection (wire) 0,5 mm² Material conductor wire Stranded copper wire, bare Conductor type (wire) strand class 6 Material wire insulation (Data) TPE-E

Outer diameter wire insulation (Data)	2,1 mm	
Tolerance outer diameter wire insulation (data)	±5%	
Shore hardness wire insulation (Data)	55 ± 5 Shore D	
Ingredient freeness wire insulation (Data)	lead-free, halogen-free, silicone-free, LABS-free	
Amount wires (Data)	3	
Amount strands wire (Data)	128	
Diameter of single wires (Data)	0,1 mm	
Conductor crosssection wire (Data)	1 mm²	
Material conductor wire (Data)	Stranded copper wire, bare	
Wire conductor type (Data)	strand class 6	
Traversing distance (C-track)	5 m @ 25 °C	
Max. rated voltage (conductor - conductor)	300 V	
Max. rated voltage (conductor - ground)	300 V	
Current load capacity (standard)	to DIN VDE 0298-4	
Current load capacity min. wire	5,9 A	
Current load capacity min. Wire (Data)	15 A	
Electrical resistance line constant wire	39 Ω/km @ 20 °C	
Electrical resistance coating wire (Data)	20 Ω/km @ 20 °C	
AC withstand voltage (wire - wire)	2 kV @ 60 s	
Power frequency withstand voltage (wire - jacket)	2 kV @ 60 s	
Min. operating temperature (static)	-40 °C	
Max. operating temperature (fixed)	90 °C	
Operating temperature min. (dynamic)	-20 °C	
Operating temperature max. (dynamic)	90 °C	
Flame resistance	UL 1581 § 1100 FT2 IEC 60332-2-2 UL 1581 § 1090	
chemical resistance	Good, application-related testing	
Gasoline resistance	Good, application-related testing	



Oil resistance	Good, application-related testing DIN EN 60811-404	
Bending radius (installation)	x Outer diameter	
Bending radius (fixed)	8 x Outer diameter	
Bending radius (dynamic)	10 x Outer diameter	
Travel speed (C-track)	5 Mio. @ 25 °C	