

SVS Eco valve plug A-18mm screw terminal

2-pol. + PE, 0,5 - 1,5mm², 4 - 6mm, LED+VDR 24V

Form A (18 mm) 24 V AC/DC ±15% LED and VDR metric

field-wireable

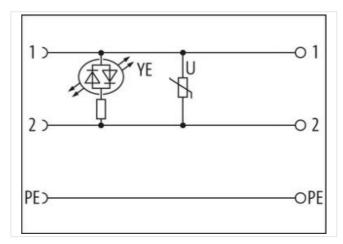
Plastic housings with good resistance against chemicals and oils.

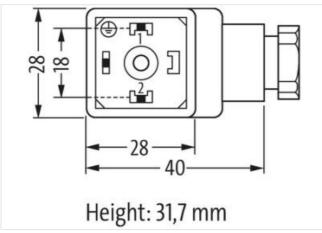
The resistance to aggressive media should be individually tested for your application. Further details on request.

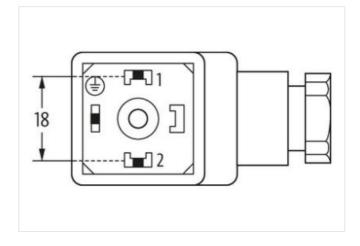
Link to Product

Illustration









Product may differ from Image





| S | i | Ч | _ | 1 |
|---|---|---|---|---|
| v | L | u | C | |

Mounting method inserted, screwed

Degree of protection (EN IEC 60529) IP65

Commercial data



| stay | conn | ected | |
|------|------|-------|--|
|------|------|-------|--|

| ECLASS-6.0 | 27279221 | | |
|--|---|--|--|
| ECLASS-7.0 | 27440104 | | |
| ECLASS-8.0 | 27440104 | | |
| ECLASS-9.0 | 27440102 | | |
| ECLASS-10.1 | 27440105 | | |
| ECLASS-11.1 | 27440105 | | |
| ECLASS-12.0 | 27440105 | | |
| ETIM-5.0 | EC002062 | | |
| customs tariff number | 85366990 | | |
| GTIN | 4048879431972 | | |
| Packaging unit | 1 | | |
| Electrical data Supply | | | |
| Operating voltage AC | 24 V | | |
| Operating voltage AC min. | 20,4 V | | |
| Operating voltage AC max. | 26,4 V | | |
| Operating voltage DC | 24 V | | |
| Operating voltage DC min. | 20,4 V | | |
| Operating voltage DC max. | 26,4 V | | |
| Current operating per contact max. | 1,5 A | | |
| Diagnostics | | | |
| Status indication LED | yellow | | |
| Installation | | | |
| Connection cross section min. | 0,5 mm ² | | |
| Connection cross section max. | 1.5 mm² | | |
| | 1,0 11111 | | |
| Installation Connection | | | |
| Tightening torque | 0,4 Nm | | |
| Tightening torque clamping screw | 0,2 Nm | | |
| Mounting set | M16 x 1.5 | | |
| Installation Pin assignment | | | |
| No. of poles | 2 + PE | | |
| Device protection Electrical | | | |
| Additional condition protection degree | inserted, screwed | | |
| Additional suppressor | Varistor | | |
| Mechanical data Material data | | | |
| Color housing | opaque | | |
| Material gasket | NBR | | |
| Material housing | PA | | |
| Mechanical data Mounting data | | | |
| | M3 | | |
| fastening screw Clamping range min. | 4 mm | | |
| Clamping range max. | 6 mm | | |
| | • ······ | | |
| Environmental characteristics Climatic | | | |
| Operating temperature min. | -40 °C | | |
| Operating temperature max. | 90 °C | | |
| Important installation notes | | | |
| Note on strain relief | Protect the connectors by suitable measures from mechanical loads, e.g. by the usage of cable ties. | | |
| Note on bending radius | Attention: Observe the permissible bending radii when laying cables, as the IP protection class can be endangered by excessive bending forces. | | |