

M12 male 0° / M12 female 0° A-cod.

PUR 4x0.34 ye UL/CSA 0.3m

⚠ NOTICE ⚠ PRODUCT IS DISCONTINUED. PLEASE HAVE A LOOK AT THE ALTERNATIVE PRODUCTS.

Male straight - female straight

M12 - M12, 4-pole

Art-No. 7005 - M12 Lite - (plastic hexagonal screw) on request


Plastic housings with good resistance against chemicals and oils.

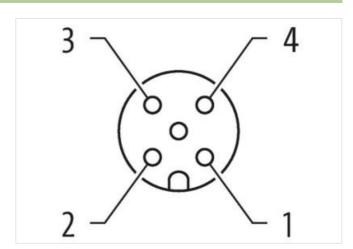
The resistance to aggressive media should be individually tested for your application. Further details on request.

Further cable lengths on request.

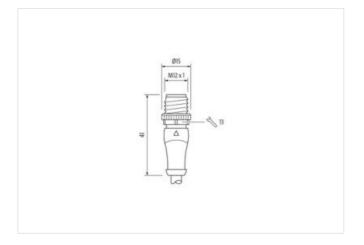
Link to Product

Illustration





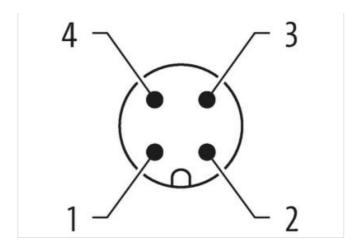






stay connected





Product may differ from Image













Cable length	0,3 m
Side 1	
Tightening torque	0,6 Nm
Mounting method	inserted, screwed
Family construction form	M12
Thread	M12 x 1
suitable for corrugated tube (internal Ø)	10 mm
Coding	A
Material	PUR
Width across flats	SW13
Degree of protection (EN IEC 60529)	IP65, IP66K, IP67
Side 2	
Tightening torque	0,6 Nm
Mounting method	inserted, screwed
Family construction form	M12
Thread	M12 x 1
suitable for corrugated tube (internal Ø)	10 mm
Coding	A
Material	PUR
Width across flats	SW13
Commercial data	
ECLASS-6.0	27279218
ECLASS-6.1	27279218
ECLASS-7.0	27279218
ECLASS-8.0	27279218
ECLASS-9.0	27060311
ECLASS-10.1	27060311
ECLASS-11.1	27060311
ECLASS-12.0	27060311
ETIM-5.0	EC001855
customs tariff number	85444290
GTIN	4048879185127

The information in this Product-PDF has been compiled with the utmost care. Liability for the correctness completeness and topicality of the information is restricted to gross negligence. Version: 2024-05-19



stay connected

Coating of fitting naterial Zinc die-casting Material screw connection Zinc die-casting Mechanical data Mounting data Mounting method inserted, screwed, Shaking protection Environmental characteristics Climatic Operating temperature min.	Packaging unit	1
Operating voltage DC max. 259 V Operating voltage DC (UL-lated) 30 V Mounting set M12 X I Device protection Electrical Additional condition protection degree inserted, sorewed Pollution Degree 3 Selected surp voltage 2,5 kV Makerial group (EE-00064-1) I Machanical data Material data Coating of litting nitwell plated Cooling naterial Machanical data Mounting data Machanical data Mounting data Mounting method Inserted, screwed, Shaking protection Environmental characteristics Climatic Operating temperature min. 25 °C Note on strain relief Protect the connectors by suitlable measures from mechanical loads, e.g. by the usage of cable sites. Attention: Observe the permissible bending radi when laying cables, as the IP protection class can be entargreed by excessive bending forces. Conformity Product standard DIN EN 61076 2-101 (M12) Installation Cable wire arrangement brown, black, blue, white Cable destinication Cable wire arrangement brown, black, blue, white Cable destinication Cable wire arrangement Drown, black, blue, white Cable destination Cable diversionation ingredients (lacket) URIS Shore A hours of similar plane of the plan	Electrical data Supply	
Operating voltage DC max. 259 V Operating voltage DC (UL-lated) 30 V Mounting set M12 X I Device protection Electrical Additional condition protection degree inserted, sorewed Pollution Degree 3 Selected surp voltage 2,5 kV Makerial group (EE-00064-1) I Machanical data Material data Coating of litting nitwell plated Cooling naterial Machanical data Mounting data Machanical data Mounting data Mounting method Inserted, screwed, Shaking protection Environmental characteristics Climatic Operating temperature min. 25 °C Note on strain relief Protect the connectors by suitlable measures from mechanical loads, e.g. by the usage of cable sites. Attention: Observe the permissible bending radi when laying cables, as the IP protection class can be entargreed by excessive bending forces. Conformity Product standard DIN EN 61076 2-101 (M12) Installation Cable wire arrangement brown, black, blue, white Cable destinication Cable wire arrangement brown, black, blue, white Cable destinication Cable wire arrangement Drown, black, blue, white Cable destination Cable diversionation ingredients (lacket) URIS Shore A hours of similar plane of the plan	Operating voltage AC max	250 V
Operating voltage AC (UL-isted) 30 V Courtent operating per contact max. 4 A Installation Connection Mounting set		
Operating voltage DC (UL-leised) 30 V Courter loperating per contact max. 4 A A Installation [Connection Mounting set M12 x 1 Device protection [Electrical Additional condition protection degree inserted, screwed Pollution Degree 3 Read surper voltage 2,5 kV Markerial group [IES 9696+1) 1 Machanical data Material data Coasting Inciding Nickeled Coasting of diting nickel plated Locking material was connection 2 nickel plated Locking material 2 no die casting Material screw connection 2 nickel plated Locking material 4 Nounting data Mounting method inserted, screwed, Shaking protection Environmental characteristics Climation Additional condition temperature range depending on cable quality Important installation notes Note on bending radius Protect the connectors by saltable measures from mechanical loads, e.g., by the usage of cable ites. Attention: Coloreve the permission bending radii when laying cables, as the IP protection class can be endangement Coloreve the permission bending radii when laying cables, as the IP protection class can be endangement Coloreve the permission bending forces. Cable Type Certificate CIRus Anount strand		
Corrent operating per contact max. Installation (Connection Mil x 1 Device protection Electrical Additional condition protection degree Additional condition protection degree Additional condition protection degree 3 Reade surp voltage 3,5 NV Material group (IEC 60664-1) Mechanical data Material data Material data Mickelerial Cooking and Cooking a		
Installation Connection Mounting set M12 x 1 Device protection Electrical Device protection Electrical Poblishing accordation protection degree inserted, screwed Poblishing accordation protection degree inserted, screwed Packed surge votinge 2,5 kW Machanical data Material data Machanical data Material data Coasing of filting nickel plated Locking and filting nickel plated Locking material Zinc de-casting Machanical data Mounting data Machanical data Mounting data Mounting method inserted, screwed, Shaking protection Environmental characteristics Climatic Circulation Environmental characteristics Climatic Common temperature man. 25 °C Operating lamperature man. 25 °C Common temperature man. 25 °C Operating lamperature man. 25 °C Common temperature man. 25 °C Note on bending radius Protect the connectors by suitable measures from mechanical loads, e.g. by the usage of cable tess. Product standard DIN EN 61076-2-101 (M12) Installation Cable Attentions: Observe the permis		4 A
Mounting set M12 x 1 Device protection Electrical Additional condition protection degree inserted, screwed Pallution Degree 3 Rated surge voltage 2.5 k V Material group (IEC 60664.1) 1 Mechanical data Material da		
Device protection Electrical Additional condition protection degree inserted, screwed Pollution Degree 3 Rated surge voltage 2.5 kV Material group (IEC 60664-1) I Mechanical data Martial data Mechanical data Martial data Mechanical data Martial data Mechanical data Martial data Material screw connection Zinc die-casting Mechanical data Mounting data Muching method inserted, screwed, Shaking protection Environmental characteristics Climatic Operating temperature max. 25 °C Additional condition temperature range depending on cable quality Important installation notes Note on sharial relief Protect the connectors by suitable measures from mechanical loads, e.g., by the usage of cable ties. Note on sharial relief Protect the connectors by suitable measures from mechanical loads, e.g., by the usage of cable ties. Note on sharial relief Protect the connectors by suitable measures from mechanical loads, e.g., by the usage of cable ties. Note on sharial relief Protect the connectors by suitable measures from mechanical loads, e.g., by the usage of cable ties. Note on sharial relief Protect the connectors by suitable measures from mechanical loads, e.g., by the usage of cable ties. Note on sharial relief Protect the connectors by suitable measures from mechanical loads, e.g., by the usage of cable ties. Note on sharial relief Protect the connectors by suitable measures from mechanical loads, e.g., by the usage of cable ties. Note on sharial relief Protect the connectors by suitable measures from mechanical loads, e.g., by the usage of cable ties. Note on sharial relief Protect the connectors by suitable measures from mechanical loads, e.g., by the usage of cable ties. Note on sharial relief Protect the connectors by suitable measures from mechanical loads, e.g., by the usage of cable ties. Note on sharial relief Protect the connectors by suitable measures from mechanical loads, e.g., by the usage of cable ties. Note		M12 v 1
Additional condition protection degree Pollution Degree 3 Rated surge voltage 2,5 kV Material group (IEC 60684-1) I Mechanical data Material data Coating locking Coating of litting nickel plated Locking material Zinc die-casting Meterial grown comection Zinc die-casting Meterial grown comection Zinc die-casting Meterial screw comection Zinc die-casting Mechanical data Mounting data Mounting method Inserted, screwed, Shaking protection Environmental characteristics Climatio Operating temperature min. 25 °C Operating temperature max. 35 °C Additional condition temperature range Important installation notes Volume on strain relief Protect the connectors by suitable measures from mechanical loads, e.g. by the usage of cable ties. Attention: Observe the permissible bending radii when laying cables, as the IP protection class can be endangered by excessive bending forces. Conformity Product standard Divisibliation Cable wire arrangement Cable identification Q24 Cable identification Q34 Cable identification Q44 Cable identification Q44 Cable identification Q44 Cable identification Q45 Cable identification Q46 Cable identification Q47 Cable identification Q48 Cable		WILE A T
Pollution Degree 3 Rated surge voltage 2.5 kV Material group (IEC 60684-1) I Mechanical data Material data Coating looking Nickeled Coating of fitting nickel plated Locking material Zinc die casting Material screw connection Zinc die casting Environmental Characteristics Climatic Ciperating temperature max. 25 °C Additional condition temper		
Rated surys voltage 2,5 kV Material group (TEC 80664-1) 1 Coating looking Nickeled Coating looking nickel plated Coating looking nickel plated Coating looking Nickeled Coperating temperature min. -25 °C Coperating temperature min. -25 °C Coperating temperature mane depending on cable quality Important installation notes Coating looking Nickeled Coating looking looking Protect the connectors by suitable measures from mechanical loads, e.g. by the usage of cable lies. Attention: Observe the permissible bending radii when laying cables, as the IP protection class can be endangered by excessive bending forces. Conformity Product standard DIN EN 61076-2-101 (M12) Installation Cable Wire arrangement brown, black, blue, white Cable identification Q24 Cable identification Q24 Cable identification Q34 Cable identification Pive Cable identification Pive		
Material group (IEC 60064-1) Mechanical data Material data Coating locking Nickoled Coating locking nickel plated Locking material Zinc dis-casting Material screw connection Zinc dis-casting Material screw connection Zinc dis-casting Material screw connection Mechanical data Mounting data Mounting method inserted, screwed, Shaking protection Environmental characteristics Climatic Operating temperature min. 25 °C Operating temperature man. 85 °C Additional condition temperature range depending on cable quality Important installation notes Note on strain relief Protect the connectors by suitable measures from mechanical loads, e.g. by the usage of cable ties. Attention: Observe the permissible bending radii when laying cables, as the IP protection class can be endangered by excessive bending forces. Conformity Product standard DIN EN 61076-2-101 (M12) Installation Cable wire arrangement brown, black, blue, white Cable identification 024 Cable Type 2 Lackac Color yellow Type of Certificate CUPus Amount stranding 1 Stranding 4 wires twisted wire arrangement brown, black, blue, white Cable weigth 42,68 g/m Material jacket PUR Shore hardness jacket 85 ± 5 Shore A Freedom from ingredients (jacket) lead-free, cadmium-free, CFC-free, silicone-free Outer-diameter (gacket) 4,8 mm Outer diameter (gacket) 4,5 mm Outer diameter tolerance core insulation 4,25 mm		
Mechanical data Material data Nickeled Coating of fitting nickel plated Locking material Zinc die-casting Material screw connection Zinc die-casting Mounting method Inserted, screwed, Shaking protection Environmental characteristics Climatic Inserted, screwed, Shaking protection Operating temperature min. -25 °C Operating temperature max. 85 °C Additional condition temperature rang depending on cable quality Important installation notes Important installation notes Note on strain relief Protect the connectors by suitable measures from mechanical loads, e.g. by the usage of cable fees. Attention: Observe the permissible bending radii when laying cables, as the IP protection class can be endanged for each standard DIN EN 61076-2-101 (M12) Installation Cable Important installation Cable Cable identification Q24 Cable identification Q24 Q24 Cable identification Q25 Q24 Cable identification Q26 Q24 Cable identification Q26 Q24 Cable identification Q26 Q25 Cable identification Q26 Q26 <t< td=""><td></td><td>•</td></t<>		•
Coating locking Nickeled Coating of fitting nickel plated Locking material Zinc die-casting Metarial screw connection Zinc die-casting Mechanical data Mounting data Mounting method Inserted, screwed, Shaking protection Environmental characteristics Climatic Properating temperature min. 25 °C Operating temperature max. 85 °C Additional condition temperature range depending on cable quality Important installation notes Protect the connectors by suitable measures from mechanical loads, e.g., by the usage of cable ties. Note on strain relief Protect the connectors by suitable measures from mechanical loads, e.g., by the usage of cable ties. Attention: Observe the permissible bending radii when laying cables, as the IP protection class can be endangered by excessive bending forces. Conformity Product standard DIN EN 61076-2-101 (M12) Installation Cable Diversity of the permissibile bending radii when laying cables, as the IP protection class can be endangered by excessive bending forces. Collect Color DIN EN 61076-2-101 (M12) Installation Cable Diversity of the permissibile bending radii when laying cables, as the IP protection class can be endangered by excessive bending forces. Cable ident	Material group (IEC 60664-1)	l .
Coating of fitting naterial Zinc die-casting Material screw connection Zinc die-casting Mechanical data Mounting data Mounting method inserted, screwed, Shaking protection Environmental characteristics Climatic Operating temperature min.	Mechanical data Material data	
Locking material Zinc die-casting Material screw connection Zinc die-casting Mechanical data Mounting data Mounting method inserted, screwed, Shaking protection Environmental characteristics Climatic Operating temperature min25 °C Operating temperature max. 85 °C Additional condition temperature range depending on cable quality Important installation notes Note on strain relief Protect the connectors by suitable measures from mechanical loads, e.g. by the usage of cable ties. Note on bending radius Attention: Observe the permissibile bending radii when laying cables, as the IP protection class can be endangered by excessive bending forces. Conformity Product standard DIN En 61076-2-101 (M12) Installation Cable wire arrangement brown, black, blue, white Cable identification 024 Cable identification 024 Cable (Prype 2 Jacket Cofor yellow Type of Certificate current brown, black, blue, white Cable wire arrangement brown, black, blue, white Cable weight 42,88 g/m Material jacket PUR Shore hardness jacket 9UR Shore hardness jacket 9UR Shore hardness jacket 9UR Shore hardness jacket 9UR Shore fardness jacket 9UR Material jacket 9UR Shore fardness jacket 9UR Shore fardness jacket 9UR Affered confirm ingredients (jacket) 1ead-free, cardnium-free, CFC-free, silicone-free Outer-diameter (sheath) 2.5 % Material wire insulation 9VC Amount wires 4 Outer diameter tolerance ocre insulation 2.5 %	Coating locking	Nickeled
Mechaical data Mounting data Mounting method inserted, screwed, Shaking protection Environmental characteristics Climatic Operating temperature min.	Coating of fitting	nickel plated
Mechanical data Mounting method inserted, screwed, Shaking protection Environmental characteristics Climatic Operating temperature min25 °C Operating temperature max. 85 °C Additional condition temperature max depending on cable quality Important installation notes Note on strain relief Protect the connectors by suitable measures from mechanical loads, e.g. by the usage of cable ties. Attention: Observe the permissible bending radii when laying cables, as the IP protection class can be endangered by excessive bending forces. Conformity Product standard DIN EN 61076-2-101 (M12) Installation Cable wire arrangement brown, black, blue, white Cable identification 024 Cable 7ype 2 2 Jacket Color yellow Type of Certificate culture Amount stranding 1 Stranding 4 wires twisted wire arrangement brown, black, blue, white Cable wire arrangement brown, black, blue, white Cable wire arrangement brown, black, blue, white Cable wight 42,88 g/m Material jacket PUR Shore hardness jacket 85 ± 5 Shore A Freedom from ingredients (facket) lead-free, cadmium-free, CFC-free, silicone-free Outer-diameter (facket) 4,6 mm Tolerance outer diameter (sheath) ± 5 % Material wire insulation PVC Amount wires 40 Outer diameter insulation 1,25 mm Outer diameter folerance core insulation 1,25 mm	Locking material	<u>-</u>
Mounting method inserted, Shaking protection Environmental characteristics Climatic Operating temperature min.	Material screw connection	Zinc die-casting
Environmental characteristics Climatic Operating temperature min25 °C Operating temperature max. 85 °C Additional condition temperature range depending on cable quality Important installation notes Note on strain relief Protect the connectors by suitable measures from mechanical loads, e.g. by the usage of cable ties. Note on bending radius Attention: Observe the permissible bending radii when laying cables, as the IP protection class can be endangered by excessive bending forces. Conformity Product standard DIN EN 61076-2-101 (M12) Installation Cable wire arrangement brown, black, blue, white Cable identification 024 Cable Type 2 Jacket Color yellow Type of Certificate cURus Amount stranding 1 Stranding 4 wires twisted wire arrangement brown, black, blue, white Cable weigth 42,68 g/m Material jacket PUR Shore hardness jacket PUR Shore hardness jacket PUR Shore from ingredients (jacket) lead-free, cadmium-free, CFC-free, silicone-free Outer-diameter (jacket) 4,6 mm Tolerance outer diameter (sheath) PVC Amount wires 4 Amount sires 4 Couter diameter insulation 1,25 mm Outer diameter insulation 1,25 mm Outer diameter tolerance core insulation 1,55 mm Outer diameter tolerance core insulation 1,55 mm	Mechanical data Mounting data	
Operating temperature min. Operating temperature max. 85 °C Additional condition temperature range depending on cable quality Important installation notes Note on strain relief Protect the connectors by suitable measures from mechanical loads, e.g. by the usage of cable ties. Attention: Observe the permissible bending radii when laying cables, as the IP protection class can be endangered by excessive bending forces. Conformity Product standard DIN EN 61076-2-101 (M12) Installation Cable wire arrangement brown, black, blue, white Cable identification 024 Cable identification 024 Cable identificate club (URUs) Amount stranding 1 Stranding 4 wires twisted wire arrangement brown, black, blue, white Cable weigh 42,68 g/m Material jacket PUR Shore hardness jacket PUR Freedom from ingredients (jacket) lead-free, cadmium-free, CFC-free, silicone-free Outer-diameter (jacket) 4,6 mm Tolerance outer diameter (sheath) ± 5 % Material wire insulation PVC Amount wires 4 4 Cuter diameter insulation 1,25 mm Outer diameter insulation 1,25 mm	Mounting method	inserted, screwed, Shaking protection
Operating temperature max. 85 °C Additional condition temperature range depending on cable quality Important installation notes Note on strain relief Protect the connectors by suitable measures from mechanical loads, e.g. by the usage of cable ties. Attention: Observe the permissible bending radii when laying cables, as the IP protection class can be endangered by excessive bending forces. Conformity Product standard DIN EN 61076-2-101 (M12) Installation Cable wire arrangement brown, black, blue, white Cable identification 024 Cable identification 024 Cable identificate current current current permissible bending radii when laying cables, as the IP protection class can be endangered by excessive bending forces. Conformity Product standard DIN EN 61076-2-101 (M12) Installation Cable wire arrangement brown, black, blue, white Cable identification 024 Cable identification 024 Cable identification 024 Cable with stranding 1 Stranding 4 wires twisted wire arrangement brown, black, blue, white Cable weigh 42,68 g/m Material jacket PUR Shore hardness jacket PUR Freedom from ingredients (jacket) lead-free, cadmium-free, CFC-free, silicone-free Outer-diameter (jacket) 4,6 mm Tolerance outer diameter (sheath) ± 5 % Material wire insulation PVC Amount wires 4 Outer diameter insulation 1,25 mm Outer diameter insulation 1,25 mm Outer diameter tolerance core insulation 1,5 mm	Environmental characteristics Climatic	
Additional condition temperature range depending on cable quality Important installation notes Note on strain relief Protect the connectors by suitable measures from mechanical loads, e.g. by the usage of cable ties. Atention: Observe the permissible bending radii when laying cables, as the IP protection class can be endangered by excessive bending forces. Conformity Product standard DIN EN 61076-2-101 (M12) Installation Cable wire arrangement brown, black, blue, white Cable identification 024 Cable identification 024 Cable Color yellow Type of Certificate cURus Amount stranding 1 Stranding 4 wires twisted wire arrangement brown, black, blue, white Cable weight 42,68 g/m Material jacket PUR Shore hardness jacket 85 ± 5 Shore A Freedom from ingredients (jacket) lead-free, cadmium-free, CFC-free, silicone-free Outer-diameter (jacket) 4,6 mm Tolerance outer diameter (sheath) ± 5 % Material wire insulation 1,25 mm Outer diameter tolerance core insulation ± 5 %	Operating temperature min.	-25 °C
Important installation notes Note on strain relief Protect the connectors by suitable measures from mechanical loads, e.g. by the usage of cable ties. Attention: Observe the permissible bending radii when laying cables, as the IP protection class can be endangered by excessive bending forces. Conformity Product standard DIN EN 61076-2-101 (M12) Installation Cable wire arrangement brown, black, blue, white Cable identification 024 Cable IType 2 Jacket Color yellow Type of Certificate cURus Amount stranding 1 Stranding 4 wires twisted wire arrangement brown, black, blue, white Cable weight 42,68 g/m Material jacket PUR Shore hardness jacket 85 ± 5 Shore A Freedom from ingredients (jacket) lead-free, cadmium-free, CFC-free, silicone-free Outer-diameter (jacket) 4,6 mm Tolerance outer diameter (sheath) ± 5 % Material wire insulation PVC Amount wires 4 Outer diameter insulation 1,25 mm Outer diameter tolerance core insulation ± 5 % Outer diameter tolerance core insulation ± 5 %	Operating temperature max.	85 °C
Note on strain relief Protect the connectors by suitable measures from mechanical loads, e.g. by the usage of cable ties. Attention: Observe the permissible bending radii when laying cables, as the IP protection class can be endangered by excessive bending forces. Conformity Product standard DIN EN 61076-2-101 (M12) Installation Cable wire arrangement brown, black, blue, white Cable Identification 024 Cable Identification 024 Cable Type 2 Jacket Color yellow Type of Certificate cURus Amount stranding 1 Stranding 4 wires twisted wire arrangement brown, black, blue, white Cable weight 42,68 g/m Material jacket PUR Shore hardness jacket PUR Shore hardness jacket 85 ± 5 Shore A Freedom from ingredients (jacket) 4,6 mm Tolerance outer diameter (jacket) 4,6 mm Tolerance outer diameter (sheath) ± 5 % Material wire insulation PVC Amount wires 45 5 mm Outer diameter tolerance core insulation 1,25 mm Outer diameter tolerance core insulation ± 5 %	Additional condition temperature range	depending on cable quality
Attention: Observe the permissible bending radii when laying cables, as the IP protection class can be endangered by excessive bending forces. Conformity Product standard DIN EN 61076-2-101 (M12) Installation Cable wire arrangement brown, black, blue, white Cable Identification 024 Cable IType 2 Jacket Color yellow Type of Certificate cURus Amount stranding 1 Stranding 4 wires twisted wire arrangement brown, black, blue, white Cable weigth 42,68 g/m Material jacket PUR Shore hardness jacket 85 ± 5 Shore A Freedom from ingredients (jacket) lead-free, cadmium-free, CFC-free, silicone-free Outer-diameter (jacket) 4,6 mm Tolerance outer diameter (sheath) ± 5 % Material wire insulation PVC Amount wires 4 Outer diameter tolerance core insulation ± 5 % Outer diameter tolerance core insulation ± 5 % Outer diameter tolerance core insulation ± 5 %	Important installation notes	
endangered by excessive bending forces. Conformity Product standard DIN EN 61076-2-101 (M12) Installation Cable wire arrangement brown, black, blue, white Cable identification 024 Cable Type 2 Jacket Color yellow Type of Certificate cURus Amount stranding 1 Stranding 4 wires twisted wire arrangement brown, black, blue, white Cable weigth 42,68 g/m Material jacket PUR Shore hardness jacket 85 ± 5 Shore A Freedom from ingredients (jacket) lead-free, cadmium-free, CFC-free, silicone-free Outer-diameter (jacket) 4,6 mm Tolerance outer diameter (sheath) ± 5 % Outer diameter insulation 1,25 mm Outer diameter tolerance core insulation ± 5 %	Note on strain relief	Protect the connectors by suitable measures from mechanical loads, e.g. by the usage of cable ties.
Product standard DIN EN 61076-2-101 (M12) Installation Cable wire arrangement brown, black, blue, white Cable identification 024 Cable Type 2 Jacket Color yellow Type of Certificate cURus Amount stranding 1 Stranding 4 wires twisted wire arrangement brown, black, blue, white Cable weigth 42,68 g/m Material jacket PUR Shore hardness jacket 85 ± 5 Shore A Freedom from ingredients (jacket) lead-free, cadmium-free, CFC-free, silicone-free Outer-diameter (jacket) 4,6 mm Tolerance outer diameter (sheath) ± 5 % Material wire insulation PVC Amount wires 4 Outer diameter insulation 1,25 mm Outer diameter tolerance core insulation ± 5 %	Note on bending radius	Attention: Observe the permissible bending radii when laying cables, as the IP protection class can be endangered by excessive bending forces.
wire arrangement brown, black, blue, white Cable identification 024 Cable Type 2 Jacket Color yellow Type of Cartificate cURus Amount stranding 1 Stranding 4 wires twisted wire arrangement brown, black, blue, white Cable weigth 42,68 g/m Material jacket PUR Shore hardness jacket 85 ± 5 Shore A Freedom from ingredients (jacket) lead-free, cadmium-free, CFC-free, silicone-free Outer-diameter (jacket) 4,6 mm Tolerance outer diameter (sheath) ± 5 % Material wire insulation PVC Amount wires 4 Outer diameter insulation 1,25 mm Outer diameter tolerance core insulation ± 5 %	Conformity	
wire arrangement brown, black, blue, white Cable identification 024 Cable Type 2 Jacket Color yellow Type of Cartificate cURus Amount stranding 1 Stranding 4 wires twisted wire arrangement brown, black, blue, white Cable weigth 42,68 g/m Material jacket PUR Shore hardness jacket 85 ± 5 Shore A Freedom from ingredients (jacket) lead-free, cadmium-free, CFC-free, silicone-free Outer-diameter (jacket) 4,6 mm Tolerance outer diameter (sheath) ± 5 % Material wire insulation PVC Amount wires 4 Outer diameter insulation 1,25 mm Outer diameter tolerance core insulation ± 5 %	Product standard	DIN EN 61076-2-101 (M12)
brown, black, blue, white Cable identification Cable identification Cable Type 2 Jacket Color yellow Type of Certificate CURus Amount stranding 1 Stranding 4 wires twisted wire arrangement brown, black, blue, white Cable weigth 42,68 g/m Material jacket PUR Shore hardness jacket 85 ± 5 Shore A Freedom from ingredients (jacket) PUR Cuter-diameter (jacket) 4,6 mm Colerance outer diameter (sheath) ± 5 % Material wire insulation PVC Amount wires 4 Cuter diameter insulation 1,25 mm Cuter diameter tolerance core insulation ± 5 % PUR Cuter diameter tolerance core insulation 1,25 mm Cuter diameter tolerance core insulation ± 5 %	Installation Cable	
Cable identification 024 Cable Type 2 Jacket Color yellow Type of Certificate cURus Amount stranding 1 Stranding 4 wires twisted wire arrangement brown, black, blue, white Cable weigth 42,68 g/m Material jacket PUR Shore hardness jacket 85 ± 5 Shore A Freedom from ingredients (jacket) lead-free, cadmium-free, CFC-free, silicone-free Outer-diameter (jacket) 4,6 mm Tolerance outer diameter (sheath) ± 5 % Material wire insulation PVC Amount wires 4 Outer diameter insulation 1,25 mm Outer diameter tolerance core insulation ± 5 %		harring bleet, blue white
Cable Type 2 Jacket Color yellow Type of Certificate cURus Amount stranding 1 Stranding 4 wires twisted wire arrangement brown, black, blue, white Cable weigth 42,68 g/m Material jacket PUR Shore hardness jacket 85 ± 5 Shore A Freedom from ingredients (jacket) lead-free, cadmium-free, CFC-free, silicone-free Outer-diameter (jacket) 4,6 mm Tolerance outer diameter (sheath) ± 5 % Material wire insulation PVC Amount wires 4 Outer diameter insulation 1,25 mm Outer diameter tolerance core insulation ± 5 %		
Jacket Color yellow Type of Certificate cURus Amount stranding 1 Stranding 4 wires twisted wire arrangement brown, black, blue, white Cable weigth 42,68 g/m Material jacket PUR Shore hardness jacket 85 ± 5 Shore A Freedom from ingredients (jacket) lead-free, cadmium-free, CFC-free, silicone-free Outer-diameter (jacket) 4,6 mm Tolerance outer diameter (sheath) ± 5 % Material wire insulation PVC Amount wires 4 Outer diameter insulation 1,25 mm Outer diameter tolerance core insulation ± 5 %		
Type of Certificate cURus Amount stranding 1 Stranding 4 wires twisted wire arrangement brown, black, blue, white Cable weigth 42,68 g/m Material jacket PUR Shore hardness jacket 85 ± 5 Shore A Freedom from ingredients (jacket) lead-free, cadmium-free, CFC-free, silicone-free Outer-diameter (jacket) 4,6 mm Tolerance outer diameter (sheath) ± 5 % Material wire insulation PVC Amount wires 4 Outer diameter insulation 1,25 mm Outer diameter tolerance core insulation ± 5 %		
Amount stranding 1 Stranding 4 wires twisted wire arrangement brown, black, blue, white Cable weigth 42,68 g/m Material jacket PUR Shore hardness jacket 85 ± 5 Shore A Freedom from ingredients (jacket) lead-free, cadmium-free, CFC-free, silicone-free Outer-diameter (jacket) 4,6 mm Tolerance outer diameter (sheath) ± 5 % Material wire insulation PVC Amount wires 4 Outer diameter tolerance core insulation ± 5 %		· · · · · · · · · · · · · · · · · · ·
Stranding 4 wires twisted wire arrangement brown, black, blue, white Cable weigth 42,68 g/m Material jacket PUR Shore hardness jacket 85 ± 5 Shore A Freedom from ingredients (jacket) lead-free, cadmium-free, CFC-free, silicone-free Outer-diameter (jacket) 4,6 mm Tolerance outer diameter (sheath) ± 5 % Material wire insulation PVC Amount wires 4 Outer diameter insulation 1,25 mm Outer diameter tolerance core insulation ± 5 %		
wire arrangement brown, black, blue, white Cable weigth 42,68 g/m Material jacket PUR Shore hardness jacket 85 ± 5 Shore A Freedom from ingredients (jacket) lead-free, cadmium-free, CFC-free, silicone-free Outer-diameter (jacket) 4,6 mm Tolerance outer diameter (sheath) ± 5 % Material wire insulation PVC Amount wires 4 Outer diameter insulation 1,25 mm Outer diameter tolerance core insulation ± 5 %		
Cable weight 42,68 g/m Material jacket PUR Shore hardness jacket 85 ± 5 Shore A Freedom from ingredients (jacket) lead-free, cadmium-free, CFC-free, silicone-free Outer-diameter (jacket) 4,6 mm Tolerance outer diameter (sheath) ± 5 % Material wire insulation PVC Amount wires 4 Outer diameter insulation 1,25 mm Outer diameter tolerance core insulation ± 5 %	wire arrangement	
Material jacket PUR Shore hardness jacket 85 ± 5 Shore A Freedom from ingredients (jacket) lead-free, cadmium-free, CFC-free, silicone-free Outer-diameter (jacket) 4,6 mm Tolerance outer diameter (sheath) ± 5 % Material wire insulation PVC Amount wires 4 Outer diameter insulation 1,25 mm Outer diameter tolerance core insulation ± 5 %	Cable weigth	
Shore hardness jacket 85 ± 5 Shore A Freedom from ingredients (jacket) lead-free, cadmium-free, CFC-free, silicone-free Outer-diameter (jacket) 4,6 mm Tolerance outer diameter (sheath) ± 5 % Material wire insulation PVC Amount wires 4 Outer diameter insulation 1,25 mm Outer diameter tolerance core insulation ± 5 %	Material jacket	
Freedom from ingredients (jacket) lead-free, cadmium-free, CFC-free, silicone-free Outer-diameter (jacket) 4,6 mm Tolerance outer diameter (sheath) ± 5 % Material wire insulation PVC Amount wires 4 Outer diameter insulation 1,25 mm Outer diameter tolerance core insulation ± 5 %	Shore hardness jacket	85 ± 5 Shore A
Tolerance outer diameter (sheath) ± 5 % Material wire insulation PVC Amount wires 4 Outer diameter insulation 1,25 mm Outer diameter tolerance core insulation ± 5 %	Freedom from ingredients (jacket)	lead-free, cadmium-free, CFC-free, silicone-free
Material wire insulation PVC Amount wires 4 Outer diameter insulation 1,25 mm Outer diameter tolerance core insulation ± 5 %	Outer-diameter (jacket)	4,6 mm
Amount wires 4 Outer diameter insulation 1,25 mm Outer diameter tolerance core insulation ± 5 %	Tolerance outer diameter (sheath)	±5%
Outer diameter insulation 1,25 mm Outer diameter tolerance core insulation ± 5 %	Material wire insulation	PVC
Outer diameter tolerance core insulation ± 5 %	Amount wires	4
	Outer diameter insulation	1,25 mm
Shore hardness wire insulation 43 ± 5 Shore D	Outer diameter tolerance core insulation	±5%
	Shore hardness wire insulation	43 ± 5 Shore D

The information in this Product-PDF has been compiled with the utmost care. Liability for the correctness completeness and topicality of the information is restricted to gross negligence. Version: 2024-05-19



Material properties wire insulation	good machinability
Ingredient freeness wire insulation	lead-free, cadmium-free, CFC-free, silicone-free
Amount strands (wire)	32
Diameter of single wires	0,1 mm
Conductor crosssection (wire)	0,34 mm²
Material conductor wire	Stranded copper wire, bare
Conductor type (wire)	strand class 6
Nominal voltage AC max.	300 V
Current load capacity (standard)	to DIN VDE 0298-4
Current load capacity min. wire	3,6 A
Electrical resistance line constant wire	57 Ω/km @ 20 °C
AC withstand voltage (wire - wire)	2 kV @ 60 s
Power frequency withstand voltage (wire - jacket)	2 kV @ 60 s
Min. operating temperature (static)	-30 °C
Max. operating temperature (fixed)	80 °C
Operating temperature min. (dynamic)	-5 °C
Operating temperature max. (dynamic)	80 °C
Flame resistance	UL 1581 § 1090 UL 1581 § 1100 FT2 IEC 60332-2-2
chemical resistance	Good, application-related testing
Gasoline resistance	Good, application-related testing
Oil resistance	Good, application-related testing DIN EN 60811-404
Bending radius (fixed)	10 x Outer diameter
Bending radius (dynamic)	15 x Outer diameter
No. of bending cycles (C-track)	2 Mio. @ 25 °C
Traversing distance (C-track)	5 m @ 25 °C horizontal
Travel speed (C-track)	3,3 m/s @ 25 °C