

M12 male 0° / M12 female 90° A-cod.

PUR 3x0.34 bk UL/CSA 5m

⚠ NOTICE ⚠ PRODUCT IS DISCONTINUED. PLEASE HAVE A LOOK AT THE ALTERNATIVE PRODUCTS.

Male straight - female 90°

M12 - M12, 3-pole

Art-No. 7005 - M12 Lite - (plastic hexagonal screw) on request

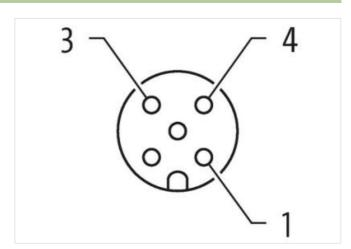
Plastic housings with good resistance against chemicals and oils.

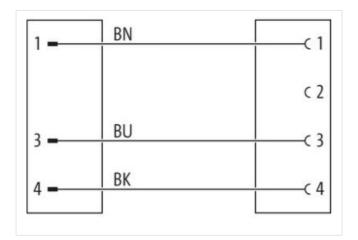
The resistance to aggressive media should be individually tested for your application. Further details on request. Further cable lengths on request.

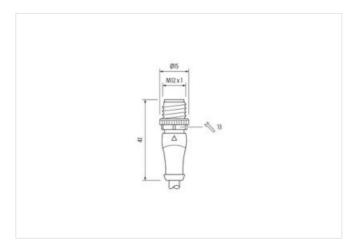
Link to Product

Illustration



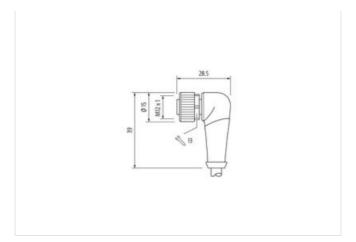


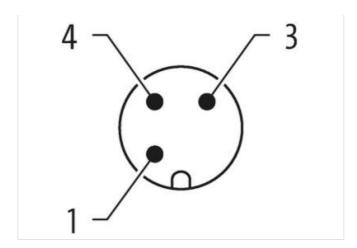






stay connected





Product may differ from Image



Cable length





5 m







Side 1	
Tightening torque	0,6 Nm
Mounting method	inserted, screwed
Family construction form	M12
Thread	M12 x 1
suitable for corrugated tube (internal Ø)	10 mm
Coding	A
Material	PUR
Width across flats	SW13
Degree of protection (EN IEC 60529)	IP65, IP66K, IP67
Side 2	
Tightening torque	0,6 Nm
Mounting method	inserted, screwed
Family construction form	M12
Thread	M12 x 1
suitable for corrugated tube (internal Ø)	10 mm
Coding	A
Material	PUR
Width across flats	SW13
Degree of protection (EN IEC 60529)	IP65, IP66K, IP67
Commercial data	
ECLASS-6.0	27279218
ECLASS-6.1	27279218
ECLASS-7.0	27279218
ECLASS-8.0	27279218
ECLASS-9.0	27060311
ECLASS-10.1	27060311
ECLASS-11.1	27060311
ECLASS-12.0	27060311
ETIM-5.0	EC001855
customs tariff number	85444290
GTIN	4048879179027

The information in this Product-PDF has been compiled with the utmost care. Liability for the correctness completeness and topicality of the information is restricted to gross negligence. Version: 2024-05-02



stay connected

Current operating per contact max. Installation Connection Mourning set M12 x 1 Device protection Electrical Additional condition protection degree inserted, screwed Pollution Degree 3 Ratide surge voilage 2,5 kV Material group (IEC 60664-1) I Mechanical data Material data Coasting of lifting nickel plated Coperating long-rate une nickel plated Coperating long-rature max. 85 °C Coperating temperature max. 85 °C Coperating representative max. 85 °C Coperating temperature max. 85 °C Additional condition temperature range depending on cable quality Important Installation notes Note on stant relief Protect the connectors by suitable measures from mechanical loads, e.g. by the usage of cable ties. Aftention: Observe the permissible bending radii when laying cables, as the IP protection diass can be ordangered by excessive bending forces. Conformity Product standard DIN En 61076 2-101 (M12) Cable despite (cobe) UL (AWNH-Style 2054911731), CSA, CE conform Cable despite (cobe) UL (AWNH-Style 2054911731), CSA, CE conform Cable weight [pm] S5,97 or Dum (20 °C) Single wire Ø (core) 0.1 mm Construction (core) 3-0.3 mm Construction (core) 3-0.3 mm Afterial property wire insulation CPC, cadmium, ellicone- and lead-free Shore hardness we	Packaging unit	1
Operating voltage DC max. 250 V Operating voltage AC (UL Islated) 30 V Outrent operating per contact max. 4 A Installation Connection M12 x 1 Device protection Electrical M42 x 1 Addisinal condition protection degree inserted, screwed Pollution Degree 3 Rated surge voltage 2,5 kV Material group (IEC 8696+1) I Mechanical data Material data Incide plated Locking nothing Nickeled Coating of fitting nickel plated Locking material Zinc discasting Material screw connection Zinc discasting Mechanical data Munting data Zinc discasting Material screw connection Zinc discasting Mechanical data Munting data Inserted, screwed, Shaking protection Environmental characteristics Climatic Cinc discasting Moderating screparature min. -25 °C Operating screparature min. -25 °C Operating screparature max. 85 °C Additional condition temperature range depending on cable quality <td>Electrical data Supply</td> <td></td>	Electrical data Supply	
Operating voltage DC max. 250 V Operating voltage AC (UL Islated) 30 V Outrent operating per contact max. 4 A Installation Connection M12 x 1 Device protection Electrical M42 x 1 Addisinal condition protection degree inserted, screwed Pollution Degree 3 Rated surge voltage 2,5 kV Material group (IEC 8696+1) I Mechanical data Material data Incide plated Locking nothing Nickeled Coating of fitting nickel plated Locking material Zinc discasting Material screw connection Zinc discasting Mechanical data Munting data Zinc discasting Material screw connection Zinc discasting Mechanical data Munting data Inserted, screwed, Shaking protection Environmental characteristics Climatic Cinc discasting Moderating screparature min. -25 °C Operating screparature min. -25 °C Operating screparature max. 85 °C Additional condition temperature range depending on cable quality <td>Operating voltage AC max.</td> <td>250 V</td>	Operating voltage AC max.	250 V
Operating voltage AC (UL islated) 30 V Current operating por contact max. 4 A Installation Connection Mounting set M12 x 1 Device protection Electrical Additional condition protection degree inserted, screwed Pollution Degree 3 Inserted, screwed Additional condition protection degree inserted, screwed Pollution Degree 3 Inserted, screwed Additional condition protection degree inserted, screwed Additional data Material data Contraing looking Nickeled Contraing looking nickel plated Locking material Zinc die-casting Machanical data Mounting data Machinal screw connection Zinc die casting Machanical data Mounting data Machinal screw connection Zinc die casting Machanical data Mounting data Machinal preparature min25 °C Operating temperature max25 °C Operating temperature max25 °C Additional condition temperature range depending on cable quality Important inselfallation notes Note on strain relief Protect the connectors by suitable measures from mechanical loads, e.g. by the usage of cable ties. Attention: Observe the permissible bending radii when laying cables, as the IP protection class can be endangered by excessive bending forces. Contormity Product standard DIN EN 61076-2-101 (M12) Cable Cable Insertication (acuse) July (AWM-Style 205491731), CSA; CE conform Cable weight [gim] 35.97 g Machinal wire Resident (crow) 3.9.43 m² Machinal wire Resident (crow) 4.2.0.1 mm (multi-strain wire class 6) Damaneter (crow) 3.9.04 m² Machinal wire Resident (crow) 4.2.0.1 mm (multi-strain wire class 6) Damaneter (crow) 3.9.04 m² Machinal wire solution 4.3.5 D M		250 V
Operating year longer for contact max. 4 A Installation (Commencion) Multiple Section (Electrical) Mounting set M12 x 1 Device protection (Electrical) Additional condition protection degree Rated surge voltage 2,5 kV Malerial group (IEG 80684-1) I Mechanical data (Material data) Mickelod Coating of fifting nickel plated Locking material Zinc dis-casting Malerial group (IEM 80684-1) zinc dis-casting Malerial storew connection Zinc dis-casting Malerial attraction (Immensional) Zinc dis-casting Mounting method inserted, screwed, Shaking protection Environmental characteristics (Climatic Commensional Properature min. Operating temperature min. 45 °C Operating temperature min. 45 °C Notice on starin restallation notes Note on starin restallation notes Note on starin restallation notes<		30 V
Installation Connection Mounting set M12 x 1 Device protection Electrical Device protection Electrical Poblishion al condition protection degree inserted, screwed Poblishion Degree 3 Rated surge voltage 2.5 kV Material group (IEC 60684-1) I Mechanical data Material data Inserted Coasing of Mining Coasing locking Nickeled Coasing of Fifting nickeled pated Locking material Zinc die casting Material screw connection Zinc die casting Material data Mounting data Zinc die casting Material data Mounting data Zinc die casting Mounting method inserted, screwed, Shaking protection Environmental characteristics Climatic Coasing Coperating inserted with mining and protection of patential protection data activities Climatic Operating inserparature min. 25 °C Co Operating inserparature min. 25 °C Co Operating inserparature min. 25 °C Co Note on strain relief Protect the connectors by suitable measures from mechanical loads, e.g., by the usage of cable ites. <	Operating voltage DC (UL-listed)	30 V
Installation Connection Mounting set M12 x 1 Device protection Electrical Device protection Electrical Poblishion al condition protection degree inserted, screwed Poblishion Degree 3 Rated surge voltage 2.5 kV Material group (IEC 60684-1) I Mechanical data Material data Inserted Coasing of Mining Coasing locking Nickeled Coasing of Fifting nickeled pated Locking material Zinc die casting Material screw connection Zinc die casting Material data Mounting data Zinc die casting Material data Mounting data Zinc die casting Mounting method inserted, screwed, Shaking protection Environmental characteristics Climatic Coasing Coperating inserted with mining and protection of patential protection data activities Climatic Operating inserparature min. 25 °C Co Operating inserparature min. 25 °C Co Operating inserparature min. 25 °C Co Note on strain relief Protect the connectors by suitable measures from mechanical loads, e.g., by the usage of cable ites. <	Current operating per contact max.	4 A
Device protection Electrical Additional condition protection degree inserted, screwed Pollution Degree 3 Rated surge voltage 2,5 kV Material group (EC 68664-1) 1 Mechanical data Material data Coating forking Nickeled Coating forking Nickeled Coating of litting nickel plated Locking material Zone disceasing Material grow connection Zinc disceasing Mechanical data Mounting data Mounting method inserted, screwed, Shaking protection Environmental characteristics Climatic Poperating temperature min. 25 °C Operating temperature min. 25 °C Operating temperature max. 85 °C Additional condition temperature range depending on cable quality Important Installation notes Note on strain relief Protect the connectors by suitable measures from mechanical loads, e.g. by the usage of cable ties. Note on strain relief Protect the connectors by suitable measures from mechanical loads, e.g. by the usage of cable ties. Note on strain relief Protect the connectors by suitable measures from mechanical loads, e.g. by the usage of cable ties. Note on berding radius Attention: Coasers the permissible bending forces. Conformity Product standard Din K in 1076-2-101 (M12) Cable (Cable) Din K in 1076-2-101 (M12) Cable (Cable) Din K in 1076-2-101 (M12) Cable (All (MAM-Style 205491731), CSA; CE conform Cable (All (MAM-Style 205491731), CSA; CE conform Cable (All (Material wire Course) Din K in 1076-2-101 (M12) Cable (All (Material wire Course) Din K in 1076-2-101 (M12) Cable (All (Material wire Course) Din K in 1076-2-101 (M12) Cable (All (Material wire Course) Din K in 1076-2-101 (M12) Cable (All (Material wire Course) Din K in 1076-2-101 (M12) Cable (All (Material wire Course) Din K in 1076-2-101 (M12) Cable (All (Material wire Course) Din K in 1076-2-101 (M12) Cable (All (Material wire Course) Din Material wire (Din K in 1076-2-101 (M12) Cable (All (Material wire (Din K in 1076-2-101 (M12)) Cable (All (M1000) Din M1000 (M		
Additional condition protection degree inserted, screwed Pollution Degree 3 Rated surge yorkinge 2,5 kV Material group (IEC 60684-1) 1 Mechanical data Material data Coating locking Nickelpalaed Coating of thing nickel plated Locking material 2 Zinc die-casting Material screw connection Zinc die-casting Material screw connection Zinc die-casting Material screw connection Zinc die-casting Mounting method inserted, screwed, Shaking protection Environmental characteristics Climatic Poperating temperature min. 25 °C Operating temperature max. 35 °C Additional condition temperature range depending on cable quality Important installation notes Note on strain relief Protect the connectors by suitable measures from mechanical loads, e.g., by the usage of cable ties. Attention: Observe the permissible bending radii when laying cables, as the IP protection class can be endangered by excessive bending forces. Conformity Product standard DIN EN 61076-2-101 (M12) Cable displication 623 Cable identification 63 Cable identification 64 Cable identification 65 Construction (core) 0, 1 mm (multi-strand wire class 6) Diamoter (core) 3+ 0.34 mm² Material wire identification PVC Material property wire insulation FVC Construction (core) 42+ 0.1 mm (multi-strand wire class 6) Diamoter (core) 3+ 0.34 mm² Similar to AWG 22 Material property wire insulation FVC Coloriumbering of wires black similar to RAL 5005 Sirice indication 64 Sirice diamoters and ead-free Shore hardness wire isolation 72 × m ±5% Coloriumbering of wires black similar to RAL 5005	Mounting set	M12 x 1
Rated surge voltage 2,5 kV Material group (IEC 60641) I Mechanical data Material data Coating looking Nickeled Coating looking nickel plated Looking material Zinc die-casting Material screw connection Environmental characteristics Climatic Environmental charac	Device protection Electrical	
Rated surge voltage 2,5 kV Material group (IEC 60641) I Mechanical data Material data Coating looking Nickeled Coating looking nickel plated Looking material Zinc die-casting Material screw connection Environmental characteristics Climatic Environmental charac	Additional condition protection degree	inserted, screwed
Material group (IEC 60664-1) I Mechanical data Material data Mickeled Coating locking Nickeled Coating of fitting nickel plated Locking material Zinc die-casting Material screw connection Zinc die-casting Material screw connection Inserted, screwed, Shaking protection Environmental characteristics Climatic Operating temperature min. -25 °C Operating temperature max. 85 °C Additional condition temperature range depending on cable quality Important installation notes Note on bardain relief Note on bardain relief Protect the connectors by suitable measures from mechanical loads, e.g., by the usage of cable ties. Attention: Observe the permissible bending radii when laying cables, as the IP protection class can be endangered by excessive bending forces. Contormity Unity of the connectors by suitable measures from mechanical loads, e.g. by the usage of cable ties. Cable identification 623 Cable identification 623 Cable identification 623 Cable weight [gim] 35,97 g Material wire Cu wire, bare	Pollution Degree	3
Material group (IEC 60664-1) I Mechanical data Material data Mickeled Coating locking Nickeled Coating of fitting nickel plated Locking material Zinc die-casting Material screw connection Zinc die-casting Material screw connection Inserted, screwed, Shaking protection Environmental characteristics Climatic Operating temperature min. -25 °C Operating temperature max. 85 °C Additional condition temperature range depending on cable quality Important installation notes Note on bardain relief Note on bardain relief Protect the connectors by suitable measures from mechanical loads, e.g., by the usage of cable ties. Attention: Observe the permissible bending radii when laying cables, as the IP protection class can be endangered by excessive bending forces. Contormity Unity of the connectors by suitable measures from mechanical loads, e.g. by the usage of cable ties. Cable identification 623 Cable identification 623 Cable identification 623 Cable weight [gim] 35,97 g Material wire Cu wire, bare		2.5 kV
Coating locking Nickeled Coating of fitting nickel plated Locking material Zinc die-casting Material screw connection Zinc die-casting Mechanical data Mounting data Inserted, screwed, Shaking protection Environmental characteristics Climatic Coperating temperature min. 25 °C Operating temperature min. 25 °C Additional condition temperature range depending on cable quality Important installation notes Important installation notes Note on strain relief Protect the connectors by suitable measures from mechanical loads, e.g. by the usage of cable ties. Note on bending radius Attention: Observe the permissible bending radii when laying cables, as the IP protection class can be endangered by excessive bending forces. Conformity Contractive Product standard DIN EN 61076-2-101 (M12) Cable Expression (constance) Cable identification 623 Cable identification 623 Cable weight [g/m] 35,97 g Material wire Cu wire, bare Resistor (core) max. 57 Ω/km (20 °C) Single wire O (core) 0.1 mm (multi-stra	Material group (IEC 60664-1)	· · · · · · · · · · · · · · · · · · ·
Coating locking Nickeled Coating of fitting nickel plated Locking material Zinc die-casting Material screw connection Zinc die-casting Mechanical data Mounting data Inserted, screwed, Shaking protection Environmental characteristics Climatic Coperating temperature min. 25 °C Operating temperature min. 25 °C Additional condition temperature range depending on cable quality Important installation notes Important installation notes Note on strain relief Protect the connectors by suitable measures from mechanical loads, e.g. by the usage of cable ties. Note on bending radius Attention: Observe the permissible bending radii when laying cables, as the IP protection class can be endangered by excessive bending forces. Conformity Contractive Product standard DIN EN 61076-2-101 (M12) Cable Expression (constance) Cable identification 623 Cable identification 623 Cable weight [g/m] 35,97 g Material wire Cu wire, bare Resistor (core) max. 57 Ω/km (20 °C) Single wire O (core) 0.1 mm (multi-stra	,	
Coating of fitting nickel plated Locking material Zinc dise-casting Material screw connection Zinc dise-casting Mechanical data Mounting data Mounting method inserted, screwed, Shaking protection Environmental characteristics Climatic Operating temperature min. 25 °C Operating temperature max. 85 °C Additional condition temperature range depending on cable quality Important installation notes Note on strain relief Protect the connectors by suitable measures from mechanical loads, e.g. by the usage of cable ties. Attention: Observe the permissible bending radii when laying cables, as the IP protection class can be endangered by excessive bending forces. Conformity Product standard DIN EN 61076-2-101 (M12) Cable Cable identification 623 Cable type 2 (PUR/PVC) Approval (cable) UL (AWM-Style 20549/1731), CSA; CE conform Cable weight [g/m] 35,97 g Material wire Curre, max. 57 Ω/km (20 °C) Single wire Ø (core) 0.1 mm Construction (core) 42 · 0.1 mm (multi-strand wire class 6) Diameter (core) 3. 0.34 mm² AWG similar to AWG 22 Material wire insulation PVC Material property wire insulation CFC-, cadmium-, silicone- and lead-free Shore hardness wire isolation 43 ± 5 D Wire Qiot. Isolation 3 wires twisted Shield no 0 3 wires twisted	·	Makalad
Locking material Zinc die-casting Material screw connection Zinc die-casting Mechanical data Mounting data Mounting method inserted, screwed, Shaking protection Environmental characteristics Climatic Coperating temperature min. -25 °C Operating temperature max. 85 °C Additional condition temperature range depending on cable quality Important installation notes Frotect the connectors by suitable measures from mechanical loads, e.g. by the usage of cable ties. Note on brading radius Attention: Observe the permissible bending radii when laying cables, as the IP protection class can be endangered by excessive bending forces. Conformity Product standard DIN EN 61076-2-101 (M12) Cable G23 Cable identification 623 Cable identification 623 Cable identification 623 Cable weight [g/m] 35,97 g Material write Cu (AWM-Style 20549/1731), CSA; CE conform Cable weight [g/m] 35,97 g Material write Cu wire, bare Resistor (core) nax. 57 Ω/km (20 °C) Single wire Ø (core) 0.1 mm (multi-strand wire clas		
Material screw connection Zinc die-casting Mechanical data Mounting data Mounting method inserted, screwed, Shaking protection Environmental characteristics Climatic Operating temperature min. -25 °C Operating temperature max. 85 °C Additional condition temperature range depending on cable quality Important installation notes Note on strain relief Protect the connectors by suitable measures from mechanical loads, e.g. by the usage of cable ties. Note on bending radius Attention: Observe the permissible bending radii when laying cables, as the IP protection class can be endangered by excessive bending forces. Conformity Product standard DIN EN 61076-2-101 (M12) Cable Cable identification 623 Cable interification 623 Cable interification 623 Cable weight [g/m] 35,97 g Material wire Cu wire, bare Resistor (core) max. 57 Ω/km (20 °C) Single wire Ø (core) 0.1 mm Construction (core) 42× 0.1 mm (multi-istrand wire class 6) Diameter (core) 3× 0.34 mm² AVCQ Material wire		·
Meunting method inserted, screwed, Shaking protection Environmental characteristics Climatic Operating temperature min. 25 °C Operating temperature max. 85 °C Additional condition temperature range depending on cable quality Important installation notes Note on strain relief Protect the connectors by suitable measures from mechanical loads, e.g. by the usage of cable ties. Note on bending radius Attention: Observe the permissible bending radii when laying cables, as the IP protection class can be endangered by excessive bending forces. Conformity Product standard DIN EN 61076-2-101 (M12) Cable Cable identification 623 Cable Type 2 (PUR/PVC) Approval (cable) UL (AWM-Style 20549/1731), CSA; CE conform Cable weight [g/m] 35,97 g Material wire Cu wire, bare Resistor (core) max. 57 Ω/km (20 °C) Single wire Ø (core) 0.1 mm (multi-strand wire class 6) Diameter (core) 3x 0.34 mm² AWG similar to AWG 22 Material wire isolation PVC Material wire isolation PVC Material wire isolation PVC Material price insulation CFC-, cadmium-, silicone- and lead-free Shore hardness wire isolation 1.25 mm. 45% Ciolor/mumbering of wires black similar to RAL 9005 Stranding combination 3 wires twisted Shield no Center of the silicone isolation 1.25 mm. 45% Color/mumbering of wires black similar to RAL 9005 Stranding combination 3 wires twisted		•
Mounting method inserted, screwed, Shaking protection Environmental characteristics Climatic Operating temperature min25 °C Operating temperature max. 85 °C Additional condition temperature range depending on cable quality Important installation notes Note on strain relief Protect the connectors by suitable measures from mechanical loads, e.g. by the usage of cable ties. Note on bending radius Attention: Observe the permissible bending radii when laying cables, as the IP protection class can be endangered by excessive bending forces. Conformity Product standard DIN En 61076-2-101 (M12) Cable Cable identification 623 Cable identification 623 Cable interpret in the control of the contro		Zinc die-casting
Environmental characteristics Climatic Operating temperature min25 °C Operating temperature max. 85 °C Additional condition temperature range depending on cable quality Important installation notes Note on strain relief Protect the connectors by suitable measures from mechanical loads, e.g. by the usage of cable ties. Attention: Observe the permissible bending radii when laying cables, as the IP protection class can be endangered by excessive bending forces. Conformity Product standard DIN EN 61076-2-101 (M12) Cable Cable dentification 623 Cable (application 623 Cable (application 623 Cable (application 623) Cable (appl		
Operating temperature min. -25 °C Operating temperature max. 85 °C Additional condition temperature range depending on cable quality Important installation notes Important installation notes Note on strain relief Protect the connectors by suitable measures from mechanical loads, e.g. by the usage of cable ties. Note on bending radius Attention: Observe the permissible bending radii when laying cables, as the IP protection class can be endangered by excessive bending forces. Conformity Product standard DIN EN 61076-2-101 (M12) Cable Cable telentification Cable identification 623 Cable identification 623 Cable weight [g/m] 35,97 g Material wire Cu (AWM-Style 20549/1731), CSA; CE conform Cable weight [g/m] 35,97 g Material wire Cu wire, bare Resistor (core) max. 57 Ω/km (20 °C) Single wire Ø (core) 0.1 mm Construction (core) 42× 0.1 mm (multi-strand wire class 6) Diameter (core) 3x 0.34 mm² AWG similar to AWG 22 Material wire isolation PVC </td <td>-</td> <td></td>	-	
Operating temperature max. 85 °C Additional condition temperature range depending on cable quality Important installation notes Note on strain relief Protect the connectors by suitable measures from mechanical loads, e.g. by the usage of cable ties. Attention: Observe the permissible bending radii when laying cables, as the IP protection class can be endangered by excessive bending forces. Conformity Product standard DIN EN 61076-2-101 (M12) Cable Cable identification 623 Cable rype 2 (PUR/PVC) Approval (cable) UL (AWM-Style 20549/1731), CSA; CE conform Cable weight [g/m] 35,97 g Material wire Cu wire, bare Resistor (core) max. 57 Ω/km (20 °C) Single wire Ø (core) 0.1 mm Construction (core) 42× 0.1 mm (multi-strand wire class 6) Diameter (core) 3× 0.34 mm² AWG similar to AWG 22 Material wire isolation PVC Material wire isolation CFC-, cadmium-, silicone- and lead-free Shore hardness wire isolation 1.25 mm ±5% Coto/riumbering of wires black similar to RAL 9005 Stranding combination 3 wires twisted Shield no	Environmental characteristics Climatic	
Additional condition temperature range depending on cable quality Important installation notes Note on strain relief Protect the connectors by suitable measures from mechanical loads, e.g. by the usage of cable ties. Attention: Observe the permissible bending radii when laying cables, as the IP protection class can be endangered by excessive bending forces. Conformity Product standard DIN EN 61076-2-101 (M12) Cable Cable Identification 623 Cable Type 2 (PUR/PVC) Approval (cable) UL (AWM-Style 20549/1731), CSA; CE conform Gable weight [g/m] 35,97 g Material wire Cou wire, bare Resistor (core) max. 57 Ω/km (20 °C) Single wire Ø (core) 0.1 mm Construction (core) 42× 0.1 mm (multi-strand wire class 6) Diameter (core) 3× 0.34 mm² AWG similar to AWG 22 Material wire isolation PVC Material wire isolation CFC-, cadmium-, silicone- and lead-free Shore hardness wire isolation 1.25 mm ±5% Coto/riumbering of wires black similar to RAL 9005 Stranding combination 3 wires twisted Shield no	Operating temperature min.	-25 °C
Important installation notes Note on strain relief Protect the connectors by suitable measures from mechanical loads, e.g. by the usage of cable ties. Attention: Observe the permissible bending radii when laying cables, as the IP protection class can be endangered by excessive bending forces. Conformity Product standard DIN EN 61076-2-101 (M12) Cable Cable identification 623 Cable Type 2 (PUR/PVC) Approval (cable) UL (AWM-Style 20549/1731), CSA; CE conform Cable weight [g/m] 35,97 g Material wire Cu wire, bare Resistor (core) max. 57 Ω/km (20 °C) Single wire Ø (core) 0.1 mm Construction (core) 42 × 0.1 mm (multi-strand wire class 6) Diameter (core) 3. 0.34 mm² AWG similar to AWG 22 Material wire insulation PVC Material property wire insulation CFC-, cadmium-, silicone- and lead-free Shore hardness wire isolation 1.25 mm ±5% Color/numbering of wires black similar to RAL 9005 Stranding combination 3 wires twisted Shield no	Operating temperature max.	85 °C
Note on strain relief Protect the connectors by suitable measures from mechanical loads, e.g. by the usage of cable ties. Attention: Observe the permissible bending radii when laying cables, as the IP protection class can be endangered by excessive bending forces. Conformity Product standard DIN EN 61076-2-101 (M12) Cable Cable identification 623 Cable Type 2 (PUR/PVC) Approval (cable) UL (AWM-Style 20549/1731), CSA; CE conform Cable weight [g/m] 35,97 g Material wire Cu wire, bare Resistor (core) max. 57 \(\Omega \text{V/km} \) (20 °C) Single wire \(\Omega \text{(core)} \) Diameter (core) 3 x 0.34 mm² AWG similar to AWG 22 Material wire isolation PVC Material wire isolation PVC Material wire isolation PVC Material wire isolation 1.25 mm ±5% Color/numbering of wires black similar to RAL 9005 Stranding combination 3 wires twisted Shield No	Additional condition temperature range	depending on cable quality
Attention: Observe the permissible bending radii when laying cables, as the IP protection class can be endangered by excessive bending forces. Conformity Product standard DIN EN 61076-2-101 (M12) Cable Cable identification 623 Cable Type 2 (PUR/PVC) Approval (cable) UL (AWM-Style 20549/1731), CSA; CE conform Cable weight [g/m] 35,97 g Material wire Cu wire, bare Resistor (core) max. 57 Ω/km (20 °C) Single wire Ø (core) 0.1 mm Construction (core) 42 × 0.1 mm (multi-strand wire class 6) Diameter (core) 3 × 0.34 mm² AWG similar to AWG 22 Material wire isolation PVC Material wire insulation CFC-, cadmium-, silicone- and lead-free Shore hardness wire isolation 1.25 mm ±5% Color/numbering of wires black similar to RAL 9005 Stranding combination 3 wires twisted Shield no	Important installation notes	
endangered by excessive bending forces. Conformity Product standard DIN EN 61076-2-101 (M12) Cable Cable identification 623 Cable Type 2 (PUR/PVC) Approval (cable) UL (AWM-Style 20549/1731), CSA; CE conform Cable weight [g/m] 35,97 g Material wire Cu wire, bare Resistor (core) max. 57 \(\Omega \)/m (20 °C) Single wire \(\Omega \) (core) 0.1 mm Construction (core) 42× 0.1 mm (multi-strand wire class 6) Diameter (core) 3x 0.34 mm² AWG similar to AWG 22 Material wire isolation PVC Material wire isolation PVC Material wire isolation 43 ±5 D Wire-\(\Omega \) incl. isolation 1.25 mm ±5% Color/numbering of wires black similar to RAL 9005 Stranding combination 3 wires twisted Shield no	Note on strain relief	Protect the connectors by suitable measures from mechanical loads, e.g. by the usage of cable ties.
Cable Cable identification 623 Cable Type 2 (PUR/PVC) Approval (cable) UL (AWM-Style 20549/1731), CSA; CE conform Cable weight [g/m] 35,97 g Material wire Cu wire, bare Resistor (core) max. 57 Ω/km (20 °C) Single wire Ø (core) 0.1 mm Construction (core) 42 × 0.1 mm (multi-strand wire class 6) Diameter (core) 3 × 0.34 mm² AWG similar to AWG 22 Material wire isolation PVC Material property wire insulation CFC-, cadmium-, silicone- and lead-free Shore hardness wire isolation 43 ±5 D Wire-Ø incl. isolation 1.25 mm ±5% Color/numbering of wires black similar to RAL 9005 Stranding combination 3 wires twisted Shield no	Note on bending radius	
Cable Cable identification 623 Cable Type 2 (PUR/PVC) Approval (cable) UL (AWM-Style 20549/1731), CSA; CE conform Cable weight [g/m] 35,97 g Material wire Cu wire, bare Resistor (core) max. 57 Ω/km (20 °C) Single wire Ø (core) 0.1 mm Construction (core) 42× 0.1 mm (multi-strand wire class 6) Diameter (core) 3× 0.34 mm² AWG similar to AWG 22 Material wire isolation PVC Material property wire insulation CFC-, cadmium-, silicone- and lead-free Shore hardness wire isolation 43 ±5 D Wire-Ø incl. isolation 1.25 mm ±5% Color/numbering of wires black similar to RAL 9005 Stranding combination 3 wires twisted Shield no	Conformity	
Cable identification 623 Cable Type 2 (PUR/PVC) Approval (cable) UL (AWM-Style 20549/1731), CSA; CE conform Cable weight [g/m] 35,97 g Material wire Cu wire, bare Resistor (core) max. 57 Ω/km (20 °C) Single wire Ø (core) 0.1 mm Construction (core) 42× 0.1 mm (multi-strand wire class 6) Diameter (core) 3× 0.34 mm² AWG similar to AWG 22 Material wire isolation PVC Material property wire insulation CFC-, cadmium-, silicone- and lead-free Shore hardness wire isolation 43 ±5 D Wire-Ø incl. isolation 1.25 mm ±5% Color/numbering of wires black similar to RAL 9005 Stranding combination 3 wires twisted Shield no	Product standard	DIN EN 61076-2-101 (M12)
Cable Type 2 (PUR/PVC) Approval (cable) UL (AWM-Style 20549/1731), CSA; CE conform Cable weight [g/m] 35,97 g Material wire Cu wire, bare Resistor (core) max. 57 Ω/km (20 °C) Single wire Ø (core) 0.1 mm Construction (core) 42× 0.1 mm (multi-strand wire class 6) Diameter (core) 3× 0.34 mm² AWG similar to AWG 22 Material wire isolation PVC Material property wire insulation CFC-, cadmium-, silicone- and lead-free Shore hardness wire isolation 43 ±5 D Wire-Ø incl. isolation 1.25 mm ±5% Color/numbering of wires black similar to RAL 9005 Stranding combination 3 wires twisted Shield no	Cable	
Approval (cable) UL (AWM-Style 20549/1731), CSA; CE conform Cable weight [g/m] 35,97 g Material wire Cu wire, bare Resistor (core) max. 57 Ω/km (20 °C) Single wire Ø (core) 0.1 mm Construction (core) 42 × 0.1 mm (multi-strand wire class 6) Diameter (core) 3 × 0.34 mm² AWG similar to AWG 22 Material wire isolation PVC Material property wire insulation CFC-, cadmium-, silicone- and lead-free Shore hardness wire isolation 43 ±5 D Wire-Ø incl. isolation 1.25 mm ±5% Color/numbering of wires black similar to RAL 9005 Stranding combination 3 wires twisted Shield no	Cable identification	623
Approval (cable) UL (AWM-Style 20549/1731), CSA; CE conform Cable weight [g/m] 35,97 g Material wire Cu wire, bare Resistor (core) max. 57 Ω/km (20 °C) Single wire Ø (core) 0.1 mm Construction (core) 42 × 0.1 mm (multi-strand wire class 6) Diameter (core) 3 × 0.34 mm² AWG similar to AWG 22 Material wire isolation PVC Material property wire insulation CFC-, cadmium-, silicone- and lead-free Shore hardness wire isolation 43 ±5 D Wire-Ø incl. isolation 1.25 mm ±5% Color/numbering of wires black similar to RAL 9005 Stranding combination 3 wires twisted Shield no	Cable Type	
Cable weight [g/m] 35,97 g Material wire Cu wire, bare Resistor (core) max. 57 Ω/km (20 °C) Single wire Ø (core) 0.1 mm Construction (core) 42× 0.1 mm (multi-strand wire class 6) Diameter (core) 3× 0.34 mm² AWG similar to AWG 22 Material wire isolation PVC Material property wire insulation CFC-, cadmium-, silicone- and lead-free Shore hardness wire isolation 43 ±5 D Wire-Ø incl. isolation 1.25 mm ±5% Color/numbering of wires black similar to RAL 9005 Stranding combination 3 wires twisted Shield no	Approval (cable)	,
Material wire Cu wire, bare Resistor (core) max. 57 Ω/km (20 °C) Single wire Ø (core) 0.1 mm Construction (core) 42× 0.1 mm (multi-strand wire class 6) Diameter (core) 3× 0.34 mm² AWG similar to AWG 22 Material wire isolation PVC Material property wire insulation CFC-, cadmium-, silicone- and lead-free Shore hardness wire isolation 43 ±5 D Wire-Ø incl. isolation 1.25 mm ±5% Color/numbering of wires black similar to RAL 9005 Stranding combination 3 wires twisted Shield no	Cable weight [g/m]	
Single wire Ø (core) O.1 mm Construction (core) 42× 0.1 mm (multi-strand wire class 6) Diameter (core) 3× 0.34 mm² AWG Similar to AWG 22 Material wire isolation PVC Material property wire insulation CFC-, cadmium-, silicone- and lead-free Shore hardness wire isolation 43 ±5 D Wire-Ø incl. isolation 1.25 mm ±5% Color/numbering of wires black similar to RAL 9005 Stranding combination 3 wires twisted Shield no	Material wire	Cu wire, bare
Construction (core) 42× 0.1 mm (multi-strand wire class 6) Diameter (core) 3× 0.34 mm² AWG similar to AWG 22 Material wire isolation PVC Material property wire insulation CFC-, cadmium-, silicone- and lead-free Shore hardness wire isolation 43 ±5 D Wire-Ø incl. isolation 1.25 mm ±5% Color/numbering of wires black similar to RAL 9005 Stranding combination 3 wires twisted Shield no	Resistor (core)	max. 57 Ω/km (20 °C)
Diameter (core) 3× 0.34 mm² AWG similar to AWG 22 Material wire isolation PVC Material property wire insulation CFC-, cadmium-, silicone- and lead-free Shore hardness wire isolation 43 ±5 D Wire-Ø incl. isolation 1.25 mm ±5% Color/numbering of wires black similar to RAL 9005 Stranding combination 3 wires twisted Shield no	Single wire Ø (core)	0.1 mm
AWG similar to AWG 22 Material wire isolation PVC Material property wire insulation CFC-, cadmium-, silicone- and lead-free Shore hardness wire isolation 43 ±5 D Wire-Ø incl. isolation 1.25 mm ±5% Color/numbering of wires black similar to RAL 9005 Stranding combination 3 wires twisted Shield no	Construction (core)	42× 0.1 mm (multi-strand wire class 6)
Material wire isolation PVC Material property wire insulation CFC-, cadmium-, silicone- and lead-free Shore hardness wire isolation 43 ±5 D Wire-Ø incl. isolation 1.25 mm ±5% Color/numbering of wires black similar to RAL 9005 Stranding combination 3 wires twisted Shield no	Diameter (core)	3× 0.34 mm²
Material property wire insulation CFC-, cadmium-, silicone- and lead-free Shore hardness wire isolation 43 ±5 D Wire-Ø incl. isolation 1.25 mm ±5% Color/numbering of wires black similar to RAL 9005 Stranding combination 3 wires twisted Shield no	AWG	similar to AWG 22
Shore hardness wire isolation 43 ±5 D Wire-Ø incl. isolation 1.25 mm ±5% Color/numbering of wires black similar to RAL 9005 Stranding combination 3 wires twisted Shield no	Material wire isolation	PVC
Wire-Ø incl. isolation 1.25 mm ±5% Color/numbering of wires black similar to RAL 9005 Stranding combination 3 wires twisted Shield no	Material property wire insulation	CFC-, cadmium-, silicone- and lead-free
Color/numbering of wires black similar to RAL 9005 Stranding combination 3 wires twisted Shield no	Shore hardness wire isolation	43 ±5 D
Stranding combination 3 wires twisted Shield no	Wire-Ø incl. isolation	1.25 mm ±5%
Shield no	Color/numbering of wires	black similar to RAL 9005
	Stranding combination	3 wires twisted
Material jacket PUR/PVC	Shield	no
	Material jacket	PUR/PVC



Material property (jacket)	CFC-, halogen-, cadmium-, silicone- and lead-free, matt, low-adhesion, machine easy to process, abrasion-resistant, hydrolysis and microbial resistant
Shore hardness jacket	80 ±5 A (PVC-under jacket); 85 ±5 A (PUR-jacket)
Outer-Ø (jacket)	4.3 mm ±5%
Color jacket	black
chemical resistance	good resistance to oil, gasoline and chemicals
Nominal voltage	UL 300 V AC
Test voltage	2000 V AC
Current load capacity	to DIN VDE 0298-4
Temperature range (fixed)	-30+80 °C
Temperature range (mobile)	-5+80 °C
Bending radius (fixed)	10× outer Ø
Bending radius (dynamic)	15× outer Ø
No. of bending cycles (C-track)	max. 2 Mio. (25 °C)
Travel speed (C-track)	max. 3.3 m/s
Acceleration (C-track)	max. 5 m/s ²