

M12 male 0° / M12 female 90° A-cod.

PVC 4x0.34 bk UL/CSA 2.1m

Male straight - female 90°

M12 - M12, 4-pole

Art-No. 7005 - M12 Lite - (plastic hexagonal screw) on request

Plastic housings with good resistance against chemicals and oils.

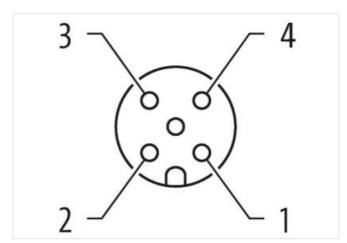
The resistance to aggressive media should be individually tested for your application. Further details on request.

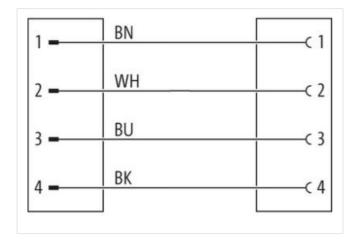
Further cable lengths on request.

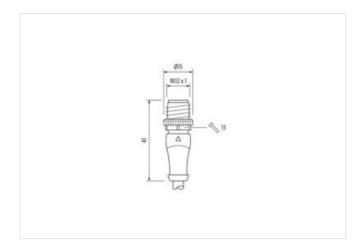
Link to Product

Illustration



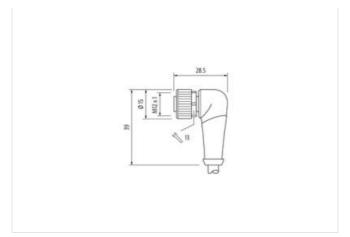


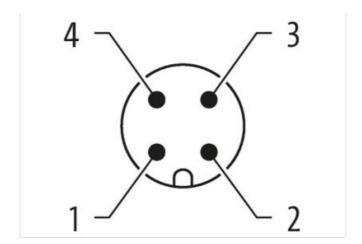






stay connected





Product may differ from Image













Mounting method in Family construction form Mounting method Not suitable for corrugated tube (internal Ø) 1 Material Full Midth across flats Sugree of protection (EN IEC 60529) 11 Side 2 Tightening torque 0	0,6 Nm
Mounting method in Family construction form Mounting method Not suitable for corrugated tube (internal Ø) 1 Material Full Midth across flats Sugree of protection (EN IEC 60529) 11 Side 2 Tightening torque 0	0,6 Nm
Family construction form Thread Nusuitable for corrugated tube (internal ∅) Material Width across flats Degree of protection (EN IEC 60529) Side 2 Tightening torque	
Thread Note that the formula of th	inserted, screwed
suitable for corrugated tube (internal Ø) Material Width across flats Degree of protection (EN IEC 60529) Side 2 Tightening torque	M12
Material F Width across flats S Degree of protection (EN IEC 60529) II Side 2 Tightening torque 0	M12 x 1
Width across flats Degree of protection (EN IEC 60529) Side 2 Tightening torque	10 mm
Degree of protection (EN IEC 60529) Side 2 Tightening torque	PUR
Side 2 Tightening torque 0	SW13
Tightening torque 0	IP65, IP66K, IP67
<u> </u>	
Mounting method in	0,6 Nm
	inserted, screwed
Family construction form N	M12
Thread N	M12 x 1
suitable for corrugated tube (internal Ø)	10 mm
Material F	PUR
Width across flats	SW13
Degree of protection (EN IEC 60529)	IP65, IP66K, IP67
Commercial data	
ECLASS-6.0	27279218
ECLASS-7.0 2	27279218
ECLASS-8.0 2	27279218
ECLASS-9.0 2	27060311
ECLASS-10.1 2	27060311
ECLASS-11.1 2	27060311
ECLASS-12.0 2	27060311
ETIM-5.0 E	EC001855
customs tariff number 8	85444290
GTIN 4	4048879177801
Packaging unit 1	
Electrical data Supply	1

The information in this Product-PDF has been compiled with the utmost care. Liability for the correctness completeness and topicality of the information is restricted to gross negligence. Version: 2024-05-19



stay connected

Operating voltage AC max.	250 V
Operating voltage DC max.	250 V
Operating voltage AC (UL-listed)	30 V
Operating voltage DC (UL-listed)	30 V
Current operating per contact max.	4 A
Installation Connection	
Mounting set	M12 x 1
Device protection Electrical	
Additional condition protection degree	inserted, screwed
Pollution Degree	3
Material group (IEC 60664-1)	<u> </u>
Mechanical data Material data	
Coating locking	Nickeled
Coating footing	nickel plated
Locking material	Zinc die-casting
Material screw connection	Zinc die-casting
Mechanical data Mounting data	
Mounting method	inserted, screwed, Shaking protection
Environmental characteristics Climatic	
Operating temperature min.	-25 °C
Operating temperature max.	85 °C
Additional condition temperature range	depending on cable quality
Important installation notes	
Note on strain relief	Protect the connectors by suitable measures from mechanical loads, e.g. by the usage of cable ties.
Note on bending radius	Attention: Observe the permissible bending radii when laying cables, as the IP protection class can be endangered by excessive bending forces.
Conformity	
Product standard	DIN EN 61076-2-101 (M12)
Installation Cable	
wire arrangement	brown, black, blue, white
Cable identification	614
Cable Type	1
Jacket Color	black
Type of Certificate	cURus
Amount stranding	1
Stranding	4 wires twisted
wire arrangement	brown, black, blue, white
Cable weigth	40,7 g/m
Material jacket	PVC
Shore hardness jacket	85 ± 5 Shore A
Freedom from ingredients (jacket)	lead-free, cadmium-free, CFC-free, silicone-free
Outer-diameter (jacket)	5 mm
Tolerance outer diameter (sheath)	± 5 %
Material wire insulation	PVC
Amount wires	4
Outer diameter insulation	1,25 mm
Outer diameter tolerance core insulation	±5%
Shore hardness wire insulation	45 ± 5 Shore D
	good machinability
Material properties wire insulation	good machinability
Material properties wire insulation Ingredient freeness wire insulation	lead-free, cadmium-free, CFC-free, silicone-free



Diameter of single wires	0,15 mm
Conductor crosssection (wire)	0,34 mm²
Material conductor wire	Stranded copper wire, bare
Conductor type (wire)	Strand class 5
Nominal voltage AC max.	300 V
Current load capacity (standard)	to DIN VDE 0298-4
Current load capacity min. wire	4,8 A
Electrical resistance line constant wire	57 Ω/km @ 20 °C
AC withstand voltage (wire - wire)	2 kV @ 60 s
Power frequency withstand voltage (wire - jacket)	2 kV @ 60 s
Min. operating temperature (static)	-30 °C
Max. operating temperature (fixed)	80 °C
Operating temperature min. (dynamic)	-5 °C
Operating temperature max. (dynamic)	80 °C
UV resistance	DIN EN ISO 4892-2 A
Flame resistance	IEC 60332-2-2 UL 1581 § 1090 UL 1581 § 1100 FT2
chemical resistance	Good, application-related testing
Gasoline resistance	Good, application-related testing
Oil resistance	DIN EN 60811-404 Good, application-related testing
Bending radius (fixed)	5 x Outer diameter
Bending radius (dynamic)	10 x Outer diameter