

## M12 male 0° / M12 female 90° A-cod.

PUR 4x0.34 bk UL/CSA+robot+drag ch. 10m

Male straight – female 90° Zinc die casting, save-cover coated M12 – M12, 4-pole

Art-No. 7005 - M12 Lite - (plastic hexagonal screw) on request

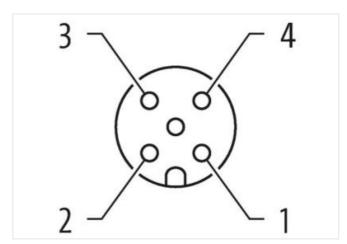
Plastic housings with good resistance against chemicals and oils.

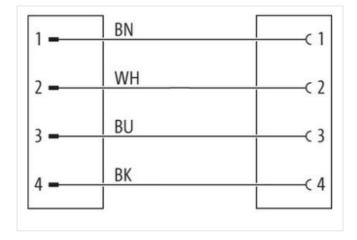
The resistance to aggressive media should be individually tested for your application. Further details on request. Further cable lengths on request.

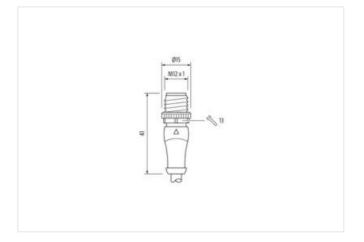
## **Link to Product**

## Illustration



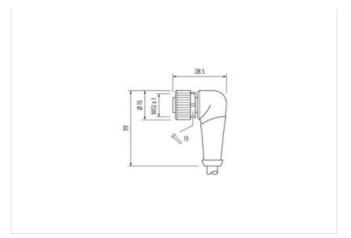


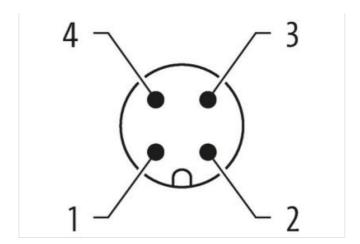






stay connected





Product may differ from Image













Tightening torque 0,6 Nm  Mounting method inserted, screwed  Family construction form M12  Thread M12 x 1  suitable for corrugated tube (internal Ø) 10 mm  Material PUR  Width across flats SW13  Degree of protection (EN IEC 60529) IP65, IP66K, IP67  Side 2  Tightening torque 0,6 Nm  Mounting method inserted, screwed  Family construction form M12  Thread M12 x 1  suitable for corrugated tube (internal Ø) 10 mm  Material PUR  Width across flats SW13  Degree of protection (EN IEC 60529) IP65, IP66K, IP67  Commercial data	
Mounting method inserted, screwed   Family construction form M12   Thread M12 x 1   suitable for corrugated tube (internal Ø) 10 mm   Material PUR   Width across flats SW13   Degree of protection (EN IEC 60529) IP65, IP66K, IP67   Side 2 Tightening torque 0,6 Nm   Mounting method inserted, screwed   Family construction form M12   Thread M12 x 1   suitable for corrugated tube (internal Ø) 10 mm   Material PUR   Width across flats SW13   Degree of protection (EN IEC 60529) IP65, IP66K, IP67	
Family construction form  Thread  M12 x 1  suitable for corrugated tube (internal Ø)  Material  PUR  Width across flats  Degree of protection (EN IEC 60529)  Fightening torque  O,6 Nm  Mounting method  Family construction form  M12  Thread  M12 x 1  suitable for corrugated tube (internal Ø)  Material  PUR  Width across flats  SW13  Degree of protection (EN IEC 60529)  IP65, IP66K, IP67	
Thread  suitable for corrugated tube (internal Ø)  Material  PUR  Width across flats  Degree of protection (EN IEC 60529)  Fightening torque  O,6 Nm  Mounting method  Family construction form  M12  Thread  M12 x 1  suitable for corrugated tube (internal Ø)  Material  PUR  Width across flats  SW13  Degree of protection (EN IEC 60529)  IP65, IP66K, IP67	
suitable for corrugated tube (internal Ø)  Material  PUR  Width across flats  Sw13  Degree of protection (EN IEC 60529)  IP65, IP66K, IP67  Side 2  Tightening torque  0,6 Nm  Mounting method  inserted, screwed  Family construction form  M12  Thread  M12 x 1  suitable for corrugated tube (internal Ø)  Material  PUR  Width across flats  Sw13  Degree of protection (EN IEC 60529)  IP65, IP66K, IP67	
Material       PUR         Width across flats       SW13         Degree of protection (EN IEC 60529)       IP65, IP66K, IP67         Side 2         Tightening torque       0,6 Nm         Mounting method       inserted, screwed         Family construction form       M12         Thread       M12 x 1         suitable for corrugated tube (internal Ø)       10 mm         Material       PUR         Width across flats       SW13         Degree of protection (EN IEC 60529)       IP65, IP66K, IP67	
Width across flats       SW13         Degree of protection (EN IEC 60529)       IP65, IP66K, IP67         Side 2         Tightening torque       0,6 Nm         Mounting method       inserted, screwed         Family construction form       M12         Thread       M12 x 1         suitable for corrugated tube (internal Ø)       10 mm         Material       PUR         Width across flats       SW13         Degree of protection (EN IEC 60529)       IP65, IP66K, IP67	
Degree of protection (EN IEC 60529)  Side 2  Tightening torque  0,6 Nm  Mounting method  Family construction form  M12  Thread  M12 x 1  suitable for corrugated tube (internal Ø)  Material  PUR  Width across flats  SW13  Degree of protection (EN IEC 60529)  IP65, IP66K, IP67	
Side 2         Tightening torque       0,6 Nm         Mounting method       inserted, screwed         Family construction form       M12         Thread       M12 x 1         suitable for corrugated tube (internal Ø)       10 mm         Material       PUR         Width across flats       SW13         Degree of protection (EN IEC 60529)       IP65, IP66K, IP67	
Tightening torque 0,6 Nm  Mounting method inserted, screwed  Family construction form M12  Thread M12 x 1  suitable for corrugated tube (internal Ø) 10 mm  Material PUR  Width across flats SW13  Degree of protection (EN IEC 60529) IP65, IP66K, IP67	
Mounting method inserted, screwed  Family construction form M12  Thread M12 x 1  suitable for corrugated tube (internal Ø) 10 mm  Material PUR  Width across flats SW13  Degree of protection (EN IEC 60529) IP65, IP66K, IP67	
Family construction form       M12         Thread       M12 x 1         suitable for corrugated tube (internal Ø)       10 mm         Material       PUR         Width across flats       SW13         Degree of protection (EN IEC 60529)       IP65, IP66K, IP67	
Thread         M12 x 1           suitable for corrugated tube (internal Ø)         10 mm           Material         PUR           Width across flats         SW13           Degree of protection (EN IEC 60529)         IP65, IP66K, IP67	
suitable for corrugated tube (internal Ø)         10 mm           Material         PUR           Width across flats         SW13           Degree of protection (EN IEC 60529)         IP65, IP66K, IP67	
Material PUR Width across flats SW13  Degree of protection (EN IEC 60529) IP65, IP66K, IP67	
Width across flats SW13  Degree of protection (EN IEC 60529) IP65, IP66K, IP67	
Degree of protection (EN IEC 60529) IP65, IP66K, IP67	
Commercial data	
ECLASS-6.0 27279218	
ECLASS-7.0 27279218	
ECLASS-8.0 27279218	
ECLASS-9.0 27060311	
ECLASS-10.1 27060311	
ECLASS-11.1 27060311	
ECLASS-12.0 27060311	
ETIM-5.0 EC001855	
customs tariff number 85444290	
GTIN 4048879306447	
Packaging unit 1	
Electrical data   Supply	



stay connected

Operating voltage AC max.	250 V
Operating voltage DC max.	250 V
Operating voltage AC (UL-listed)	30 V
Operating voltage DC (UL-listed)	30 V
Current operating per contact max.	4 A
Installation   Connection	
Mounting set	M12 x 1
Device protection   Electrical	
Additional condition protection degree	inserted, screwed
Pollution Degree	3
Material group (IEC 60664-1)	_ <u>·</u>
Mechanical data   Material data	
Coating locking	safe-cover coated
Coating footing	nickel plated
Locking material	Zinc die-casting
Material screw connection	Zinc die-casting  Zinc die-casting
Mechanical data   Mounting data	
Mounting method	inserted, screwed, Shaking protection
Environmental characteristics   Climatic	
Operating temperature min.	-25 °C
Operating temperature max.	85 °C
Additional condition temperature range	depending on cable quality
Important installation notes	
Note on strain relief	Protect the connectors by suitable measures from mechanical loads, e.g. by the usage of cable ties.
Note on bending radius	<b>Attention:</b> Observe the permissible bending radii when laying cables, as the IP protection class can be endangered by excessive bending forces.
Conformity	
Product standard	DIN EN 61076-2-101 (M12)
Installation   Cable	
wire arrangement	brown, black, blue, white
Cable identification	654
Cable Type	5
Jacket Color	black
Type of Certificate	cURus
Amount stranding	1
Stranding	4 wires twisted
wire arrangement	brown, black, blue, white
Cable weigth	36,3 g/m
Material jacket	PUR
Shore hardness jacket	58 ± 3 Shore D
Freedom from ingredients (jacket)	lead-free, cadmium-free, CFC-free, halogen-free, silicone-free
Outer-diameter (jacket)	4,7 mm
Tolerance outer diameter (sheath)	± 5 %
Material wire insulation	PP
Amount wires	4
Outer diameter insulation	1,25 mm
Outer diameter tolerance core insulation	±5%
Shore hardness wire insulation	74 ± 3 Shore D
Ingredient freeness wire insulation	lead-free, cadmium-free, CFC-free, halogen-free, silicone-free
Amount strands (wire)	42

The information in this Product-PDF has been compiled with the utmost care. Liability for the correctness completeness and topicality of the information is restricted to gross negligence. Version: 2024-05-18



Conductor crosssection (wire)	0,34 mm²
Material conductor wire	Stranded copper wire, bare
Conductor type (wire)	strand class 6
Nominal voltage AC max.	300 V
Current load capacity (standard)	to DIN VDE 0298-4
Current load capacity min. wire	4,8 A
Electrical resistance line constant wire	60 Ω/km @ 20 °C
AC withstand voltage (wire - wire)	2,5 kV @ 60 s
Power frequency withstand voltage (wire - jacket)	2,5 kV @ 60 s
Min. operating temperature (static)	-40 °C
Max. operating temperature (fixed)	80 °C / 90 °C @ 10000 h Operation
Operating temperature min. (dynamic)	-25 °C
Operating temperature max. (dynamic)	80 °C / 90 °C @ 10000 h Operation
UV resistance	DIN EN ISO 4892-2 A
Flame resistance	UL 1581 § 1100 FT2   IEC 60332-2-2   UL 1581 § 1090
chemical resistance	Good, application-related testing
Gasoline resistance	Good, application-related testing
Oil resistance	Good, application-related testing   DIN EN 60811-404
Bending radius (fixed)	5 x Outer diameter
Bending radius (dynamic)	10 x Outer diameter
No. of bending cycles (C-track)	10 Mio. @ 25 °C
Traversing distance (C-track)	5 m @ 25 °C   horizontal
Travel speed (C-track)	3,3 m/s @ 25 °C
No. of torsion cycles	1 Mio.
Torsion stress	± 360 °/m
Torsion speed	35 cycles/min