

4

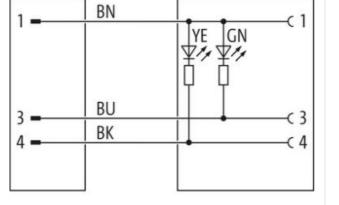
## M12 male 0° / M12 female 90° A-cod. LED

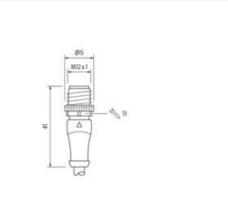
PUR 3x0.34 bk UL/CSA+drag ch. 0.9m

Male straight – female 90° M12 – M12, 3-pole 2× LED (PNP), (NPN) on request Art-No. 7005 - M12 Lite - (plastic hexagonal screw) on request Plastic housings with good resistance against chemicals and oils. The resistance to aggressive media should be individually tested for your application. Further details on request. Further cable lengths on request.

## Link to Product

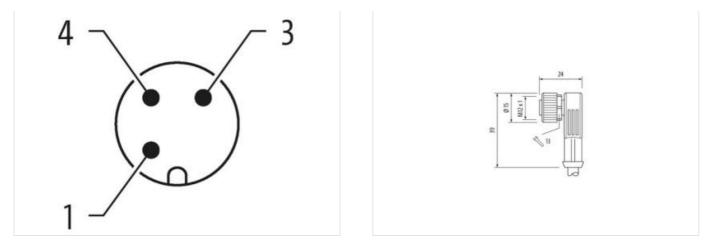






The information in this Product-PDF has been compiled with the utmost care. Liability for the correctness completeness and topicality of the information is restricted to gross negligence. Version: 2024-05-19





Product may differ from Image



Cable length	0,9 m
Side 1	
Tightening torque	0,6 Nm
Mounting method	inserted, screwed
Family construction form	M12
Thread	M12 x 1
suitable for corrugated tube (internal $\emptyset$ )	10 mm
Material	PUR
Width across flats	SW13
Degree of protection (EN IEC 60529)	IP65, IP66K, IP67
Side 2	
Tightening torque	0,6 Nm
Mounting method	inserted, screwed
Family construction form	M12
Thread	M12 x 1
suitable for corrugated tube (internal $\emptyset$ )	10 mm
Material	PUR
Width across flats	SW13
Commercial data	
ECLASS-6.0	27279218
ECLASS-7.0	27279218
ECLASS-8.0	27279218
ECLASS-9.0	27060311
ECLASS-10.1	27060311
ECLASS-11.1	27060311
ECLASS-12.0	27060311
ETIM-5.0	EC001855
customs tariff number	85444290
GTIN	4048879738262
Packaging unit	1
Electrical data   Supply	
Operating voltage DC	24 V

The information in this Product-PDF has been compiled with the utmost care. Liability for the correctness completeness and topicality of the information is restricted to gross negligence. Version: 2024-05-19



Operating voltage DC min	10.1/
Operating voltage DC min.	18 V
Operating voltage DC max.	30 V
Operating voltage DC max. (UL-listed)	30 V
Current operating per contact max.	4 A
Diagnostics	
Status indication LED	green, yellow
Installation   Connection	
Mounting set	M12 x 1
Device protection   Electrical	
Additional condition protection degree	inserted, screwed
Pollution Degree	3
Rated surge voltage	0,8 kV
Material group (IEC 60664-1)	
Mechanical data   Material data	
· · · ·	Nickeled
Coating locking Coating of fitting	nickel plated
Locking material	Zinc die-casting
Material screw connection	Zinc die-casting
Mechanical data   Mounting data	
Mounting method	inserted, screwed, Shaking protection
Environmental characteristics   Climatic	
Operating temperature min.	-25 °C
Operating temperature max.	85 °C
Additional condition temperature range	depending on cable quality
Important installation notes	
Note on strain relief	Protect the connectors by suitable measures from mechanical loads, e.g. by the usage of cable ties.
Note on bending radius	Attention: Observe the permissible bending radii when laying cables, as the IP protection class can be endangered by excessive bending forces.
Conformity	
Product standard	DIN EN 61076-2-101 (M12)
Product standard	DIN EN 61076-2-101 (M12)
Product standard Installation   Cable	
Product standard Installation   Cable Cable identification	633
Product standard Installation   Cable Cable identification Cable Type	633 3
Product standard Installation   Cable Cable identification Cable Type Jacket Color	633 3 black
Product standard Installation   Cable Cable identification Cable Type Jacket Color Type of Certificate	633 3 black cURus
Product standard Installation   Cable Cable identification Cable Type Jacket Color Type of Certificate Amount stranding	633 3 black cURus 1
Product standard Installation   Cable Cable identification Cable Type Jacket Color Type of Certificate Amount stranding Stranding	633 3 black cURus 1 3 wires twisted
Product standard Installation   Cable Cable identification Cable Type Jacket Color Type of Certificate Amount stranding Stranding wire arrangement	633 3 black cURus 1 3 wires twisted brown, black, blue
Product standard Installation   Cable Cable identification Cable Type Jacket Color Type of Certificate Amount stranding Stranding wire arrangement Cable weigth	633 3 black cURus 1 3 wires twisted brown, black, blue 29,7 g/m
Product standard Installation   Cable Cable identification Cable Type Jacket Color Type of Certificate Amount stranding Stranding wire arrangement Cable weigth Material jacket	633 3 black cURus 1 3 wires twisted brown, black, blue 29,7 g/m PUR
Product standard Installation   Cable Cable identification Cable Type Jacket Color Type of Certificate Amount stranding Stranding wire arrangement Cable weigth Material jacket Shore hardness jacket	633         3         black         cURus         1         3 wires twisted         brown, black, blue         29,7 g/m         PUR         90 ± 5 Shore A
Product standard Installation   Cable Cable identification Cable Type Jacket Color Type of Certificate Amount stranding Stranding wire arrangement Cable weigth Material jacket Shore hardness jacket Freedom from ingredients (jacket)	633         3         black         cURus         1         3 wires twisted         brown, black, blue         29,7 g/m         PUR         90 ± 5 Shore A         lead-free, cadmium-free, CFC-free, halogen-free, silicone-free
Product standard Installation   Cable Cable identification Cable Type Jacket Color Type of Certificate Amount stranding Stranding wire arrangement Cable weigth Material jacket Shore hardness jacket Freedom from ingredients (jacket) Outer-diameter (jacket)	633         3         black         cURus         1         3 wires twisted         brown, black, blue         29,7 g/m         PUR         90 ± 5 Shore A         lead-free, cadmium-free, CFC-free, halogen-free, silicone-free         4,1 mm
Product standard Installation   Cable Cable identification Cable Type Jacket Color Type of Certificate Amount stranding Stranding wire arrangement Cable weigth Material jacket Shore hardness jacket Freedom from ingredients (jacket) Outer-diameter (jacket) Tolerance outer diameter (sheath)	633         3         black         cURus         1         3 wires twisted         brown, black, blue         29,7 g/m         PUR         90 ± 5 Shore A         lead-free, cadmium-free, CFC-free, halogen-free, silicone-free         4,1 mm         ± 5 %
Product standard Installation   Cable Cable identification Cable Type Jacket Color Type of Certificate Amount stranding Stranding wire arrangement Cable weigth Material jacket Shore hardness jacket Freedom from ingredients (jacket) Outer-diameter (jacket) Tolerance outer diameter (sheath) Material wire insulation	633         3         black         cURus         1         3 wires twisted         brown, black, blue         29,7 g/m         PUR         90 ± 5 Shore A         lead-free, cadmium-free, CFC-free, halogen-free, silicone-free         4,1 mm         ± 5 %         PP
Product standard Installation   Cable Cable identification Cable Type Jacket Color Type of Certificate Amount stranding Stranding wire arrangement Cable weigth Material jacket Shore hardness jacket Freedom from ingredients (jacket) Outer-diameter (jacket) Tolerance outer diameter (sheath) Material wire insulation Amount wires	633         3         black         cURus         1         3 wires twisted         brown, black, blue         29,7 g/m         PUR         90 ± 5 Shore A         lead-free, cadmium-free, CFC-free, halogen-free, silicone-free         4,1 mm         ± 5 %         PP         3
Product standard Installation   Cable Cable identification Cable Type Jacket Color Type of Certificate Amount stranding Stranding wire arrangement Cable weigth Material jacket Shore hardness jacket Freedom from ingredients (jacket) Outer-diameter (jacket) Tolerance outer diameter (sheath) Material wire insulation	633         3         black         cURus         1         3 wires twisted         brown, black, blue         29,7 g/m         PUR         90 ± 5 Shore A         lead-free, cadmium-free, CFC-free, halogen-free, silicone-free         4,1 mm         ± 5 %         PP
Product standard Installation   Cable Cable identification Cable Type Jacket Color Type of Certificate Amount stranding Stranding wire arrangement Cable weigth Material jacket Shore hardness jacket Freedom from ingredients (jacket) Outer-diameter (jacket) Tolerance outer diameter (sheath) Material wire insulation Amount wires Outer diameter insulation	633         3         black         cURus         1         3 wires twisted         brown, black, blue         29,7 g/m         PUR         90 ± 5 Shore A         lead-free, cadmium-free, CFC-free, halogen-free, silicone-free         4,1 mm         ± 5 %         PP         3         1,25 mm         ± 5 %
Product standard Installation   Cable Cable identification Cable Type Jacket Color Type of Certificate Amount stranding Stranding wire arrangement Cable weigth Material jacket Shore hardness jacket Freedom from ingredients (jacket) Outer-diameter (jacket) Tolerance outer diameter (sheath) Material wire insulation Amount wires Outer diameter insulation Outer diameter tolerance core insulation	633         3         black         cURus         1         3 wires twisted         brown, black, blue         29,7 g/m         PUR         90 ± 5 Shore A         lead-free, cadmium-free, CFC-free, halogen-free, silicone-free         4,1 mm         ± 5 %         PP         3         1,25 mm         ± 5 %         70 ± 5 Shore D
Product standard         Installation   Cable         Cable identification         Cable Type         Jacket Color         Type of Certificate         Amount stranding         Stranding         wire arrangement         Cable weigth         Material jacket         Shore hardness jacket         Freedom from ingredients (jacket)         Outer-diameter (jacket)         Tolerance outer diameter (sheath)         Material wire insulation         Amount wires         Outer diameter tolerance core insulation         Shore hardness wire insulation	633         3         black         cURus         1         3 wires twisted         brown, black, blue         29,7 g/m         PUR         90 ± 5 Shore A         lead-free, cadmium-free, CFC-free, halogen-free, silicone-free         4,1 mm         ± 5 %         PP         3         1,25 mm         ± 5 %

The information in this Product-PDF has been compiled with the utmost care. Liability for the correctness completeness and topicality of the information is restricted to gross negligence. Version: 2024-05-19



Diameter of single wires	0,1 mm
Conductor crosssection (wire)	0,34 mm <sup>2</sup>
Material conductor wire	Stranded copper wire, bare
Conductor type (wire)	strand class 6
Traversing distance (C-track)	10 m @ 25 °C   horizontal
Nominal voltage AC max.	300 V
Current load capacity (standard)	to DIN VDE 0298-4
Current load capacity min. wire	6 A
Electrical resistance line constant wire	57 Ω/km @ 20 °C
AC withstand voltage (wire - wire)	2,5 kV @ 60 s
Power frequency withstand voltage (wire - jacket)	2,5 kV @ 60 s
Min. operating temperature (static)	-40 °C
Max. operating temperature (fixed)	80 °C / 90 °C @ 10000 h Operation
Operating temperature min. (dynamic)	-25 °C
Operating temperature max. (dynamic)	80 °C / 90 °C @ 10000 h Operation
UV resistance	DIN EN ISO 4892-2 A
Flame resistance	UL 1581 § 1090   UL 1581 § 1100 FT2   IEC 60332-2-2
chemical resistance	Good, application-related testing
Gasoline resistance	Good, application-related testing
Oil resistance	Good, application-related testing   DIN EN 60811-404
Bending radius (fixed)	5 x Outer diameter
Bending radius (dynamic)	10 x Outer diameter
Travel speed (C-track)	10 Mio. @ 25 °C
No. of torsion cycles	2 Mio.
Torsion stress	± 180 °/m
Torsion speed	35 cycles/min

The information in this Product-PDF has been compiled with the utmost care. Liability for the correctness completeness and topicality of the information is restricted to gross negligence. Version: 2024-05-19