

M12 male 0° / M8 female 90° A-cod. LED

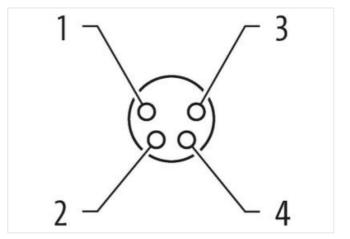
PUR 4x0.25 bk UL/CSA+robot+drag ch. 5m

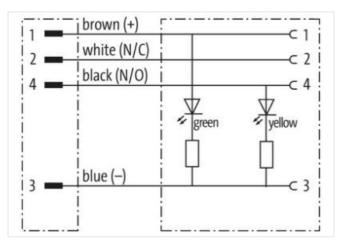
Male straight – female 90° M12 – M8, 4-pole 2× LED (PNP), (NPN) on request Art-No. 7005 - M12 Lite - (plastic hexagonal screw) on request Plastic housings with good resistance against chemicals and oils. The resistance to aggressive media should be individually tested for your application. Further details on request. Further cable lengths on request.

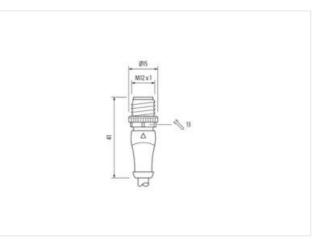
Link to Product

Illustration



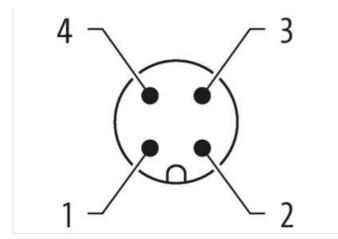


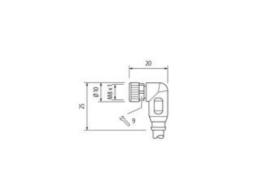




The information in this Product-PDF has been compiled with the utmost care. Liability for the correctness completeness and topicality of the information is restricted to gross negligence. Version: 2024-05-02







Product may differ from Image



Mounting method inserted, screwed Family construction form M12 Thread M12 × 1 Suitable for corrugated tube (internal Ø) 10 mm Coding A Material PUR Width across flats SW13 Degree of protection (EN IEC 60529) IP66K, IP67 Side 2 Tipthening torque 0.4 Mm Mounting method inserted, screwed Family construction form M8 Thread M8 × 1 suitable for corrugated tube (internal Ø) 6.5 mm Coding A Material PUR Width across flats SW9 Degree of protection (EN IEC 60529) IP6K, IP67 Commercial data CUR ECLASS-6.0 27279218 ECLASS-7.0 27279218 ECLASS-9.0 27060311 ECLASS-11.1 27060311 ECLASS-12.0 27060311	Cable length	5 m
Mounting method inserted, screwed Family construction form M12 Thread M12 x 1 suitable for corrugated tube (internal Ø) 10 mm Coding A Material PUR Width across flats SW13 Degree of protection (EN IEC 60529) IP66K, IP67 Side 2	Side 1	
Family construction form M12 Thread M12 x 1 suitable for corrugated tube (internal Ø) 10 mm Coding A Material PUR Width across flats SW13 Degree of protection (EN IEC 60529) IP66K, IP67 Side 2 Tightening torque 0.4 Nm Mountg method inserted, screwed Family construction form M8 Thread M8 x 1 suitable for corrugated tube (internal Ø) 6.5 mm Coding A Material PUR Width across flats SW9 Degree of protection (EN IEC 60529) IP66K, IP67 Coding A Material PUR Width across flats SW9 Degree of protection (EN IEC 60529) IP66K, IP67 Commercial data 27279218 ECLASS-6.0 27279218 ECLASS-7.0 27279218 ECLASS-8.0 27279218 ECLASS-10.1 27060311 ECLASS-11.1	Tightening torque	0,6 Nm
Thread M12 x 1 suitable for corrugated tube (internal Ø) 10 mm Coding A Material PUR Width across flats SW13 Degree of protection (EN IEC 60529) IP66K, IP67 Side 2 IP66K, IP67 Mounting method inserted, screwed Family construction form M8 Thread M8 x 1 Suitable for corrugated tube (internal Ø) 6,5 mm Coding A Material PUR Width across flats SW9 Degree of protection (EN IEC 60529) IP66K, IP67 Coding A Material PUR Width across flats SW9 Degree of protection (EN IEC 60529) IP66K, IP67 Commercial data 27279218 ECLASS-0.0 27279218 ECLASS-7.0 27279218 ECLASS-8.0 27260311 ECLASS-10.1 27060311 ECLASS-10.1 27060311 ECLASS-11.1 27060311 ECLASS-12.	Mounting method	inserted, screwed
suitable for corrugated tube (internal Ø)10 mmCodingAMaterialPURWidh across flatsSW13Degree of protection (EN IEC 60529)IP66K, IP67Side 2IP66K, IP67Mounting methodinserted, screwedFamily construction formM8ThreadM8 x 1suitable for corrugated tube (internal Ø)6,5 mmCodingAMaterialPURWidh across flatsSW9Degree of protection (EN IEC 60529)IP66K, IP67Commercial dataSU9Degree of protection (EN IEC 60529)IP66K, IP67Commercial data27279218ECLASS-6.027279218ECLASS-7.027279218ECLASS-10.127060311ECLASS-10.127060311ECLASS-11.127060311ECLASS-12.027060311	Family construction form	M12
CodingAMaterialPURWidth across flatsSW13Degree of protection (EN IEC 60529)IP66K, IP67Side 2Tightening torque0,4 NmMouning methodinserted, screwedFamily construction formM8ThreadM8 x 1suitable for corrugated tube (internal Ø)6,5 mmCodingAMaterialPURWidth across flatsSW9Degree of protection (EN IEC 60529)IP66K, IP67Commercial data27279218ECLASS-6.027279218ECLASS-7.027279218ECLASS-9.027060311ECLASS-10.127060311ECLASS-11.127060311ECLASS-12.027060311	Thread	M12 x 1
Material PUR Width across flats SW13 Degree of protection (EN IEC 60529) IP66K, IP67 Side 2 Image: State St	suitable for corrugated tube (internal Ø)	10 mm
Width across flats SW13 Degree of protection (EN IEC 60529) IP66K, IP67 Side 2 Protection (EN IEC 60529) IP66K, IP67 Mounting method inserted, screwed Image: Screwed <t< td=""><td>Coding</td><td>A</td></t<>	Coding	A
Degree of protection (EN IEC 60529) IP66K, IP67 Side 2 Ifightening torque 0,4 Nm Mounting method inserted, screwed Immediate Immediat <	Material	PUR
Side 2 Tightening torque 0,4 Nm Mounting method inserted, screwed Family construction form M8 Thread M8 x 1 suitable for corrugated tube (internal Ø) 6,5 mm Coding A Material PUR Width across flats SW9 Degree of protection (EN IEC 60529) IP66K, IP67 CotLASS-6.0 27279218 ECLASS-6.0 27279218 ECLASS-7.0 27279218 ECLASS-8.0 27279218 ECLASS-9.0 27060311 ECLASS-10.1 27060311 ECLASS-11.1 27060311 ECLASS-12.0 27060311	Width across flats	SW13
Tightening torque 0,4 Nm Mounting method inserted, screwed Family construction form M8 Thread M8 x 1 suitable for corrugated tube (internal Ø) 6,5 mm Coding A Material PUR Width across flats SW9 Degree of protection (EN IEC 60529) IP66K, IP67 Commercial data 27279218 ECLASS-6.0 27279218 ECLASS-7.0 27279218 ECLASS-8.0 27279218 ECLASS-9.0 27060311 ECLASS-10.1 27060311 ECLASS-11.1 27060311 ECLASS-12.0 27060311	Degree of protection (EN IEC 60529)	IP66K, IP67
Bonding method inserted, screwed Family construction form M8 Thread M8 x 1 suitable for corrugated tube (internal Ø) 6,5 mm Coding A Material PUR Width across flats SW9 Degree of protection (EN IEC 60529) IP66K, IP67 Commercial data ECLASS-6.0 27279218 ECLASS-7.0 27279218 ECLASS-8.0 27279218 ECLASS-9.0 27060311 ECLASS-10.1 27060311 ECLASS-11.1 27060311 ECLASS-12.0 27060311	Side 2	
Family construction form M8 Thread M8 x 1 suitable for corrugated tube (internal Ø) 6,5 mm Coding A Material PUR Width across flats SW9 Degree of protection (EN IEC 60529) IP66K, IP67 Commercial data ECLASS-6.0 27279218 ECLASS-7.0 27279218 ECLASS-8.0 27279218 ECLASS-9.0 27060311 ECLASS-10.1 27060311 ECLASS-11.1 27060311 ECLASS-12.0 27060311	Tightening torque	0,4 Nm
Thread M8 x 1 suitable for corrugated tube (internal Ø) 6,5 mm Coding A Material PUR Width across flats SW9 Degree of protection (EN IEC 60529) IP66K, IP67 Commercial data 27279218 ECLASS-6.0 27279218 ECLASS-7.0 27279218 ECLASS-9.0 27279218 ECLASS-9.0 27060311 ECLASS-1.1 27060311 ECLASS-1.1 27060311	Mounting method	inserted, screwed
suitable for corrugated tube (internal Ø) 6,5 mm Coding A Material PUR Width across flats SW9 Degree of protection (EN IEC 60529) IP66K, IP67 Commercial data ECLASS-6.0 27279218 ECLASS-7.0 27279218 ECLASS-8.0 27279218 ECLASS-9.0 27060311 ECLASS-10.1 27060311 ECLASS-11.1 27060311 ECLASS-12.0 27060311	Family construction form	M8
Coding A Material PUR Width across flats SW9 Degree of protection (EN IEC 60529) IP66K, IP67 Commercial data 27279218 ECLASS-6.0 27279218 ECLASS-8.0 27279218 ECLASS-9.0 27060311 ECLASS-10.1 27060311 ECLASS-11.1 27060311 ECLASS-12.0 27060311	Thread	M8 x 1
PUR Width across flats SW9 Degree of protection (EN IEC 60529) IP66K, IP67 Commercial data 27279218 ECLASS-6.0 27279218 ECLASS-8.0 27279218 ECLASS-9.0 27060311 ECLASS-10.1 27060311 ECLASS-11.1 27060311 ECLASS-12.0 27060311	suitable for corrugated tube (internal \emptyset)	6,5 mm
Width across flats SW9 Degree of protection (EN IEC 60529) IP66K, IP67 Commercial data ECLASS-6.0 27279218 ECLASS-7.0 27279218 ECLASS-8.0 27279218 ECLASS-9.0 27060311 ECLASS-10.1 27060311 ECLASS-11.1 27060311 ECLASS-12.0 27060311	Coding	A
Degree of protection (EN IEC 60529) IP66K, IP67 Commercial data ECLASS-6.0 27279218 ECLASS-7.0 27279218 27279218 ECLASS-8.0 27279218 27279218 ECLASS-9.0 27060311 27060311 ECLASS-10.1 27060311 27060311 ECLASS-11.1 27060311 27060311	Material	PUR
Commercial data ECLASS-6.0 27279218 ECLASS-7.0 27279218 ECLASS-8.0 27279218 ECLASS-9.0 27060311 ECLASS-10.1 27060311 ECLASS-11.1 27060311 ECLASS-12.0 27060311	Width across flats	SW9
ECLASS-6.0 27279218 ECLASS-7.0 27279218 ECLASS-8.0 27279218 ECLASS-9.0 27060311 ECLASS-10.1 27060311 ECLASS-11.1 27060311 ECLASS-12.0 27060311	Degree of protection (EN IEC 60529)	IP66K, IP67
ECLASS-7.0 27279218 ECLASS-8.0 27279218 ECLASS-9.0 27060311 ECLASS-10.1 27060311 ECLASS-11.1 27060311 ECLASS-12.0 27060311	Commercial data	
ECLASS-8.0 27279218 ECLASS-9.0 27060311 ECLASS-10.1 27060311 ECLASS-11.1 27060311 ECLASS-12.0 27060311	ECLASS-6.0	27279218
ECLASS-9.0 27060311 ECLASS-10.1 27060311 ECLASS-11.1 27060311 ECLASS-12.0 27060311	ECLASS-7.0	27279218
ECLASS-10.1 27060311 ECLASS-11.1 27060311 ECLASS-12.0 27060311	ECLASS-8.0	27279218
ECLASS-11.1 27060311 ECLASS-12.0 27060311	ECLASS-9.0	27060311
ECLASS-12.0 27060311	ECLASS-10.1	27060311
	ECLASS-11.1	27060311
	ECLASS-12.0	27060311
ETIM-5.0 EC001855	ETIM-5.0	EC001855
customs tariff number 85444290	customs tariff number	85444290
GTIN 4048879772563	GTIN	4048879772563
Packaging unit 1	Packaging unit	1

The information in this Product-PDF has been compiled with the utmost care. Liability for the correctness completeness and topicality of the information is restricted to gross negligence. Version: 2024-05-02



Electrical data | Supply

Electrical data Supply	
Operating voltage DC	24 V
Operating voltage DC min.	18 V
Operating voltage DC max.	30 V
Operating voltage DC max. (UL-listed)	30 V
Current operating per contact max.	4 A
Diagnostics	
Status indication LED	green, yellow
Device protection Electrical	
Additional condition protection degree	inserted, screwed
Pollution Degree	3
Rated surge voltage	0.8 kV
Material group (IEC 60664-1)	
	•
Mechanical data Material data	
Coating locking	safe-cover coated
Coating of fitting	nickel plated
Locking material	Zinc die-casting
Material screw connection	Zinc die-casting
Mechanical data Mounting data	
Mounting method	inserted, screwed, Shaking protection
Environmental characteristics Climatic	
Operating temperature min.	-25 °C
Operating temperature max.	80 °C
Additional condition temperature range	depending on cable quality
Important installation notes	
Note on strain relief	Protect the connectors by suitable measures from mechanical loads, e.g. by the usage of cable ties.
Note on bending radius	Attention: Observe the permissible bending radii when laying cables, as the IP protection class can be endangered by excessive bending forces.
Conformity	
Product standard	DIN EN 61076-2-101 (M12), DIN EN 61076-2-114 (M8)
Installation Cable	
Cable identification	651
Cable Type	5
Jacket Color	black
Type of Certificate	cURus
Amount stranding	1
Stranding	4 wires twisted
wire arrangement	brown, black, blue, white
Cable weigth	31,9 g/m
Material jacket	PUR
Shore hardness jacket	58 ± 3 Shore D
Freedom from ingredients (jacket)	lead-free, cadmium-free, CFC-free, halogen-free, silicone-free
Outer-diameter (jacket)	4,7 mm
Tolerance outer diameter (sheath)	±5%
Material wire insulation	PP
Amount wires	4
Amount wires Outer diameter insulation	4 1,25 mm
Outer diameter insulation	1,25 mm
Outer diameter insulation Outer diameter tolerance core insulation	1,25 mm ± 5 %

The information in this Product-PDF has been compiled with the utmost care. Liability for the correctness completeness and topicality of the information is restricted to gross negligence. Version: 2024-05-02



Diameter of single wires	0,1 mm
Conductor crosssection (wire)	0,25 mm ²
Material conductor wire	Stranded copper wire, bare
Conductor type (wire)	strand class 6
Traversing distance (C-track)	5 m @ 25 °C horizontal
Nominal voltage AC max.	300 V
Current load capacity (standard)	to DIN VDE 0298-4
Current load capacity min. wire	3,6 A
Electrical resistance line constant wire	79 Ω/km @ 20 °C
AC withstand voltage (wire - wire)	2,5 kV @ 60 s
Power frequency withstand voltage (wire - jacket)	2,5 kV @ 60 s
Min. operating temperature (static)	-40 °C
Max. operating temperature (fixed)	80 °C / 90 °C @ 10000 h Operation
Operating temperature min. (dynamic)	-25 °C
Operating temperature max. (dynamic)	80 °C / 90 °C @ 10000 h Operation
UV resistance	DIN EN ISO 4892-2 A
Flame resistance	IEC 60332-2-2 UL 1581 § 1090 UL 1581 § 1100 FT2
chemical resistance	Good, application-related testing
Gasoline resistance	Good, application-related testing
Oil resistance	DIN EN 60811-404 Good, application-related testing
Bending radius (fixed)	5 x Outer diameter
Bending radius (dynamic)	10 x Outer diameter
No. of bending cycles (C-track)	10 Mio. @ 25 °C
No. of torsion cycles	1 Mio.
Torsion speed	35 cycles/min
Torsion stress	± 360 °/m

The information in this Product-PDF has been compiled with the utmost care. Liability for the correctness completeness and topicality of the information is restricted to gross negligence. Version: 2024-05-02