

## M12 male 90° / M8 female 0° A-cod.

PVC 3x0.25 gy UL/CSA 1.5m

Male 90° - female straight


M12 - M8, 3-pole

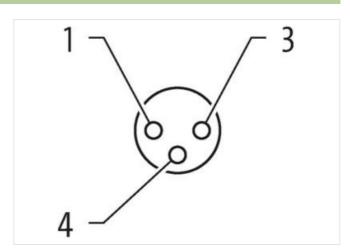
Plastic housings with good resistance against chemicals and oils.

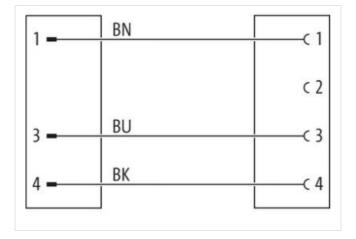
The resistance to aggressive media should be individually tested for your application. Further details on request. Further cable lengths on request.

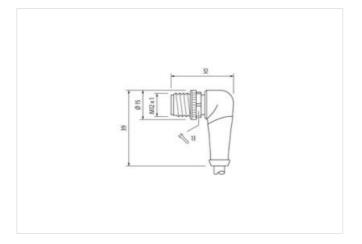
## **Link to Product**

## Illustration





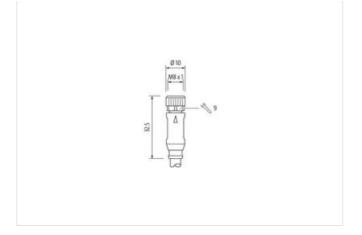






stay connected





Product may differ from Image











Cable length	1,5 m
Side 1	
Tightening torque	0,6 Nm
Mounting method	inserted, screwed
Family construction form	M12
Thread	M12 x 1
Material	PUR
Width across flats	SW13
Degree of protection (EN IEC 60529)	IP66K, IP67
Side 2	
Tightening torque	0,4 Nm
Mounting method	inserted, screwed
Family construction form	M8
Thread	M8 x 1
Material	PUR
Width across flats	SW9
Degree of protection (EN IEC 60529)	IP66K, IP67
Commercial data	
ECLASS-6.0	27279218
ECLASS-7.0	27279218
ECLASS-8.0	27279218
ECLASS-9.0	27060311
ECLASS-10.1	27060311
ECLASS-11.1	27060311
ECLASS-12.0	27060311
ETIM-5.0	EC001855
customs tariff number	85444290
GTIN	4048879158909
Packaging unit	1
Electrical data   Supply	
	050.1/
Operating voltage AC max.	250 V

The information in this Product-PDF has been compiled with the utmost care. Liability for the correctness completeness and topicality of the information is restricted to gross negligence. Version: 2024-05-05



stay connected

Device protection   Electrical		
dditional condition protection degree	inserted, screwed	
Rated surge voltage	1,5 kV	
Mechanical data   Material data		
Coating of fitting	nickel plated	
Material screw connection	Zinc die-casting	
Mechanical data   Mounting data		
Nounting method	inserted, screwed, Shaking protection	
Environmental characteristics   Climatic		
Operating temperature min.	-25 °C	
Operating temperature max.	85 °C	
additional condition temperature range	depending on cable quality	
· · · · · · · · · · · · · · · · · · ·	acpointing on outlie quality	
Important installation notes		
lote on strain relief	Protect the connectors by suitable measures from mechanical loads, e.g. by the usage of cable ties.	
lote on bending radius	<b>Attention:</b> Observe the permissible bending radii when laying cables, as the IP protection class can be endangered by excessive bending forces.	
Installation   Cable		
Cable identification	210	
Cable Type	1	
acket Color	gray	
ype of Certificate	cURus	
mount stranding	1	
Stranding	3 wires twisted	
vire arrangement	brown, black, blue	
Cable weigth	29,37 g/m	
Material jacket	PVC	
Shore hardness jacket	85 ± 5 Shore A	
reedom from ingredients (jacket)	lead-free, cadmium-free, CFC-free, silicone-free	
Outer-diameter (jacket)	4,5 mm	
olerance outer diameter (sheath)	±5%	
Material wire insulation	PVC	
mount wires	3	
Outer diameter insulation	1,25 mm	
Outer diameter tolerance core insulation	±5%	
Shore hardness wire insulation	45 ± 5 Shore D	
faterial properties wire insulation	good machinability	
ngredient freeness wire insulation	lead-free, cadmium-free, CFC-free, silicone-free	
mount strands (wire)	14	
Diameter of single wires	0,15 mm	
Conductor crosssection (wire)	0,15 mm <sup>2</sup>	
Agriculture of the second of t	Stranded copper wire, bare	
Conductor type (wire)	Stranded copper wire, bare Strand class 5	
Iominal voltage AC max.	300 V	
<u> </u>	to DIN VDE 0298-4	
Current load capacity (standard)	4,5 A	
Current load capacity min. wire		
Electrical resistance line constant wire	79 Ω/km @ 20 °C	
C withstand voltage (wire - wire)  Ower frequency withstand voltage (wire -	2 kV @ 60 s 2 kV @ 60 s	
acket)		
fin. operating temperature (static)	-30 °C	
Max. operating temperature (fixed)	80 °C	



Operating temperature min. (dynamic)	-5 °C
Operating temperature max. (dynamic)	80 °C
Flame resistance	UL 1581 § 1100 FT2   UL 1581 § 1090   IEC 60332-2-2
chemical resistance	Good, application-related testing
Gasoline resistance	Good, application-related testing
Oil resistance	DIN EN 60811-404   Good, application-related testing
Bending radius (fixed)	5 x Outer diameter
Bending radius (dynamic)	10 x Outer diameter