

## Y-Distributor M12 male / M12 female 90° A-cod. LED

PUR 3x0.34 gy UL/CSA+drag ch. 5m

Y-connector M12 – M12, 4/3-pole Male straight – females 90° A-coded

LED (yellow/green)


Art-No. 7005 - M12 Lite - (plastic hexagonal screw) on request

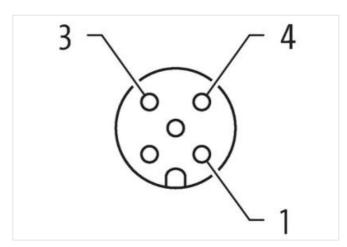
Plastic housings with good resistance against chemicals and oils.

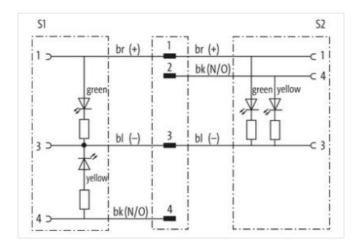
The resistance to aggressive media should be individually tested for your application. Further details on request. Further cable lengths on request.

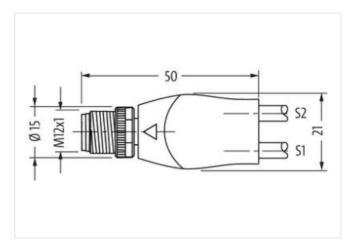
## **Link to Product**

## Illustration





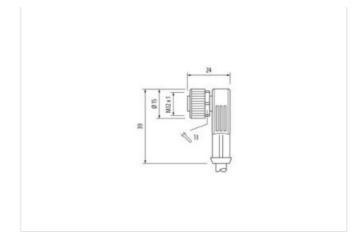






stay connected





Product may differ from Image





Cable length	5 m
Side 1	
Tightening torque	0,6 Nm
Mounting method	inserted, screwed
Coating contact	gold plated
Family construction form	M12
Thread	M12 x 1
suitable for corrugated tube (internal $\emptyset$ )	10 mm
Material contact	Copper alloy
Material	PUR
No. of poles	4
Width across flats	SW13
Degree of protection (EN IEC 60529)	IP65, IP66K, IP67
Side 2	
Tightening torque	0,6 Nm
Mounting method	inserted, screwed
Coating contact	gold plated
Family construction form	M12
Thread	M12 x 1
Material contact	Copper alloy
Material	PUR
No. of poles	3
Width across flats	SW13
Degree of protection (EN IEC 60529)	IP65, IP66K, IP67
Side 3	
Mounting method	inserted, screwed
Family construction form	M12
No. of poles	3
Commercial data	
ECLASS-6.0	27279218
ECLASS-7.0	27279218
ECLASS-8.0	27279218

The information in this Product-PDF has been compiled with the utmost care. Liability for the correctness completeness and topicality of the information is restricted to gross negligence. Version: 2024-05-09



stay connected

ECLASS-9.0	27060311
ECLASS-10.1	27060313
ECLASS-11.1	27060313
ECLASS-12.0	27060313
ETIM-5.0	EC001855
customs tariff number	85444290
GTIN	4048879155335
Packaging unit	1
Electrical data   Supply	
Operating voltage DC	24 V
Operating voltage DC min.	18 V
Operating voltage DC max.	30 V
Operating voltage DC max. (UL-listed)	30 V
Current operating per contact max.	4 A
Current consumption max.	5 mA
·	• · · · ·
Diagnostics	
Status indication LED	green, yellow
Installation   Connection	
Mounting set	M12 x 1
Device protection   Electrical	
Additional condition protection degree	inserted, screwed
Pollution Degree	3
Rated surge voltage	0,8 kV
Material group (IEC 60664-1)	I
Mechanical data   Material data	
Coating locking	Nickeled
Coating of fitting	nickel plated
Material gasket	FKM
Locking material	Zinc die-casting
Material screw connection	Zinc die-casting
Mechanical data   Mounting data	·
Mounting method	inserted, screwed, Shaking protection
Environmental characteristics   Climatic	
Operating temperature min.	-25 °C
Operating temperature max.	85 °C
Additional condition temperature range	depending on cable quality
	depending on cable quality
Important installation notes	
Note on strain relief	Protect the connectors by suitable measures from mechanical loads, e.g. by the usage of cable ties.
Note on bending radius	<b>Attention:</b> Observe the permissible bending radii when laying cables, as the IP protection class can be endangered by excessive bending forces.
Conformity	
Product standard	DIN EN 61076-2-101 (M12)
Installation   Cable	
Cable identification	233
Cable Type	3
Jacket Color	gray
Type of Certificate	cURus
Amount stranding	1
Stranding	3 wires twisted
wire arrangement	brown, black, blue
Traversing distance (C-track)	10 m @ 25 °C   horizontal

The information in this Product-PDF has been compiled with the utmost care. Liability for the correctness completeness and topicality of the information is restricted to gross negligence. Version: 2024-05-09



Cable weigth	29,7 g/m
Material jacket	PUR
Shore hardness jacket	90 ± 5 Shore A
Freedom from ingredients (jacket)	lead-free, cadmium-free, CFC-free, halogen-free, silicone-free
Outer-diameter (jacket)	4,1 mm
Tolerance outer diameter (sheath)	±5%
Material wire insulation	PP
Amount wires	3
Outer diameter insulation	1,25 mm
Outer diameter tolerance core insulation	±5%
Shore hardness wire insulation	70 ± 5 Shore D
Ingredient freeness wire insulation	lead-free, cadmium-free, CFC-free, halogen-free, silicone-free
Amount strands (wire)	42
Diameter of single wires	0,1 mm
Conductor crosssection (wire)	0,34 mm <sup>2</sup>
Material conductor wire	Stranded copper wire, bare
Conductor type (wire)	strand class 6
Nominal voltage AC max.	300 V
Current load capacity (standard)	to DIN VDE 0298-4
Current load capacity min. wire	6 A
Electrical resistance line constant wire	57 Ω/km @ 20 °C
Electrical resistance line constant wire  AC withstand voltage (wire - wire)	
	57 Ω/km @ 20 °C
AC withstand voltage (wire - wire)  Power frequency withstand voltage (wire -	57 Ω/km @ 20 °C 2,5 kV @ 60 s
AC withstand voltage (wire - wire)  Power frequency withstand voltage (wire - jacket)	57 Ω/km @ 20 °C 2,5 kV @ 60 s 2,5 kV @ 60 s
AC withstand voltage (wire - wire)  Power frequency withstand voltage (wire - jacket)  Min. operating temperature (static)	57 Ω/km @ 20 °C 2,5 kV @ 60 s 2,5 kV @ 60 s -40 °C
AC withstand voltage (wire - wire)  Power frequency withstand voltage (wire - jacket)  Min. operating temperature (static)  Max. operating temperature (fixed)	57 Ω/km @ 20 °C 2,5 kV @ 60 s 2,5 kV @ 60 s -40 °C 80 °C / 90 °C @ 10000 h Operation
AC withstand voltage (wire - wire)  Power frequency withstand voltage (wire - jacket)  Min. operating temperature (static)  Max. operating temperature (fixed)  Operating temperature min. (dynamic)	57 Ω/km @ 20 °C  2,5 kV @ 60 s  2,5 kV @ 60 s  -40 °C  80 °C / 90 °C @ 10000 h Operation  -25 °C
AC withstand voltage (wire - wire)  Power frequency withstand voltage (wire - jacket)  Min. operating temperature (static)  Max. operating temperature (fixed)  Operating temperature min. (dynamic)  Operating temperature max. (dynamic)	57 Ω/km @ 20 °C 2,5 kV @ 60 s 2,5 kV @ 60 s -40 °C 80 °C / 90 °C @ 10000 h Operation -25 °C 80 °C / 90 °C @ 10000 h Operation
AC withstand voltage (wire - wire)  Power frequency withstand voltage (wire - jacket)  Min. operating temperature (static)  Max. operating temperature (fixed)  Operating temperature min. (dynamic)  Operating temperature max. (dynamic)  Flame resistance	57 Ω/km @ 20 °C  2,5 kV @ 60 s  2,5 kV @ 60 s  -40 °C  80 °C / 90 °C @ 10000 h Operation  -25 °C  80 °C / 90 °C @ 10000 h Operation  UL 1581 § 1090   IEC 60332-2-2   UL 1581 § 1100 FT2
AC withstand voltage (wire - wire)  Power frequency withstand voltage (wire - jacket)  Min. operating temperature (static)  Max. operating temperature (fixed)  Operating temperature min. (dynamic)  Operating temperature max. (dynamic)  Flame resistance  chemical resistance	57 Ω/km @ 20 °C  2,5 kV @ 60 s  2,5 kV @ 60 s  -40 °C  80 °C / 90 °C @ 10000 h Operation  -25 °C  80 °C / 90 °C @ 10000 h Operation  UL 1581 § 1090   IEC 60332-2-2   UL 1581 § 1100 FT2  Good, application-related testing
AC withstand voltage (wire - wire)  Power frequency withstand voltage (wire - jacket)  Min. operating temperature (static)  Max. operating temperature (fixed)  Operating temperature min. (dynamic)  Operating temperature max. (dynamic)  Flame resistance  chemical resistance  Gasoline resistance	57 Ω/km @ 20 °C  2,5 kV @ 60 s  2,5 kV @ 60 s  -40 °C  80 °C / 90 °C @ 10000 h Operation  -25 °C  80 °C / 90 °C @ 10000 h Operation  UL 1581 § 1090   IEC 60332-2-2   UL 1581 § 1100 FT2  Good, application-related testing  Good, application-related testing
AC withstand voltage (wire - wire)  Power frequency withstand voltage (wire - jacket)  Min. operating temperature (static)  Max. operating temperature (fixed)  Operating temperature min. (dynamic)  Operating temperature max. (dynamic)  Flame resistance  chemical resistance  Gasoline resistance  Oil resistance	57 Ω/km @ 20 °C  2,5 kV @ 60 s  2,5 kV @ 60 s  -40 °C  80 °C / 90 °C @ 10000 h Operation  -25 °C  80 °C / 90 °C @ 10000 h Operation  UL 1581 § 1090   IEC 60332-2-2   UL 1581 § 1100 FT2  Good, application-related testing  Good, application-related testing   Good, application-related testing   Good, application-related testing   DIN EN 60811-404
AC withstand voltage (wire - wire)  Power frequency withstand voltage (wire - jacket)  Min. operating temperature (static)  Max. operating temperature (fixed)  Operating temperature min. (dynamic)  Operating temperature max. (dynamic)  Flame resistance chemical resistance  Gasoline resistance  Oil resistance  Bending radius (fixed)	57 Ω/km @ 20 °C  2,5 kV @ 60 s  2,5 kV @ 60 s  -40 °C  80 °C / 90 °C @ 10000 h Operation  -25 °C  80 °C / 90 °C @ 10000 h Operation  UL 1581 § 1090   IEC 60332-2-2   UL 1581 § 1100 FT2  Good, application-related testing  Good, application-related testing  Good, application-related testing   DIN EN 60811-404  5 x Outer diameter
AC withstand voltage (wire - wire)  Power frequency withstand voltage (wire - jacket)  Min. operating temperature (static)  Max. operating temperature (fixed)  Operating temperature min. (dynamic)  Operating temperature max. (dynamic)  Flame resistance chemical resistance  Gasoline resistance  Oil resistance  Bending radius (fixed)  Bending radius (dynamic)	57 Ω/km @ 20 °C  2,5 kV @ 60 s  -40 °C  80 °C / 90 °C @ 10000 h Operation  -25 °C  80 °C / 90 °C @ 10000 h Operation  UL 1581 § 1090   IEC 60332-2-2   UL 1581 § 1100 FT2  Good, application-related testing  Good, application-related testing  Good, application-related testing   DIN EN 60811-404  5 x Outer diameter
AC withstand voltage (wire - wire)  Power frequency withstand voltage (wire - jacket)  Min. operating temperature (static)  Max. operating temperature (fixed)  Operating temperature min. (dynamic)  Operating temperature max. (dynamic)  Flame resistance chemical resistance  Gasoline resistance  Oil resistance  Bending radius (fixed)  Bending radius (dynamic)  Travel speed (C-track)	57 Ω/km @ 20 °C  2,5 kV @ 60 s  -40 °C  80 °C / 90 °C @ 10000 h Operation  -25 °C  80 °C / 90 °C @ 10000 h Operation  UL 1581 § 1090   IEC 60332-2-2   UL 1581 § 1100 FT2  Good, application-related testing  Good, application-related testing  Good, application-related testing   DIN EN 60811-404  5 x Outer diameter  10 x Outer diameter  10 Mio. @ 25 °C