

M12 male 0° / M12 female 0° B-cod. shielded

PUR AWG24+22 shielded vt UL/CSA+drag ch. 7.1m


Male straight – female straight M12 – M12, 4-pole B-coded shielded with cable sleeves

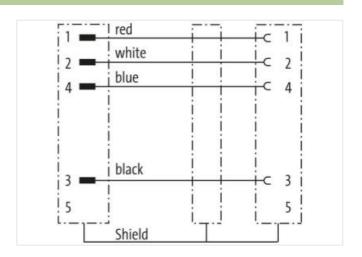
Plastic housings with good resistance against chemicals and oils.

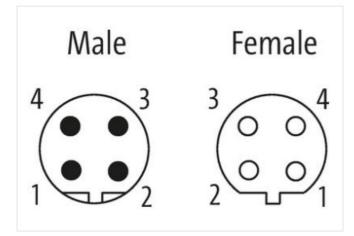
The resistance to aggressive media should be individually tested for your application. Further details on request. Further cable lengths on request.

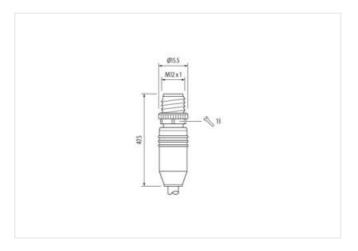
Link to Product

Illustration



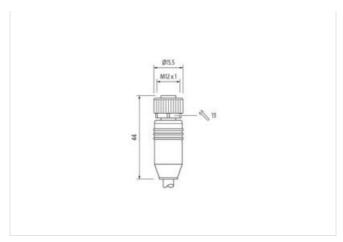








stay connected



Product may differ from Image





Cable length	7,1 m
Side 1	
Tightening torque	0,6 Nm
Mounting method	inserted, screwed
Family construction form	M12
Thread	M12 x 1
Coding	В
Material	PUR
No. of poles	4
Width across flats	SW13
Side 2	
Tightening torque	0,6 Nm
Mounting method	inserted, screwed
Family construction form	M12
Thread	M12 x 1
Coding	В
Material	PUR
No. of poles	4
Commercial data	
ECLASS-6.0	27061801
ECLASS-6.1	27060307
ECLASS-7.0	27060307
ECLASS-8.0	27060307
ECLASS-9.0	27060307
ECLASS-10.1	27060307
ECLASS-11.1	27060307
ECLASS-12.0	27060307
ETIM-5.0	EC001855
customs tariff number	85444290
GTIN	4048879811330
Packaging unit	1
Electrical data Supply	



stay connected

Operating voltage AC max.	60 V
Operating voltage DC max.	60 V
Operating voltage AC (UL-listed)	30 V
Operating voltage DC (UL-listed)	30 V
Current operating per contact max.	4 A
Diagnostics	
-	
Status indication LED	no
Device protection Electrical	
Degree of protection (EN IEC 60529)	IP67
Additional condition protection degree	inserted, screwed
Pollution Degree	3
Rated surge voltage	1,5 kV
Material group (IEC 60664-1)	I
Mechanical data	
Contour for corrugated hose	without
	Willout
Mechanical data Material data	
Coating locking	Nickeled
Locking material	Zinc die-casting
Mechanical data Mounting data	
Mounting method	inserted, screwed, Shaking protection
Environmental characteristics Climatic	
Operating temperature min.	-25 °C
Operating temperature max.	85 °C
Additional condition temperature range	depending on cable quality
Important installation notes	
Note on strain relief	Protect the connectors by suitable measures from mechanical loads, e.g. by the usage of cable ties.
Note on bending radius	Attention: Observe the permissible bending radii when laying cables, as the IP protection class can be endangered by excessive bending forces.
Conformity	
Product standard	DIN EN 61076-2-101 (M12)
	511 21 (1010 101 (M12)
Installation Cable	
Cable identification	803
Jacket Color	violet
Type of Certificate	cURus
Amount stranding	1
Stranding	2 wires twisted
Amount stranding (type 2)	1
Stranding (type 2)	2 Stranded joints twisted
Cable shielding (type)	copper braid, tinned
Cable shielding (coverage)	65 %
Banding	Foil
Drain wire (cross-section)	22 AWG
wire arrangement	(white, blue), (black, red)
Traversing distance (C-track)	5 m
Cable weigth	63,12 g/m
Material jacket	PUR
Shore hardness jacket	90 ± 5 Shore A
· · · · · · · · · · · · · · · · · · ·	land from and actions from OFO from Indiana, from alliance from
	lead-free, cadmium-free, CFC-free, halogen-free, silicone-free
Freedom from ingredients (jacket) Outer-diameter (jacket)	6,9 mm
	6,9 mm ± 5 %
Outer-diameter (jacket)	6,9 mm

The information in this Product-PDF has been compiled with the utmost care. Liability for the correctness completeness and topicality of the information is restricted to gross negligence. Version: 2024-05-09



stay connected

Outer diameter insulation 2,1 mm Outer diameter (bitrance coro insulation) 4 ± 5 % % Shore hardness wire insulation 64 ± 5 Shore D Ingredient (reeness wire insulation) 64 ± 5 Shore D Annount strands (vier) 19 Dameter of single wiree 24 AWG Conductor crosssection (vivir) 24 AWG Dameter of single wiree 29 AWG Material conductor wire opper standed wire, tenned Electrical function wire Department outer diameter wire insulation (clas) Material conductor wire PE User diameter wire insulation (Data) 1.5 mm Tolerance outer diameter wire insulation (clas) ± 53 % Ingredient freeness wire insulation (bata) ± 53 % Ingredient freeness wire insulation (bata) ± 53 % Ingredient freeness wire insulation (bata) ± 22 AWG Obundance outer diameter wire insulation (bata) ± 25 % Ingredient freeness wire insulation (bata) ± 24 AWG Dameter of single wires (bata) ± 2 AWG Dameter of single wires (bata) ± 2 AWG Conductor crossaccion wire (bata) ± 2 AWG	Amount wires	2
Shore hardness wire insulation		
Shore hardness wire insulation	Outer diameter tolerance core insulation	±5%
Ingredient freeness wire insulation Lead-Free, CFC-free, halogen-free Amount at artanda (wire) 19 Diameter of single wires 24 AWG Conductor crosssoction (wire) 24 AWG Darial wire (cross-section) 22 AWG Malarial conductor wire copper stranded wire, timed Electrical function wire Data Marierial wire insulation (Data) 1.5 mm Tolerance outer diameter wire insulation (Data) 19 Amount strands wire (Data) 19 Diameter of single wires (Data) 2.2 AWG Diameter of single wires (D		
Amount strands (wire) 19 Diameter of single wires 24 AWG Conductor crossection) 22 AWG Material conductor wire Consessection) 22 AWG Material conductor wire Coper stranded wire, linned Electrical function wire Data Electrical resistance oration give (plata) Oration givenerature fixed oration Data Data Data Data Data Data Data Dat	Ingredient freeness wire insulation	
Diameter of single wires 24 AWG Conductor crosssection (wire) 24 AWG Diam wire (cross-section) 22 AWG Material conductor wire copper stranded wire, tinned Electrical function wire Data Material wire insulation (Data) PE Outer diameter wire insulation (Data) 1,5 mm Tolerance outer diameter wire insulation (Data) 45 % Ingredient freeness wire insulation (Data) 19 Amount wires (Data) 2 Amount strands wire (Data) 19 Elementer of wire wire (Data) 22 AWG Conductor crosssection wire (Data) 22 AWG Conductor wire (Data) 22 AWG Conductor wire (Data) 22 AWG Conductor wire (Data) 20 pper stranded wire, tinned Electrical function wire (Data) 20 pper stranded wire, tinned Electrical function wire (Data) 20 pper stranded wire, tinned Current load capacity min. Wire (Data) 4,5 A Current load capacity min. Wire (Data) 6 A Electrical function wire (data) Power Characteristic impedance 120 Q ± 10 %		
Conductor crossaction (wire) 24 AWG Drain wire (cross-section) 22 AWG Material conductor wire copper stranded wire, tinned Electrical function wire Data Material wire insulation (Data) PE Under diameter wire insulation (Data) 1,5 mm Tolerance outer diameter wire insulation (Data) 1,5 mm Tolerance outer diameter wire insulation (Data) 1 ead-free, CPC-free, halogen-free Amount strands wire (Data) 2 Diameter of single wires (Data) 19 Diameter of single wires (Data) 22 AWG Conductor crossacction wire (Data) 22 AWG Besterical function wire (data) 22 AWG Material conductor wire (Data) 22 AWG Current load capacity fires (Marka) 20 Copper stranded wire, tinned Electrical function wire (data) 20 Power Current load capacity fires, wire (as a possibly fires, wire) 4,5 A Current load capacity fires, wire (as a possibly fires, wire) 4,5 A Current load capacity fires, wire (as a possibly fires, wire) 4,5 A Current load capacity fires, wire (as a possible fires, wire) 4,5 A		
Drain wire (cross-section) 22 AWG Material conductor wire copper stranded wire, tinned Electrical function wire Data Material wire insulation (Data) PE Outer diameter wire insulation (Data) 1.5 mm Ingredient freeness wire insulation (Data) ±53 % Ingredient freeness wire insulation (Data) ±64 free, CFC-Free, halogen-free Amount wires (Data) ±2 Diamoter of single wires (Data) ±2 AWG Conductor crosssection wire (Data) ±2 AWG Conductor vires (Data) ±2 AWG Electrical function wire (Data) ±0 Div Electrical function wire (data) Power Current load capacity fram, wire 4,5 A Current load capacity fram, wire 4,5 A Current load capacity fram, wire (data) Power Characteriesi impedance 120 Ω±10 % @ 1 MHz Elect		
Material conductor wire copper stranded wire, tinned Electrical function wire Data Material wire insulation (Data) PE Outer diameter wire insulation (Data) 1,5 mm Tolerance outer diameter wire insulation (Data) ± 53 % Ingredient freeness wire insulation (Data) 1 ead-free, CFC-free, halogen-free Amount strands wire (Data) 2 Amount strands wire (Data) 19 Diameter of single wires (Data) 22 AWG Conductor crosssection wire (Data) 22 AWG Material conductor wire (Data) copper stranded wire, tinned Electrical function wire (data) Power Nominal voltage AC max. 300 V Current load capacity min, wire (Data) 4.5 A Current load capacity min, wire (Data) 6 A Electrical function wire (data) Power Electrical resistance lime constant wire 78 Ω/km Electrical resistance coating wire (Data) 54 Q/km Electrical resistance coating wire (Data) 54 Q/km AC withstand voltage (wire - shield) 2 k/V @ 60 s Min. operating temperature (fixed) 80 °C		
Electrical function wire		
Material wire insulation (Data) FE Outer diameter wire insulation (Data) 1,5 mm Tolerance outer diameter wire insulation (Data) ± 53 % Ingredient freeness wire insulation (Data) lead-free, CFC-free, halogen-free Amount wires (Data) 2 Amount strands wire (Data) 19 Diameter of single wires (Data) 22 AWG Conductor crosssection wire (Data) 22 AWG Conductor wire (Data) copper stranded wire, tinned Electrical function wire (Data) power Nominal voltage AC max. 300 V Current load capacity gitandard? to DIN VDE 0298-4 Current load capacity min. Wire (Data) 6 A Electrical function wire (data) Power Characteristic impedance 120 Ω ± 10 % @ 1 MHz Electrical resistance line constant wire 70 ΩKm Electrical resistance leading wire (Data) 54 Ω/km AC withstand voltage (wire - shield) 2 kV @ 60 s Electrical presistance 400000 pF/km AC withstand voltage (wire - shield) 2 kV @ 60 s Electrical persperature (shield) 40 °C		
Outer diameter wire insulation (Data) 1,5 mm Tolerance outer diameter wire insulation (data) ± 53 % Ingredient freeness wire insulation (Data) 2 Amount wires (Data) 2 Amount strands wire (Data) 19 Diameter of single wires (Data) 22 AWG Conductor crosssection wire (Data) 22 AWG Material conductor wire (Data) copper stranded wire, tinned Electrical function wire (data) Power Nominal voltage AC max. 300 V Current load capacity fish wire 4,5 A Current load capacity min. wire 4,5 A Current load capacity min. Wire (Data) 6 A Electrical function wire (data) Power Characteristic impedance 120 0 ± 10 % ⊕ 1 MHz Electrical resistance coating wire (Data) 54 Ω/km Electrical resistance (Sancia) 400 °C AC withstand vollage (wire - wire) 2 k V ⊕ 60 s Electrical re		
Tolerance outer diameter wire insulation (data) ± 53 % Ingredient freeness wire insulation (Data) lead-free, CFC-free, halogen-free Amount wires (Data) 2 Amount strands wire (Data) 19 Diameter of single wires (Data) 22 AWG Conductor crosssection wire (Data) 22 AWG Material conductor wire (Data) copper stranded wire, tinned Electrical function wire (data) Power Nominal voltage AC max. 300 V Current load capacity min. wire 4,5 A Current load capacity min. Wire (Data) 6 A Electrical function wire (data) Power Characteristic impedance 120 Ω ± 10 % @ 1 MHz Electrical resistance line constant wire 78 Ωkm Electrical resistance coating wire (Data) 54 Ωkm AC withstand voltage (wire - wire) 2 k V @ 60 s Electrical capacitance 40000 pF/km AC withstand voltage (wire - shield) 2 k V @ 60 s Min. operating temperature (istatic) -40 °C Max. operating temperature mix. (dynamic) 30 °C Operating temperature mix. (dynamic) 70 °C <t< td=""><td></td><td></td></t<>		
Ingredient freeness wire insulation (Data) lead-free, CFC-free, halogen-free Amount wires (Data) 2 Amount strands wire (Data) 19 Dameter of single wires (Data) 22 AWG Conductor crossection wire (Data) 22 AWG Material conductor wire (Data) copper stranded wire, tinned Electrical function wire (data) Power Nominal voitage AC max. 300 V Current load capacity (standard) to DIN VDE 0298-4 Current load capacity min. wire 4,5 A Current load capacity min. Wire (Data) 6 A Electrical function wire (data) Power Characteristic impedance 120 Ω ± 10 % @ 1 MHz Electrical resistance line constant wire 78 Ω/km Electrical resistance coating wire (Data) 54 Ω/km AC withstand voltage (wire - wire) 2 kV @ 60 s Electric apraign temperature (static) 40 °C Max. operating temperature (static) 40 °C Max. operating temperature min. (dynamic) 70 °C Flame resistance UL 1581 § 1100 FT2 IEC 60332-2-2 UL 1581 § 109 Chemical resistance Good, application-relate		
Amount wires (Data) 2 Amount strands wire (Data) 19 Dameter of single wires (Data) 22 AWG Conductor crosssection wire (Data) 22 AWG Material conductor wire (Data) copper stranded wire, tinned Electrical function wire (data) Power Nominal voltage AC max. 300 V Current load capacity (standard) to DIN VDE 0298-4 Current load capacity min. wire 4,5 A Current load apacity min. Wire (Data) 6 A Electrical function wire (data) Power Characteristic impedance 120 Ω ± 10 % @ 1 MHz Electrical sunction wire (data) Power Characteristic impedance 120 Ω ± 10 % @ 1 MHz Electrical resistance line constant wire 78 Ω/km Electrical resistance coating wire (Data) 54 Ω/km AC withstand voltage (wire - wire) 2 kV @ 60 s Electric capaciting temperature (static) 40 °C Min. operating temperature (static) 40 °C Min. operating temperature (min. (dynamic) 30 °C Operating temperature min. (dynamic) 70 °C Flame resistance		
Amount strands wire (Data) 19 Diameter of single wires (Data) 22 AWG Conductor crossection wire (Data) 22 AWG Material conductor wire (Data) copper stranded wire, tinned Electrical function wire (data) Power Nominal voltage AC max. 300 V Current load capacity (standard) to DIN VDE 0298-4 Current load capacity min. Wire (Data) 6 A Electrical function wire Data Electrical function wire (data) Power Characteristic impedance 120 Ω ± 10 % @ 1 MHz Electrical resistance line constant wire 78 Ωkm Electrical resistance coating wire (Data) 54 Ωkm Electrical resistance coating wire (Data) 54 Ωkm Electrical resistance voltage (wire - wire) 2 kV @ 60 s Electric apacitance 40000 pF/km AC withstand voltage (wire - shield) 2 kV @ 60 s Electric apacitance 40000 pF/km AC withstand voltage (wire - shield) 2 kV @ 60 s Min. operating temperature (static) -40 °C Max. operating temperature (static) -40 °C Max. operatin		
Diameter of single wires (Data) 22 AWG Conductor crosssection wire (Data) 22 AWG Material conductor wire (Data) copper stranded wire, tinned Electrical function wire (data) Power Nominal voltage AC max. 300 V Current load capacity (standard) to DIN VDE 0298-4 Current load capacity min. wire 4.5 A Current load capacity min. Wire (Data) 6 A Electrical function wire (data) Power Electrical function wire (data) Power Characteristic impedance 120 Ω ± 10 % @ 1 MHz Electrical resistance line constant wire 78 Ω/km Electrical resistance coating wire (Data) 54 Ω/km AC withstand voltage (wire - wire) 2 kV @ 60 s Electrical capacitance 40000 pF/km AC withstand voltage (wire - shield) 2 kV @ 60 s Min. operating temperature (fixed) 80 °C Operating temperature (fixed) 80 °C Operating temperature min. (dynamic) 30 °C Filame resistance UL 1581 § 1100 FT2 IEC 60332-2-2 UL 1581 § 1090 chemical resistance Good, application-related testing		
Conductor crosssection wire (Data) 22 AWG Material conductor wire (Data) copper stranded wire, tinned Electrical function wire (data) Power Nominal voltage AC max. 300 V Current load capacity (standard) to DIN VDE 0298-4 Current load capacity min. Wire 4.5 A Current load capacity min. Wire (Data) 6 A Electrical function wire (data) Power Characteristic impedance 120 0± 10 % @ 1 MHz Electrical resistance line constant wire 78 Ω/km Electrical resistance line constant wire 78 Ω/km Electrical resistance wire (Data) 54 Ω/km AC withstand voltage (wire - wire) 2 kV @ 60 s Electrical resistance (inc expacitance 40000 pF/km AC withstand voltage (wire - shield) 2 kV @ 60 s Min. operating temperature (fixed) 80 °C Max. operating temperature (fixed) 80 °C Operating temperature max. (dynamic) -30 °C Pilame resistance U. 1 S81 § 1100 FT2 IEC 60332-2-2 U. 1 581 § 1090 chemical resistance Good, application-related testing Gasoline resistance G		
Material conductor wire (Data) copper stranded wire, tinned Electrical function wire (data) Power Nominal voltage AC max. 300 V Current load capacity (standard) to DIN VDE 0298-4 Current load capacity min. Wire 4,5 A Current load capacity min. Wire (Data) 6 A Electrical function wire (data) Data Electrical function wire (data) Power Characteristic impedance 120 Ω± 10 % @ 1 MHz Electrical resistance line constant wire 78 Ω/km Electrical resistance coating wire (Data) 54 Ω/km AC withstand voltage (wire - wire) 2 kV @ 60 s Electric apacitance 40000 pF/km AC withstand voltage (wire - shield) 2 kV @ 60 s Min. operating temperature (static) -40 °C Max. operating temperature (fixed) 80 °C Operating temperature min. (dynamic) 70 °C Flame resistance UL 1581 § 1100 FT2 IEC 60332-2-2 UL 1581 § 1090 chemical resistance Good, application-related testing Gli resistance Good, application-related testing Gli resistance DIN EN 60811-404 Good,		
Electrical function wire (data)		
Nominal voltage AC max. 300 V Current load capacity (standard) to DIN VDE 0298-4 Current load capacity min. wire 4,5 A Current load capacity min. Wire (Data) 6 A Electrical function wire Data Electrical function wire (data) Power Characteristic impedance 120 Ω ± 10 % @ 1 MHz Electrical resistance line constant wire 78 Ω/km Electrical resistance coating wire (Data) 54 Ω/km AC withstand voltage (wire - wire) 2 kV @ 60 s Electric capacitance 40000 pF/km AC withstand voltage (wire - shield) 2 kV @ 60 s Min. operating temperature (static) -40 °C Max. operating temperature (static) -40 °C Max. operating temperature min. (dynamic) -30 °C Operating temperature max. (dynamic) 70 °C Flame resistance UL 1581 § 1100 FT2 IEC 60332-2-2 UL 1581 § 1090 chemical resistance Good, application-related testing Gasoline resistance Good, application-related testing Bending radius (installation) x Outer diameter Bending radius (installation) x Outer		11 / /
Current load capacity (standard) to DIN VDE 0298-4 Current load capacity min. wire 4,5 A Current load capacity min. Wire (Data) 6 A Electrical function wire Data Electrical function wire (data) Power Characteristic impedance 120 Ω ± 10 % @ 1 MHz Electrical resistance line constant wire 78 Ω/km Electrical resistance coating wire (Data) 54 Ω/km AC withstand voltage (wire - wire) 2 kV @ 60 s Electric capacitance 40000 pF/km AC withstand voltage (wire - shield) 2 kV @ 60 s Min. operating temperature (static) -40 °C Max. operating temperature (fixed) 80 °C Operating temperature min. (dynamic) -30 °C Operating temperature max. (dynamic) 70 °C Flame resistance UL 1581 § 1100 FT2 IEC 60332-2-2 UL 1581 § 1090 chemical resistance Good, application-related testing Gasoline resistance Good, application-related testing Oil resistance DIN EN 60811-404 Good, application-related testing Bending radius (installation) x Outer diameter Bending radius (maximic)		
Current load capacity min. wire 4,5 A Current load capacity min. Wire (Data) 6 A Electrical function wire Data Electrical function wire (data) Power Characteristic impedance 120 Q ± 10 % @ 1 MHz Electrical resistance line constant wire 78 Ω/km Electrical resistance coating wire (Data) 54 Ω/km AC withstand voltage (wire - wire) 2 kV @ 60 s Electric capacitance 40000 pF/km AC withstand voltage (wire - shield) 2 kV @ 60 s Min. operating temperature (static) -40 °C Max. operating temperature (fixed) 80 °C Operating temperature min. (dynamic) -30 °C Operating temperature max. (dynamic) 70 °C Flame resistance UL 1581 § 1100 FT2 IEC 60332-2-2 UL 1581 § 1090 chemical resistance Good, application-related testing Gasoline resistance Good, application-related testing Oil resistance DIN EN 60811-404 Good, application-related testing Oil resistance DIN EN 60811-404 Good, application-related testing Bending radius (installation) x Outer diameter Bending radius (fixed) 6 x Outer diameter		
Current load capacity min. Wire (Data) 6 A Electrical function wire Data Electrical function wire (data) Power Characteristic impedance 120 Ω ± 10 % @ 1 MHz Electrical resistance line constant wire 78 Ω/km Electrical resistance coating wire (Data) 54 Ω/km AC withstand voltage (wire - wire) 2 kV @ 60 s Electric capacitance 40000 pF/km AC withstand voltage (wire - shield) 2 kV @ 60 s Min. operating temperature (static) -40 °C Max. operating temperature (fixed) 80 °C Operating temperature min. (dynamic) -30 °C Operating temperature max. (dynamic) 70 °C Flame resistance UL 1581 § 1100 FT2 IEC 60332-2-2 UL 1581 § 1090 chemical resistance Good, application-related testing Gasoline resistance Good, application-related testing Oil resistance DIN EN 60811-404 Good, application-related testing Bending radius (installation) x Outer diameter Bending radius (dynamic) 10 x Outer diameter Travel speed (C-track) 1 Mio. No. of torsion cycles		to DIN VDE 0298-4
Electrical function wire Data Electrical function wire (data) Power Characteristic impedance $120 \Omega \pm 10 \% @ 1 \text{ MHz}$ Electrical resistance line constant wire $78 \Omega \text{/km}$ Electrical resistance coating wire (Data) $54 \Omega \text{/km}$ AC withstand voltage (wire - wire) $2 \text{ kV} @ 60 \text{ s}$ Electric capacitance 40000 pF/km AC withstand voltage (wire - shield) $2 \text{ kV} @ 60 \text{ s}$ Electric capaciting temperature (static) 40 °C Max. operating temperature (fixed) 80 °C Operating temperature min. (dynamic) 30 °C Operating temperature max. (dynamic) 70 °C Flame resistance 4000 pF/km Chemical resistance 4000 pF/km Gaodine resistance 4000 pF/km Good, application-related testing 4000 pF/km Gaodine resistance 40000 pF/km Chemical resistance 40000 pF/km Good, application-related testing 40000 pF/km Bending radius (installation) 40000 pF/km AC with a sistance 40000 pF/km Chemical resistance 40000 pF/km Bending radius (installation) 40000 pF/km AC with a sistance 40000 pF/km Chemical resistance 40000 pF/km Bending radius (installation) 40000 pF/km AC with a sistance 40000 pF/km Bending radius (fixed) 40000 pF/km Bending radius (fixed) 40000 pF/km Fixed is a sistance 40000 pF/km Bending radius (fixed) 40000 pF/km Fixed is a sistance 40000 pF/km Bending radius (fixed) 40000 pF/km Bending radius (fixed) 40000 pF/km Fixed is a sistance 40		4,5 A
Electrical function wire (data) Power Characteristic impedance $120 \Omega \pm 10 \% @ 1 \text{ MHz}$ Electrical resistance line constant wire $78 \Omega \text{/km}$ Electrical resistance coating wire (Data) $54 \Omega \text{/km}$ AC withstand voltage (wire - wire) $2 \text{ kV} @ 60 \text{ s}$ Electric capacitance 40000 pF/km AC withstand voltage (wire - shield) $2 \text{ kV} @ 60 \text{ s}$ Electric capacitance 40000 pF/km AC withstand voltage (wire - shield) $2 \text{ kV} @ 60 \text{ s}$ Min. operating temperature (static) 40 °C Max. operating temperature (fixed) 80 °C Operating temperature min. (dynamic) -30 °C Operating temperature max. (dynamic) 70 °C Flame resistance $40000 \text{ pF/km} \text{ line} $	Current load capacity min. Wire (Data)	6 A
Characteristic impedance $120 \Omega \pm 10 \% \oplus 1 \text{MHz}$ Electrical resistance line constant wire $78 \Omega / \text{km}$ Electrical resistance coating wire (Data) $54 \Omega / \text{km}$ AC withstand voltage (wire - wire) $2 \text{kV} \oplus 60 \text{s}$ Electric capacitance 40000pF/km AC withstand voltage (wire - shield) $2 \text{kV} \oplus 60 \text{s}$ Min. operating temperature (static) $-40 ^{\circ} \text{C}$ Max. operating temperature (fixed) $80 ^{\circ} \text{C}$ Operating temperature min. (dynamic) $-30 ^{\circ} \text{C}$ Operating temperature max. (dynamic) $70 ^{\circ} \text{C}$ Flame resistance UL 1581 § 1100 FT2 IEC 60332-2-2 UL 1581 § 1090 Chemical resistance Good, application-related testing Gasoline resistance Good, application-related testing Oil resistance DIN EN 60811-404 Good, application-related testing Bending radius (installation) x Outer diameter Bending radius (dynamic) 10 x Outer diameter Bending radius (dynamic) 10 x Outer diameter Travel speed (C-track) 1 Mio. No. of torsion cycles 2 Mio. Torsion stress $\pm 30 ^{\circ}/m$	Electrical function wire	Data
Electrical resistance line constant wire 78 Ω /km Electrical resistance coating wire (Data) 54 Ω /km AC withstand voltage (wire - wire) 2 kV @ 60 s Electric capacitance 40000 pF/km AC withstand voltage (wire - shield) 2 kV @ 60 s Min. operating temperature (static) -40 °C Max. operating temperature (fixed) 80 °C Operating temperature min. (dynamic) -30 °C Operating temperature max. (dynamic) 70 °C Flame resistance UL 1581 § 1100 FT2 IEC 60332-2-2 UL 1581 § 1090 chemical resistance Good, application-related testing Gasoline resistance DIN EN 60811-404 Good, application-related testing Bending radius (installation) x Outer diameter Bending radius (fixed) 6 x Outer diameter Travel speed (C-track) 1 Mio. No. of torsion stress ± 30 °/m		
Electrical resistance coating wire (Data) 54 \(\Omega / \text{km} \) AC withstand voltage (wire - wire) 2 kV \(\omega \) 60 s Electric capacitance 40000 pF/km AC withstand voltage (wire - shield) 2 kV \(\omega \) 60 s Min. operating temperature (static) -40 °C Max. operating temperature (fixed) 80 °C Operating temperature min. (dynamic) -30 °C Operating temperature max. (dynamic) 70 °C Flame resistance UL 1581 \(\circ \) 1100 FT2 IEC 60332-2-2 UL 1581 \(\circ \) 1090 chemical resistance Good, application-related testing Gasoline resistance DIN EN 60811-404 Good, application-related testing Oil resistance DIN EN 60811-404 Good, application-related testing Bending radius (installation) x Outer diameter Bending radius (fixed) 6 x Outer diameter Bending radius (dynamic) 10 x Outer diameter Travel speed (C-track) 1 Mio. No. of torsion cycles 2 Mio. Torsion stress ± 30 °/m	Characteristic impedance	120 Ω ± 10 % @ 1 MHz
AC withstand voltage (wire - wire) Electric capacitance AC withstand voltage (wire - shield) AC withstand voltage (wire - wire - shield) AC withstand voltage (wire - shield) AC withstand voltage (wire - shield) AC withstand voltage (wire - wire) AC with fall wire - wire wire wire wire wire wire wire wire	Electrical resistance line constant wire	78 Ω/km
Electric capacitance 40000 pF/km AC withstand voltage (wire - shield) 2 kV @ 60 s Min. operating temperature (static) -40 °C Max. operating temperature (fixed) 80 °C Operating temperature min. (dynamic) -30 °C Operating temperature max. (dynamic) 70 °C Flame resistance UL 1581 § 1100 FT2 IEC 60332-2-2 UL 1581 § 1090 chemical resistance Good, application-related testing Gasoline resistance Good, application-related testing Oil resistance DIN EN 60811-404 Good, application-related testing Bending radius (installation) x Outer diameter Bending radius (fixed) 6 x Outer diameter Bending radius (dynamic) 10 x Outer diameter Travel speed (C-track) 1 Mio. No. of torsion cycles 2 Mio. Torsion stress ± 30 °/m	Electrical resistance coating wire (Data)	54 Ω/km
AC withstand voltage (wire - shield) Ac withstand voltage (wire - shield) Ac withstand voltage (wire - shield) An operating temperature (static) An oc Max. operating temperature (fixed) An oc Operating temperature min. (dynamic) Operating temperature max. (dynamic) To oc Flame resistance UL 1581 § 1100 FT2 IEC 60332-2-2 UL 1581 § 1090 chemical resistance Good, application-related testing Gasoline resistance Good, application-related testing Oil resistance DIN EN 60811-404 Good, application-related testing Bending radius (installation) x Outer diameter Bending radius (fixed) 6 x Outer diameter Bending radius (dynamic) 10 x Outer diameter Travel speed (C-track) 1 Mio. No. of torsion cycles 2 Mio. Torsion stress ± 30 o/m	AC withstand voltage (wire - wire)	
Min. operating temperature (static) Max. operating temperature (fixed) 80 °C Operating temperature min. (dynamic) Operating temperature max. (dynamic) Operating temperature max. (dynamic) To °C Flame resistance UL 1581 § 1100 FT2 IEC 60332-2-2 UL 1581 § 1090 Chemical resistance Good, application-related testing Gasoline resistance Oil resistance DIN EN 60811-404 Good, application-related testing Bending radius (installation) x Outer diameter Bending radius (fixed) 6 x Outer diameter Bending radius (dynamic) 10 x Outer diameter Travel speed (C-track) 1 Mio. No. of torsion cycles 2 Mio. Torsion stress ± 30 °/m	Electric capacitance	40000 pF/km
Max. operating temperature (fixed) 80 °C Operating temperature min. (dynamic) -30 °C Operating temperature max. (dynamic) 70 °C Flame resistance UL 1581 § 1100 FT2 IEC 60332-2-2 UL 1581 § 1090 chemical resistance Good, application-related testing Gasoline resistance DIN EN 60811-404 Good, application-related testing Bending radius (installation) x Outer diameter Bending radius (fixed) 6 x Outer diameter Bending radius (dynamic) 10 x Outer diameter Travel speed (C-track) 1 Mio. No. of torsion cycles 2 Mio. Torsion stress ± 30 °/m	AC withstand voltage (wire - shield)	2 kV @ 60 s
Operating temperature min. (dynamic) Operating temperature max. (dynamic) 70 °C Flame resistance UL 1581 § 1100 FT2 IEC 60332-2-2 UL 1581 § 1090 chemical resistance Good, application-related testing Gasoline resistance Good, application-related testing Oil resistance DIN EN 60811-404 Good, application-related testing Bending radius (installation) x Outer diameter Bending radius (fixed) 6 x Outer diameter Bending radius (dynamic) 10 x Outer diameter Travel speed (C-track) 1 Mio. No. of torsion cycles 2 Mio. Torsion stress ± 30 °/m	Min. operating temperature (static)	-40 °C
Operating temperature max. (dynamic) 70 °C Flame resistance UL 1581 § 1100 FT2 IEC 60332-2-2 UL 1581 § 1090 chemical resistance Good, application-related testing Gasoline resistance Good, application-related testing Oil resistance DIN EN 60811-404 Good, application-related testing Bending radius (installation) x Outer diameter Bending radius (fixed) 6 x Outer diameter Bending radius (dynamic) 10 x Outer diameter Travel speed (C-track) 1 Mio. No. of torsion cycles 2 Mio. Torsion stress ± 30 °/m	Max. operating temperature (fixed)	80 °C
Flame resistance UL 1581 § 1100 FT2 IEC 60332-2-2 UL 1581 § 1090 chemical resistance Good, application-related testing Gasoline resistance DIN EN 60811-404 Good, application-related testing Bending radius (installation) x Outer diameter Bending radius (fixed) 6 x Outer diameter Bending radius (dynamic) 10 x Outer diameter Travel speed (C-track) 1 Mio. No. of torsion cycles 2 Mio. Torsion stress ± 30 °/m	Operating temperature min. (dynamic)	-30 °C
chemical resistance Good, application-related testing Gasoline resistance Good, application-related testing Oil resistance DIN EN 60811-404 Good, application-related testing Bending radius (installation) x Outer diameter Bending radius (fixed) 6 x Outer diameter Bending radius (dynamic) 10 x Outer diameter Travel speed (C-track) 1 Mio. No. of torsion cycles 2 Mio. Torsion stress ± 30 °/m	Operating temperature max. (dynamic)	70 °C
Gasoline resistance Good, application-related testing Oil resistance DIN EN 60811-404 Good, application-related testing Bending radius (installation) x Outer diameter Bending radius (fixed) 6 x Outer diameter Bending radius (dynamic) 10 x Outer diameter Travel speed (C-track) 1 Mio. No. of torsion cycles 2 Mio. Torsion stress ± 30 °/m	Flame resistance	UL 1581 § 1100 FT2 IEC 60332-2-2 UL 1581 § 1090
Oil resistance DIN EN 60811-404 Good, application-related testing Bending radius (installation) x Outer diameter Bending radius (fixed) 6 x Outer diameter Bending radius (dynamic) 10 x Outer diameter Travel speed (C-track) 1 Mio. No. of torsion cycles 2 Mio. Torsion stress ± 30 °/m	chemical resistance	Good, application-related testing
Bending radius (installation) x Outer diameter Bending radius (fixed) 6 x Outer diameter Bending radius (dynamic) 10 x Outer diameter Travel speed (C-track) 1 Mio. No. of torsion cycles 2 Mio. Torsion stress ± 30 °/m	Gasoline resistance	Good, application-related testing
Bending radius (fixed) 6 x Outer diameter Bending radius (dynamic) 10 x Outer diameter Travel speed (C-track) 1 Mio. No. of torsion cycles 2 Mio. Torsion stress ± 30 °/m	Oil resistance	DIN EN 60811-404 Good, application-related testing
Bending radius (dynamic) 10 x Outer diameter Travel speed (C-track) 1 Mio. No. of torsion cycles 2 Mio. Torsion stress ± 30 °/m	Bending radius (installation)	x Outer diameter
Travel speed (C-track) 1 Mio. No. of torsion cycles 2 Mio. Torsion stress ± 30 °/m	Bending radius (fixed)	6 x Outer diameter
No. of torsion cycles 2 Mio. Torsion stress ± 30 °/m	Bending radius (dynamic)	10 x Outer diameter
Torsion stress ± 30 °/m	Travel speed (C-track)	1 Mio.
	No. of torsion cycles	2 Mio.
Torsion speed 35 cycles/min	Torsion stress	± 30 °/m
	Torsion speed	35 cycles/min