

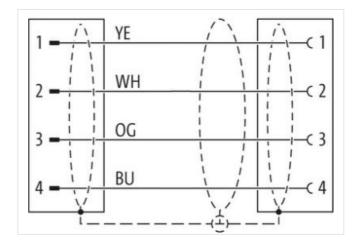
M12 male 0° / M12 female 0° D-cod. shielded

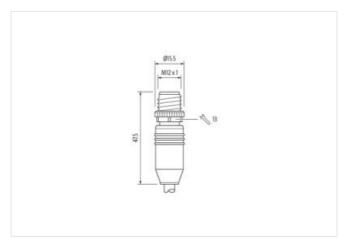
PUR 1x4xAWG22 shielded gn UL/CSA+drag ch. 2m

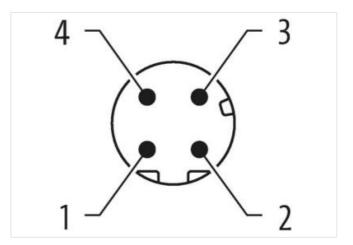
Product fulfills requirements according to UN/ECE R118 Ethernet CAT5 Male straight – female straight M12 – M12, 4-pole D-coded shielded Further cable lengths on request. Plastic housings with good resistance against chemicals and oils. The resistance to aggressive media should be individually tested for your application. Further details on request.

Link to Product



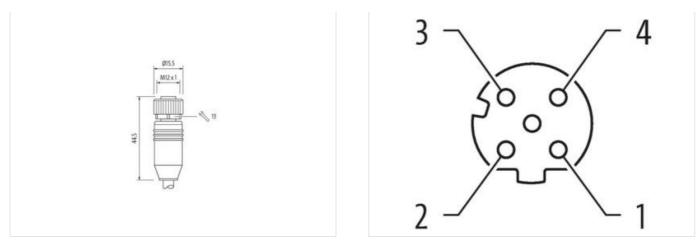






The information in this Product-PDF has been compiled with the utmost care. Liability for the correctness completeness and topicality of the information is restricted to gross negligence. Version: 2024-05-06





Product may differ from Image



Cable length	2 m	
Side 1		
Tightening torque	0,6 Nm	
Mounting method	inserted, screwed	
Family construction form	M12	
Thread	M12 x 1	
Cable outlet	straight	
Coding	D	
Material	PUR	
No. of poles	4	
Width across flats	SW13	
Side 2		
Tightening torque	0,6 Nm	
Mounting method	inserted, screwed	
Family construction form	M12	
Thread	M12 x 1	
Cable outlet	straight	
Coding	D	
Material	PUR	
No. of poles	4	
Width across flats	SW13	
Commercial data		
ECLASS-6.0	27061801	
ECLASS-6.1	27060307	
ECLASS-7.0	27060307	
ECLASS-8.0	27060307	
ECLASS-9.0	27060307	
ECLASS-10.1	27060307	
ECLASS-11.1	27060307	
ECLASS-12.0	27060307	
ETIM-5.0	EC002599	
customs tariff number	85444290	
GTIN	4048879423007	

The information in this Product-PDF has been compiled with the utmost care. Liability for the correctness completeness and topicality of the information is restricted to gross negligence. Version: 2024-05-06



Packaging unit	1		
5 5			
Electrical data Supply			
Operating voltage DC max.	60 V		
Current operating per contact max.	1,5 A		
Industrial communication			
Transfer parameters	CAT5, Class D (ISO/IEC 11801:2002), (EN 50173-1)		
Data transmission rate max.	100 MBit/s		
Industrial communication Ethernet functionality			
duplex	Full duplex		
Device protection Electrical			
Degree of protection (EN IEC 60529)	IP65, IP67, IP66K		
Additional condition protection degree	inserted, screwed		
Pollution Degree	3		
Rated surge voltage	1,5 kV		
Material group (IEC 60664-1)	I		
Mechanical data			
Contour for corrugated hose	without		
Mechanical data Material data			
Coating locking	Nickeled		
Locking material	Zinc die-casting		
Mechanical data Mounting data			
Mounting method	inserted, screwed, Shaking protection		
Environmental characteristics Climatic			
Operating temperature min.	-25 °C		
Operating temperature max.	85 °C		
Additional condition temperature range	depending on cable quality		
Important installation notes			
Note on strain relief	Protect the connectors by suitable measures from mechanical loads, e.g. by the usage of cable ties.		
Note on bending radius	Attention: Observe the permissible bending radii when laying cables, as the IP protection class can be endangered by excessive bending forces.		
Conformity			
Product standard	DIN EN 61076-2-101 (M12)		
	DIN EN 01070-2-101 (M12)		
Installation Cable			
Cable identification	796		
Jacket Color	green		
Type of Certificate	cURus		
Amount stranding			
Stranding	4 wires around Core filler twisted		
Cable shielding (type) Cable shielding (coverage)	copper braid, tinned 85 %		
Banding	So %		
Filler	yes		
wire arrangement	white, yellow, blue, orange		
	5 m @ 25 °C		
Traversing distance (C-track)			
Travel speed (C-track)	3 Min @ 25 °C		
Travel speed (C-track)	3 Mio. @ 25 °C		
Travel speed (C-track) Cable weigth	69,3 g/m		
Travel speed (C-track) Cable weigth Material jacket	69,3 g/m PUR		
Travel speed (C-track) Cable weigth	69,3 g/m PUR 89 Shore A		
Travel speed (C-track) Cable weigth Material jacket Shore hardness jacket	69,3 g/m PUR		

The information in this Product-PDF has been compiled with the utmost care. Liability for the correctness completeness and topicality of the information is restricted to gross negligence. Version: 2024-05-06



Travel speed (C-track)	3,3 m/s @ 25 °C
Tolerance outer diameter (sheath)	±5%
Material inner jacket	FRNC
Color (inner jacket)	natur
Material wire insulation	PE
Amount wires	4
Outer diameter insulation	1,4 mm
Outer diameter tolerance core insulation	±5%
Shore hardness wire insulation	65 Shore D
Ingredient freeness wire insulation	lead-free, CFC-free, halogen-free
Amount strands (wire)	7
Diameter of single wires	22 AWG
Conductor crosssection (wire)	22 AWG
Material conductor wire	Stranded copper wire, bare
Loop resistance	5000 MΩ × km
Nominal voltage AC max.	300 V
Current load capacity (standard)	to DIN VDE 0298-4
Current load capacity min. wire	4,8 A
Characteristic impedance	100 Ω ± 15 % @ 100 MHz
Electrical resistance line constant wire	55 Ω/km @ 20 °C
AC withstand voltage (wire - wire)	2 kV @ 60 s
Electrical capacity line constant (wire - wire)	50000 pF/km
Power frequency withstand voltage (wire - jacket)	2 kV @ 60 s
AC withstand voltage (wire - shield)	2 kV @ 60 s
Min. operating temperature (static)	-40 °C
Max. operating temperature (fixed)	0° 08
Operating temperature min. (dynamic)	-30 °C
Operating temperature max. (dynamic)	70 °C
Flame resistance	IEC 60332-2-2 UL 1581 § 1090 UL 1581 § 1100 FT2
chemical resistance	Good, application-related testing
Gasoline resistance	Good, application-related testing
Oil resistance	DIN EN 60811-404 Good, application-related testing
Bending radius (fixed)	5 x Outer diameter
Bending radius (dynamic)	12 x Outer diameter
No. of torsion cycles	1 Mio. 25 °C
Torsion stress	± 180 °/m

The information in this Product-PDF has been compiled with the utmost care. Liability for the correctness completeness and topicality of the information is restricted to gross negligence. Version: 2024-05-06