

MSUD double valve A-18mm with cable

PUR 4x0.75 gy UL/CSA 5m

Form A (18 mm) 24 V AC ±20% / DC ±25% LED and suppression Connection cable L = 110 mm Further cable lengths on request.

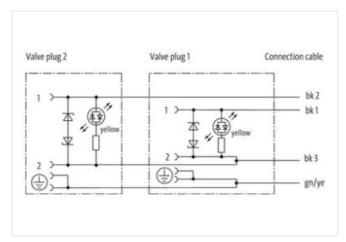
Plastic housings with good resistance against chemicals and oils.

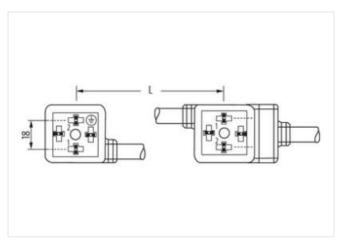
The resistance to aggressive media should be individually tested for your application. Further details on request.

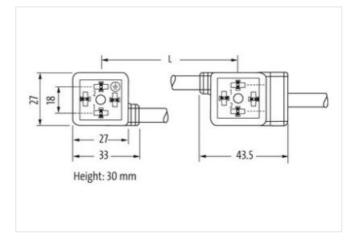
Link to Product

Illustration









Product may differ from Image



Cable length 5 m

Side 1

0,4 Nm Tightening torque



stay connected

Material	Thread	M3	
Typinering torque 0.4 Nm Typinering torque MS Austral PBT Commercial data PBT ECLASS 6.0 27279218 ECLASS 7.0 27279218 ECLASS 7.0 27279218 ECLASS 9.0 27090312 ECLASS 9.0 27090312 ECLASS-11.1 27060312 ECLASS-12.0 27060312 ECLASS-17.1 27060312 ECLASS-18.2 27000312 ECLASS-19.0 2000312 ECLASS-10.1 27060312 ECLASS-11.1 27060312 ECLASS-12.0 27070312 Eccapacity CA 20 ms<	Material	PBT	
Treat	Side 2		
Treat	Tightening torque	0.4 Nm	
Malorial PBT		· · · · · · · · · · · · · · · · · · ·	
Commercial data Col.ASS-8.0 27279218 Col.ASS-8.0 27279218 Col.ASS-7.0 27279218 Col.ASS-7.0 27279218 Col.ASS-8.0 27279218 Col.ASS-8.0 27279218 Col.ASS-9.0 27080312 C			
ECLASS-6.0 27279218 ECLASS-6.1 27279218 ECLASS-7.0 27279218 ECLASS-8.0 27279218 ECLASS-9.0 27060312 ECLASS-1.1 27060312 ECLASS-1.1 27060312 ECLASS-1.1 27060312 ECLASS-1.1 27060312 ETM-5.0 E0001855 oustoms tarff number 65444290 GTN 4048979137867 Packaging unit 1 Electrical data Electrical data Oppracting voltage AC 24 V Operating voltage AC 24 V Operating voltage AC mmx. 19,2 V Operating voltage DC min. 18 V Operating voltage DC min. 19 A Electrical Callor of the tark min. 19 A <td></td> <td>. 5.</td>		. 5.	
ECLASS-6.1 27279218 ECLASS-7.0 27279218 ECLASS-8.0 27279218 ECLASS-9.0 27660312 ECLASS-1.1 27060312 ECLASS-11.1 27060312 ECLASS-12.0 27060312 ECLASS-17.0 ECOMISS customs fariff number 85444290 GTIN 408879137867 Peakaging unit 1 Electrical data 20 ms Electrical data Supply 20 ms Capacty CX 20 ms Electrical page AC 24 V Operating voltage AC ms. 28.8 V Operating voltage AC ms. 28.8 V Operating voltage DC ms. 18 V Operating voltage DC ms. 18 V Operating voltage DC ms. 30 V Cut-off peak voltage ms. 55 V Current consumption ms. 12 mA Deakes of protection (Electrical protection fearer 1960 Deakes of protection (Electrical protection fearer 1960 Deakes protection (Electrical protection fearer 1960 <td< td=""><td></td><td>07070040</td></td<>		07070040	
ECLASS-7.0 27278218 ECLASS-8.0 27278218 ECLASS-9.0 27060312 ECLASS-10.1 27060312 ECLASS-12.0 27060312 ETIM-5.0 ECO01895 Leadon Marker 8544290 GTIN 4049878137807 Packaging unit 1 Electrical data Electrical data Espacity CX 20 ms Electrical data I Supply Electrical data I Supply Operating voltage AC min. 19.2 V Operating voltage AC min. 19.2 V Operating voltage AC min. 19.2 V Operating voltage DC min. 18 V Operating voltage DC min. 18 V Operating voltage DC min. 18 V Operating voltage DC max. 30 V Cull of peak voltage max. 55 V Cull of peak voltage max. 12 mA Diagnostics 12 mA Status indication LEO yellow Device protection (EN IEC 60525) IP 67 Additional supportection degree 10 metering to the peak of the peak of the peak of t			
ECLASS-8.0 27279218 ECLASS-9.0 27060312 ECLASS-10.1 27060312 ECLASS-11.1 27060312 ECLASS-12.0 27060312 ETIM-5.0 ECO01855 customs tariff number 85444290 GTIN 404887137867 Packaging unit 1 Electrical data Very Company Electrical data [Supply 20 ms Electrical data [Supply Very Coparating voltage AC Operating voltage AC 24 V Operating voltage AC 24 V Operating voltage AC max. 28.8 V Operating voltage DC min. 18 V Operating voltage DC max. 30 V Cut-ories operating per constact max. 12 mA Uniform operating per constact max. 2 km Cut-ories operating per constact max. 2 km Diagnostics Very Coparating voltage according to the consumption max. 12 mA Diagnostics Very Coparating voltage according to the consumption max. 12 mA Degree of protection (Electrical yelow Degree			
ECLASS-9.0 27060312 ECLASS-10.1 27060312 ECLASS-11.1 27060312 ECLASS-12.0 27060312 ETIM-5.0 EC001855 Customs tariff number 6844290 GTIM 4048879137867 Packaging unit 1 Electrical data Supply Electrical data Supply V Operating voltage AC 24 V Operating voltage AC min. 19,2 V Operating voltage AC min. 19,2 V Operating voltage DG min. 18 V Operating voltage DG min. 19 PM Out-of peak voltage max. 55 V Cut off peak voltage max. 55 V Cut off peak voltage max. 12 mA Degressing temperation precision (EN EC 60529) 19 F8			
ECLASS-10.1 27060312 ECLASS-12.0 27060312 ETIM-5.0 EC001885 customs tariff number 8544280 GTIN 4048879137867 Packaging unt 1 Electrical data Electrical data Capacity CX 20 ms Electrical data Supply V Operating voltage AC 24 V Operating voltage AC max. 28.8 V Operating voltage AC max. 28.8 V Operating voltage DC max. 30 V Operating voltage DC max. 30 V Cut-off peak voltage max. 55 V Current operating per contact max. 4 A Current operating per contact max. 6 V Diagnostics Flact surge voltage max. 6 V </td <td></td> <td></td>			
ECLASS-11.1 27060312 ECLASS-12.0 27060312 ETIM-5.0 ECOINSES customs tariff number 85444290 GTIN 4048879137867 Packaging unit 1 Electrical data Capacity CX 20 ms Electrical data Supply Operating voltage AC 2 4 V Operating voltage AC min. 19.2 V Operating voltage AC min. 19.2 V Operating voltage DC min. 18 V Operating voltage DC min. 18 V Operating voltage DC min. 18 V Operating voltage por contact max. 4 A Current operating per contact max. 4 A Current operating per contact max. 4 A Current operating per contact max. 4 P Degree of protection [Electrical yellow Degree of protection [Electrical Degree of protection [Electrical yellow Polius operating yellow (Ele 50659) PGAdditional condribut protection protection gere inserted, screwed <td co<="" td=""><td></td><td></td></td>	<td></td> <td></td>		
ECLASS-12.0 27060312 ETIM-5.0 EC001855 customs taiff number 8544290 GTIN 4048879137867 Packaging unit 1 Clapacity CX 20 ms Electrical data Supply Operating voltage AC 24 V Operating voltage AC max. 28.8 V Operating voltage AC max. 28.8 V Operating voltage DC max. 28.9 V Operating voltage DC min. 18 V Operating voltage DC max. 30 V Cut-off peak voltage max. 55 V Current consumption max. 12 mA Diagnostics Status indication LED yellow Device protection [Electrica Bods29] Pogree of protection [Electrica Bods29] 1P67 Additional condition protection degree inserted, screwed Pollution Degree 3 Rated surge voltage 0.8 kV Mactrial group (IEC 80684-1) 1 Additional suppressor Diode, Z-Diode Mechanical data Material data Verzinkt			
ETIM-S.O EC001955 customs tariff number 85444290 GTIN 404879137867 Packaging unit 1 Electrical data Electrical data Supply Operating voltage AC 24 V Operating voltage AC min. 19.2 V Operating voltage AC min. 18 V Operating voltage DC min. 18 V Outrent operating per contact max. 4 A Current operating per contact max. 4 A Current operating per contact max. 4 A Degree of protection [Electrical Polytoperating per contact max. 4 P Additional condition protection degree jens Bates indication LED yellow Degree of protection [Electrical Degree of protection [Electrical yellow Degree of protection [Electrical Degree of protection [Electrical			
customs tariff number 85444290 GTIN 4048879137867 Packaging unit 1 Electrical data			
GTIN 4048879137867 Packaging unit 1 Electrical data Capacity CX 20 ms Electrical data Supply V Operating voltage AC min. 19,2 V Operating voltage AC min. 19,2 V Operating voltage DC 24 V Operating voltage DC min. 18 V Operating voltage DC min. 18 V Operating voltage pmax. 30 V Current operating per contact max. 4 A Current operating per contact max. 4 N Designantics Pilose Status indication LED yellow Device protection [Electrical Pilose Begree of protection (EN IEC 60529) IP67 Additional condition protection degree inserted, screwed Pollution Degree 3 Rated surge voltage 0,8 kV Material group (IEC 60664-1) <			
Packaging unit 1			
Electrical data Capacity CX 20 ms Electrical data Suppty Operating voltage AC 24 V Operating voltage AC max. 19.2 V Operating voltage DC max. 28.8 V Operating voltage DC min. 18 V Operating voltage DC min. 18 V Operating portage DC max. 30 V Cut-off peak voltage max. 55 V Current operating per contact max. 4 A Current operating per contact max. 4 A Current operating per contact max. 4 A Status indication LED yellow Degree of protection [Electrical 1960 Degree of protection [Electrical 1967 Additional control of perce 3 Rated surge voltage 0,8 kV Material group (IEC 60684-1) 1 Additional suppressor Diode, Z-Diode Mechanical data Material data Verzinkt Color housing black Material gasket PUR Locking material See! Mechanical data Mounting data			
Capacity CX 20 ms Electrical data Supply Operating voltage AC 24 V Operating voltage AC min. 19.2 V Operating voltage DC 24 V Operating voltage DC min. 18 V Operating voltage DC min. 18 V Operating voltage DC max. 30 V Cut-off peak voltage max. 55 V Current operating per contact max. 4 A Current consumption max. 12 mA Diagnostics Vellow Status indication LED yellow Device protection Electrical Vericant operation Electrical Degree of protection (EN IEC 60529) IP67 Additional condition protection degree inserted, screwed Pollution Degree 3 Rated surge voltage 0,8 kV Material group (IEC 60664-1) I Additional suppressor Diode, Z-Diode Mechanical data Material data Verzinkt Cooling locking verzinkt Color housing black Mechanical data Mounting data inserted, screwed			
Part		20	
Operating voltage AC 24 V Operating voltage AC min. 19,2 V Operating voltage AC max. 28,8 V Operating voltage DC 24 V Operating voltage DC min. 18 V Operating voltage DC max. 30 V Cut-off peak voltage max. 55 V Current consumption max. 12 mA Diagnostics Status indication LED yellow Degree of protection Electrical Degree of protection Electrical Degree of protection (EN IEC 60529) Additional condition protection degree inserted, screwed Pollution Degree 3 Rated surge voltage 0,8 kV Material group (IEC 60664-1) 1 Additional suppressor Diode, Z-Diode Mechanical data Material data Coating locking verzinkt Color housing black Mechanical data Mounting data Mounting method inserted, screwed Environmental characteristics Climatic Operating temperature min		20 ms	
Operating voltage AC min. 19,2 V Operating voltage AC max. 28,8 V Operating voltage DC 24 V Operating voltage DC min. 18 V Operating voltage DC max. 30 V Cut-off peak voltage max. 55 V Current operating per contact max. 4 A Current consumption max. 12 mA Diagnostics Status indication LED yellow Device protection Electrical Degree of protection protection degree inserted, screwed Pollution Degree 3 Rated surge voltage 0,8 kV Mechanical data Material data Coating locking verzinkt Coating locking verzinkt Coating locking verzinkt Coating locking data Nechanical data Munting data Mounting mathod inserted, screwed Environmental characteristics Climatic Operating temperature min. -25 °C Operating temperature min. -25 °C			
Operating voltage AC max. 28,8 V Operating voltage DC 24 V Operating voltage DC min. 18 V Operating voltage DC max. 30 V Cut-off peak voltage max. 55 V Current operating per contact max. 4 A Current consumption max. 12 mA Diagnostics Status indication LED yellow Device protection Electrical Degree of protection (EN IEC 60529) IP67 Additional condition protection degree inserted, screwed Pollution Degree 3 Rated surge voltage 0,8 kV Material group (IEC 60664-1) I Additional suppressor Diode, Z-Diode Mechanical data Material data Coating locking verzinkt Color housing black Material gasket PUR Locking material steel Mechanical data Mounting data Mounting method inserted, screwed Environmental characteristics Climatic Operating temperature min. -25 °C		24 V	
Operating voltage DC 24 V Operating voltage DC min. 18 V Operating voltage DC max. 30 V Cut-off peak voltage max. 55 V Current operating per contact max. 4 A Current consumption max. 12 mA Diagnostics Status indication LED yellow Device protection Electrical Degree of protection (EN IEC 60529) IP67 Additional condition protection degree inserted, screwed Pollution Degree 3 Rated surge voltage 0,8 kV Material group (IEC 60664-1) I Additional suppressor Diode, Z-Diode Mechanical data Material data Coating locking verzinkt Color housing black Material gasket PUR Locking material Steel Mechanical data Mounting data Mounting method inserted, screwed Environmental characteristics Climatic Operating temperature min. -25 °C Operating temperature max. 85 °C <		· · · · · · · · · · · · · · · · · · ·	
Operating voltage DC min. 18 V Operating voltage DC max. 30 V Cut-off peak voltage max. 55 V Current consumption max. 12 mA Diagnostics Status indication LED yellow Device protection Electrical Degree of protection (EN IEC 60529) IP67 Additional condition protection degree inserted, screwed Pollution Degree 3 Rated surge voltage 0,8 kV Material group (IEC 60664-1) 1 Additional suppressor Diode, Z-Diode Mechanical data Material data Coating locking verzinkt Color housing black Material gasket PUR Locking material Steel Mechanical data Mounting data Mounting method inserted, screwed Environmental characteristics Climatic Operating temperature min. -25 °C Operating temperature max. 85 °C			
Operating voltage DC max. 55 V Current operating per contact max. 4 A Current consumption max. 12 mA Diagnostics Status indication LED yellow Device protection Electrical Degree of protection (EN IEC 60529) IP67 Additional condition protection degree inserted, screwed Pollution Degree 3 Rated surge voltage 0,8 kV Material group (IEC 60664-1) I Additional suppressor Diode, Z-Diode Mechanical data Material data Coating locking verzinkt Color housing black Material gasket PUR Locking material Steel Mechanical data Mounting data Mounting method inserted, screwed Environmental characteristics Climatic Operating temperature min25 °C Operating temperature max. 85 °C			
Cut-off peak voltage max. 55 V Current operating per contact max. 4 A Current consumption max. 12 mA Diagnostics Status indication LED yellow Device protection Electrical Degree of protection (EN IEC 60529) IP67 Additional condition protection degree inserted, screwed Pollution Degree 3 Rated surge voltage 0,8 kV Material group (IEC 60664-1) I Additional suppressor Diode, Z-Diode Mechanical data Material data Coating locking verzinkt Color housing black Material gasket PUR Locking material Steel Mechanical data Mounting data Mounting method inserted, screwed Environmental characteristics Climatic Operating temperature min25 °C Operating temperature max. 85 °C			
Current operating per contact max. 12 mA Current consumption max. 12 mA Diagnostics Status indication LED yellow Device protection Electrical Degree of protection (EN IEC 60529) IP67 Additional condition protection degree inserted, screwed Pollution Degree 3 Rated surge voltage 0,8 kV Material group (IEC 60664-1) I Additional suppressor Diode, Z-Diode Mechanical data Material data Coating locking verzinkt Color housing black Material gasket PUR Locking material Steel Mechanical data Mounting data Mounting method inserted, screwed Environmental characteristics Climatic Operating temperature min25 °C Operating temperature max. 85 °C			
Current consumption max. 12 mA Diagnostics Status indication LED yellow Device protection Electrical Degree of protection (EN IEC 60529) IP67 Additional condition protection degree inserted, screwed Pollution Degree 3 Rated surge voltage 0,8 kV Material group (IEC 60664-1) I Additional suppressor Diode, Z-Diode Mechanical data Material data Coating locking verzinkt Color housing black Material gasket PUR Locking material Steel Mechanical data Mounting data Mounting method inserted, screwed Environmental characteristics Climatic Operating temperature min25 °C Operating temperature max. 85 °C			
Diagnostics Status indication LED yellow Device protection Electrical Degree of protection (EN IEC 60529) IP67 Additional condition protection degree inserted, screwed Pollution Degree 3 Rated surge voltage 0,8 kV Material group (IEC 60664-1) I Additional suppressor Diode, Z-Diode Mechanical data Material data Coating locking verzinkt Color housing black Material gasket PUR Locking material Steel Mechanical data Mounting data Mounting method inserted, screwed Environmental characteristics Climatic Operating temperature min25 °C Operating temperature max. 85 °C			
Device protection Electrical Degree of protection (EN IEC 60529) IP67 Additional condition protection degree inserted, screwed Pollution Degree 3 Rated surge voltage 0,8 kV Material group (IEC 60664-1) I Additional suppressor Diode, Z-Diode Mechanical data Material data Coating locking Color housing black Material gasket PUR Locking material Steel Mechanical data Mounting data Mounting method inserted, screwed Environmental characteristics Climatic Operating temperature min. -25 °C Operating temperature max. 85 °C	·	12 mA	
Device protection Electrical Degree of protection (EN IEC 60529) IP67 Additional condition protection degree inserted, screwed Pollution Degree 3 Rated surge voltage 0,8 kV Material group (IEC 60664-1) I Additional suppressor Diode, Z-Diode Mechanical data Material data Coating locking verzinkt Color housing black Material gasket PUR Locking material Steel Mechanical data Mounting data Mounting method inserted, screwed Environmental characteristics Climatic Operating temperature min25 °C Operating temperature max. 85 °C	Diagnostics		
Degree of protection (EN IEC 60529) IP67 Additional condition protection degree inserted, screwed Pollution Degree 3 Rated surge voltage 0,8 kV Material group (IEC 60664-1) I Additional suppressor Diode, Z-Diode Mechanical data Material data Coating locking verzinkt Color housing black Material gasket PUR Locking material steel Mechanical data Mounting data Mounting method inserted, screwed Environmental characteristics Climatic Operating temperature min25 °C Operating temperature max. 85 °C	Status indication LED	yellow	
Additional condition protection degree inserted, screwed Pollution Degree 3 Rated surge voltage 0,8 kV Material group (IEC 60664-1) I Additional suppressor Diode, Z-Diode Mechanical data Material data Coating locking verzinkt Color housing black Material gasket PUR Locking material Steel Mechanical data Mounting data Mounting method inserted, screwed Environmental characteristics Climatic Cperating temperature min25 °C Cperating temperature max. 85 °C	Device protection Electrical		
Pollution Degree 3 Rated surge voltage 0,8 kV Material group (IEC 60664-1) I Additional suppressor Diode, Z-Diode Mechanical data Material data Coating locking verzinkt Color housing black Material gasket PUR Locking material Steel Mechanical data Mounting data Mounting method inserted, screwed Environmental characteristics Climatic Operating temperature min25 °C Operating temperature max. 85 °C	Degree of protection (EN IEC 60529)	IP67	
Pollution Degree 3 Rated surge voltage 0,8 kV Material group (IEC 60664-1) I Additional suppressor Diode, Z-Diode Mechanical data Material data Coating locking verzinkt Color housing black Material gasket PUR Locking material Steel Mechanical data Mounting data Mounting method inserted, screwed Environmental characteristics Climatic Operating temperature min25 °C Operating temperature max. 85 °C		inserted, screwed	
Material group (IEC 60664-1) I Additional suppressor Diode, Z-Diode Mechanical data Material data Coating locking verzinkt Color housing black Material gasket PUR Locking material Steel Mechanical data Mounting data Mounting method inserted, screwed Environmental characteristics Climatic Operating temperature min25 °C Operating temperature max. 85 °C		3	
Additional suppressor Mechanical data Material data Coating locking verzinkt Color housing black Material gasket PUR Locking material Steel Mechanical data Mounting data Mounting method inserted, screwed Environmental characteristics Climatic Operating temperature min. -25 °C Operating temperature max. 85 °C	Rated surge voltage	0,8 kV	
Mechanical data Material data Coating locking verzinkt Color housing black Material gasket PUR Locking material Steel Mechanical data Mounting data Mounting method inserted, screwed Environmental characteristics Climatic Operating temperature min25 °C Operating temperature max. 85 °C	Material group (IEC 60664-1)	I	
Coating locking verzinkt Color housing black Material gasket PUR Locking material Steel Mechanical data Mounting data Mounting method inserted, screwed Environmental characteristics Climatic Operating temperature min25 °C Operating temperature max. 85 °C	Additional suppressor	Diode, Z-Diode	
Color housing black Material gasket PUR Locking material Steel Mechanical data Mounting data Mounting method inserted, screwed Environmental characteristics Climatic Operating temperature min25 °C Operating temperature max. 85 °C	Mechanical data Material data		
Material gasket PUR Locking material Steel Mechanical data Mounting data Mounting method inserted, screwed Environmental characteristics Climatic Operating temperature min25 °C Operating temperature max. 85 °C	Coating locking	verzinkt	
Locking material Mechanical data Mounting data Mounting method inserted, screwed Environmental characteristics Climatic Operating temperature min25 °C Operating temperature max. 85 °C	Color housing	black	
Mechanical data Mounting data Mounting method inserted, screwed Environmental characteristics Climatic Operating temperature min25 °C Operating temperature max. 85 °C	Material gasket	PUR	
Mounting method inserted, screwed Environmental characteristics Climatic Operating temperature min25 °C Operating temperature max. 85 °C	Locking material	Steel	
Environmental characteristics Climatic Operating temperature min25 °C Operating temperature max. 85 °C	Mechanical data Mounting data		
Operating temperature min25 °C Operating temperature max. 85 °C	Mounting method	inserted, screwed	
Operating temperature max. 85 °C			
Operating temperature max. 85 °C	Operating temperature min.	-25 °C	
		85 °C	

The information in this Product-PDF has been compiled with the utmost care. Liability for the correctness completeness and topicality of the information is restricted to gross negligence. Version: 2024-05-09



stay connected

Note on strain relief	Protect the connectors by suitable measures from mechanical loads, e.g. by the usage of cable ties.
Note on bending radius	Attention: Observe the permissible bending radii when laying cables, as the IP protection class can be endangered by excessive bending forces.
Installation Cable	
Cable identification	227
Cable Type	2
Printing color of wire insulation	white (isolation black)
lacket Color	gray
Type of Certificate	cURus
Amount stranding	1
Stranding	4 wires twisted
vire arrangement	black 1, black 2, black 3, green-yellow
Fraversing distance (C-track)	5 m @ 25 °C horizontal
Cable weigth	74,8 g/m
Material jacket	PUR
Shore hardness jacket	85 ± 5 Shore A
reedom from ingredients (jacket)	lead-free, cadmium-free, CFC-free, silicone-free
Outer-diameter (jacket)	7 mm
Tolerance outer diameter (sheath)	±5%
Material inner jacket	PVC
Color (inner jacket)	yellow
Material wire insulation	PVC
Amount wires	4
Outer diameter insulation	1,8 mm
Outer diameter tolerance core insulation	±5%
Shore hardness wire insulation	43 ± 5 Shore D
ngredient freeness wire insulation	
ingredient inceness wire insulation	lead-free, cadmium-free, CFC-free, silicone-free
Printing color of wire insulation	white (isolation black)
Amount strands (wire)	42
Diameter of single wires	0,15 mm
Conductor crosssection (wire)	0,75 mm²
Material conductor wire	Stranded copper wire, bare
Conductor type (wire)	strand class 6
Electrical function wire	Signal
Nominal voltage AC max.	300 V
Current load capacity (standard)	to DIN VDE 0298-4
Current load capacity min. wire	9,6 A
Electrical function wire	Signal
Electrical resistance line constant wire	26 Ω/km @ 20 °C
Min. operating temperature (static)	-30 °C
Max. operating temperature (fixed)	80 °C
Operating temperature min. (dynamic)	-5 °C
Operating temperature max. (dynamic)	80 °C
chemical resistance	Good, application-related testing
Gasoline resistance	Good, application-related testing
Dil resistance	DIN EN 60811-404
Bending radius (fixed)	10 x Outer diameter
Bending radius (dynamic)	15 x Outer diameter