

MSUD double valve A-18mm with cable

PUR 4x0.75 bk UL/CSA 1.5m

Form A (18 mm) 24 V AC ±20% / DC ±25% LED and suppression Connection cable L = 110 mm Further cable lengths on request.

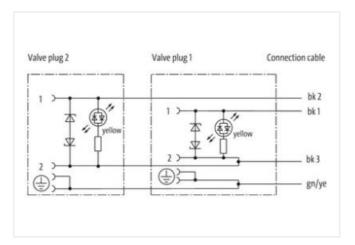
Plastic housings with good resistance against chemicals and oils.

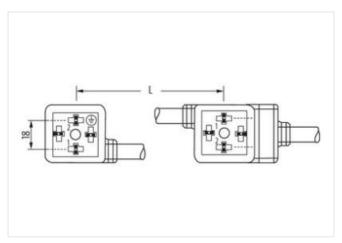
The resistance to aggressive media should be individually tested for your application. Further details on request.

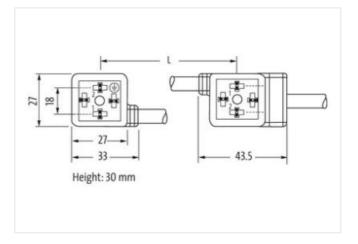
Link to Product

Illustration









Product may differ from Image



Cable length 1,5 m

Side 1

0,4 Nm Tightening torque



stay connected

Material	Thread	M3
Tightening torque	Material	PBT
Process	Side 2	
Process	Tightening torque	0.4 Nm
Motorial PBT		
Commercial data CELASS-8.0 27279218 CELASS-7.0 27279218 CELASS-7.0 27279218 CELASS-7.0 27279218 CELASS-7.0 27279218 CELASS-8.0 27279218 CELASS-8.0 27279218 CELASS-8.0 27279218 CELASS-9.0 2769312 CELASS-9.1 2769312 CELASS-9.1 2769312 CELASS-9.1 2769312 CELASS-9.1 2769312 CELASS-9.1 2769312 CELASS-9.1 2769312 CELASS-9.0 2769		
ECLASS-6.0 27279218 ECLASS-6.1 2779218 ECLASS-7.0 27279218 ECLASS-8.0 27279218 ECLASS-9.0 27060312 ECLASS-10.1 27060312 ECLASS-11.4 27060312 ECLASS-11.5 27060312 ECLASS-12.0 27060312 ETIM-5.0 E001855 customs tarff number 55444290 GTIN 404879737751 Packaging unit 1 Electrical data Electrical data Capacity CX 20 ms Electrical data Supply Percentage values AC Operating values AC 24 V Operating values AC ms. 19.2 V Operating values DC min. 18 V Operating values DC max. 30 V Current operating per contact max. 4 A Current operating per contact max. 4 N Degree of protection (EM EC 60529) P		
ECILASS-6.1 27279218 ECILASS-7.0 27279218 ECILASS-8.0 27279218 ECILASS-9.0 27660312 ECILASS-1.1 27060312 ECILASS-12.0 27060312 ECILASS-12.0 27060312 ECILASS-17.0 ECOMBAS CUSTOM AND		07070040
ECLASS-7.0 27279218 ECLASS-8.0 27779218 ECLASS-9.1 27060312 ECLASS-10.1 27060312 ECLASS-12.0 27060312 ECLASS-12.0 27060312 ETIM 5.0 ECO01895 Louisons fairff number 8544290 GTIN 4048879137751 Peackaging unit 1 Electrical data Electrical data Gapacity CX 20 ms Electrical data Supply Electrical data Supply Operating voltage AC min. 19.2 V Operating voltage AC min. 19.2 V Operating voltage AC min. 19.2 V Operating voltage DC min. 18 V Operating voltage DC min. 18 V Operating voltage DC min. 18 V Current operating per contact max. 4 A Current operating per contact max. 4 A Current operating per contact max. 12 mA Diagnostics Status indication LEO Status indication LEO yellow Device protection [Electrical 1		
ECLASS-8.0 27279218 ECLASS-9.0 27060312 ECLASS-10.1 27060312 ECLASS-11.1 27060312 ECLASS-12.0 27060312 ETIM-5.0 ECORISS-5 customs tarff rumber 89444290 GTIN 404887913751 Packaging unit 1 Electrical data Very Company C		
ECLASS-9.0 27060312 ECLASS-10.1 27060312 ECLASS-11.1 27060312 ECLASS-12.0 27060312 ECLASS-12.0 E001855 uscostoms tarff number 8544290 GTIN 4048879137751 Packaging unit 1 Electrical data User Secretary S		
ECLASS-10.1 27060312 ECLASS-12.0 27060312 ETIMS-0 EC001855 usustoms tariff number 85444290 GTIN 4048879137751 Packaging unft 1 Electrical data Electrical data Capacity CX 20 ms Electrical data Supply Percenting voltage AC Operating voltage AC mix. 28.8 V Operating voltage AC mix. 28.8 V Operating voltage AC mix. 28.8 V Operating voltage DC mix. 30 V Operating voltage DC mix. 30 V Cut off peak voltage max. 55 V Current operating per contact max. 4 A Additional condition protection (Exit Ec 05029) IP67 Additional condition protection (Exit Ec 05024) <		
ECLASS-11.1 27060312 ECLASS-12.0 27060312 ETIM-5.0 ECODISS customs tariff number 85444290 GTIM 4048879137751 Packaging unit 1 Electrical data Capacity CX 20 ms Electrical data Supply Operating voltage AC Perating voltage AC min. 19.2 V Operating voltage AC min. 19.2 V Operating voltage DC min. 24 V Operating voltage DC min. 18 V Operating voltage DC min. 18 V Operating voltage DC min. 18 V Operating voltage max. 55 V Current operating per contact max. 4 A Current operating per contact max. 4 A Current operating per portection [Electrical yellow Degree of protection [Electrical Pogree of protection [Electrical yellow Degree of protection [Electrical Degree of protection [Electrical yellow Politacion protection [Electrical yellow		
ECLASS-12.0 27060312 ETIM-5.0 EC001855 customs tariff number 8544290 GTIN 4048879137751 Packaging unit 1 Clectrical data Electrical data Capacity CX 20 ms Electrical data Supply Operating voltage AC 24 V Operating voltage AC min. 19.2 V Operating voltage AC max. 28.8 V Operating voltage DC min. 18 V Operating voltage DC min. 18 V Operating voltage DC max. 30 V Current operating per contact max. 4 A Current operating per contact max. 12 mA Obgranting voltage DC max. 30 V Current operating per contact max. 4 A Current operating max. 15 W Operating voltage max. 5 V Degree of protection [EN Eco 6629] yellow Device protection [EN Eco 6629] 1P67 Additional condition protection degree inserted, screwed Pollution Degree 3 Rated surge voltage		
ETIM-5.0 EC001855 customs tariff number 85444290 GTIN 404879137751 Packaging unil 1 Electrical data Valor Electrical data [Supply Valor Deparating voltage AC 24 V Operating voltage AC min. 19.2 V Operating voltage AC min. 18.2 V Operating voltage DC min. 18 V Operating voltage DC min. 18 V Operating voltage DC min. 18 V Operating voltage DC min. 19 V Out-off peak voltage max. 4 A Current operating per contact max. 4 A Current operating per contact max. 4 A Diagnostics Status indication LED yellow Device protection [Electrical Degree of protection (EN IEC 60529) 1P67 Additional condition protection degree inserted, screwed Pollution Degree 3 Rated surge voltage 0,8 kV Material group (IEC 60684-1) 1 Additional buppressor Diode, Z-Diode<		
customs tariff number 85444290 GTIN 4048879137751 Packaging unit 1 Electrical data		
GTIN 4048879137751 Packaging unit 1 Electrical data Capacity CX 20 ms Electrical data Supply V Operating voltage AC min. 19.2 V Operating voltage AC min. 19.2 V Operating voltage DC min. 18 V Operating voltage DC min. 18 V Operating voltage DC min. 18 V Operating voltage pc max. 30 V Cut-off peak voltage max. 55 V Current operating per contact max. 4 A Current operating per contact max. 4 A Current operating per contact max. 4 Per Management Begge of protection (EILEC 66529) PER Additional condition protection degree 3 Reted surge voltage 0.8 kV Material group (IEC 66664-1) 1 Additional suppressor Diode, Z-Diode Mechanical data Material data PUR Color housing black Material gasket PUR Locking material Steel Environmental characteristics Climatic		
Packaging unit 1		
Electrical data Supply Operating voltage AC 24 V Operating voltage AC max. 28.8 V Operating voltage AC max. 28.8 V Operating voltage DC min. 18 V Operating voltage DC min. 18 V Operating portage pC max. 30 V Cut-off peak voltage max. 55 V Current operating per contact max. 4 A Current operating per contact max. 4 A Current operating per contact max. 12 mA Degree of protection [ED Ectrical Pollution Degree 3 Rated surge voltage 0,8 kV Material group (EC 60664-1) 1 Additional suppressor Diode, 2-Diode Mechanical data Material data Cotion busing black Material gasket PUR Locking material See! Mechanical data Mounting data Mechanical data		
Capacity CX 20 ms Electrical data Supply Operating voltage AC 24 V Operating voltage AC min. 19,2 V Operating voltage DC max. 28,8 V Operating voltage DC min. 18 V Operating voltage DC max. 30 V Cut-off peak voltage max. 55 V Current operating per contact max. 4 A Current consumption max. 12 mA Diagnostics Status indication LED yellow Device protection Electrical Device protection (EN IEC 60529) IP67 Additional condition protection degree inserted, screwed Politution Degree 3 Rated surge voltage 0,8 kV Material group (IEC 60664-1) I Additional suppressor Diode, Z-Diode Mechanical data Material data Coating locking verzinkt Color housing black Material gasket PUR Locking material Steel Mechanical data Mounting data		<u> </u>
Parameter Para		
Operating voltage AC 24 V Operating voltage AC min. 19,2 V Operating voltage AC max. 28,8 V Operating voltage DC 24 V Operating voltage DC min. 18 V Operating voltage DC max. 30 V Cut-off peak voltage max. 55 V Current operating per contact max. 4 A Current operating per contact max. 12 mA Diagnostics Status indication LED yellow Degree of protection Electrical Degree of protection (EN IEC 60529) IP67 Additional condition protection degree inserted, screwed Pollution Degree 3 Rated surge voltage 0,8 kV Material group (IEC 60664-1) I Additional suppressor Diode, Z-Diode Mechanical data Material data Coloir housing black Material gasket PUR Locking material Steel Mechanical data Mounting data Mechanical data Mounting method inserted, screwed E	Capacity CX	20 ms
Operating voltage AC min. 19,2 V Operating voltage AC max. 28,8 V Operating voltage DC 24 V Operating voltage DC min. 18 V Operating voltage DC max. 30 V Cut-off peak voltage max. 55 V Current operating per contact max. 4 A Current consumption max. 12 mA Diagnostics Status indication LED yellow Device protection Electrical Degree of protection (EN IEC 60529) IP67 Additional condition protection degree inserted, screwed Pollution Degree 3 Rated surge voltage 0,8 kV Mechanical data Material data Mechanical data Material data Coating locking verzinkt Color housing black Mechanical data Munting data Mechanical data Munting data Mounting method inserted, screwed Environmental characteristics Climatic Operating temperature min.	Electrical data Supply	
Operating voltage AC max. 28,8 V Operating voltage DC 24 V Operating voltage DC min. 18 V Operating voltage DC max. 30 V Cut-off peak voltage max. 55 V Current operating per contact max. 4 A Current consumption max. 12 mA Diagnostics Status indication LED yellow Device protection Electrical Degree of protection (EN IEC 60529) IP67 Additional condition protection degree inserted, screwed Pollution Degree 3 Rated surge voltage 0,8 kV Material group (IEC 60664-1) I Additional suppressor Diode, Z-Diode Mechanical data Material data Coating locking verzinkt Color housing black Material gasket PUR Locking material steel Mechanical data Mounting data Mounting method inserted, screwed Environmental characteristics Climatic Operating temperature min. -25 °C	Operating voltage AC	24 V
Operating voltage DC 24 V Operating voltage DC min. 18 V Operating voltage DC max. 30 V Cut-off peak voltage max. 55 V Current operating per contact max. 4 A Current consumption max. 12 mA Diagnostics Status indication LED yellow Device protection Electrical Degree of protection (EN IEC 60529) IP67 Additional condition protection degree inserted, screwed Pollution Degree 3 Rated surge voltage 0,8 kV Material group (IEC 60664-1) I Additional suppressor Diode, Z-Diode Mechanical data Material data Coating locking verzinkt Color housing black Material gasket PUR Locking material Steel Mechanical data Mounting data Mounting method inserted, screwed Environmental characteristics Climatic Operating temperature min. -25 °C Operating temperature max. 24 V </td <td>Operating voltage AC min.</td> <td>19,2 V</td>	Operating voltage AC min.	19,2 V
Operating voltage DC min. 18 V Operating voltage DC max. 30 V Cut-off peak voltage max. 55 V Current consumption max. 12 mA Diagnostics Status indication LED yellow Device protection Electrical Degree of protection (EN IEC 60529) IP67 Additional condition protection degree inserted, screwed Pollution Degree 3 Rated surge voltage 0,8 kV Material group (IEC 60664-1) 1 Additional suppressor Diode, Z-Diode Mechanical data Material data Verzinkt Colting locking verzinkt Color housing black Material gasket PUR Locking material Steel Mechanical data Mounting data Mechanical data Mounting data Mounting method inserted, screwed Environmental characteristics Climatic Operating temperature min. -25 °C Operating temperature max. 85 °C	Operating voltage AC max.	28,8 V
Operating voltage DC max. 55 V Current operating per contact max. 4 A Current consumption max. 12 mA Diagnostics Status indication LED yellow Device protection Electrical Degree of protection (EN IEC 60529) IP67 Additional condition protection degree inserted, screwed Pollution Degree 3 Rated surge voltage 0,8 kV Material group (IEC 6064-1) I Additional suppressor Diode, Z-Diode Mechanical data Material data Coating locking verzinkt Color housing black Material gasket PUR Locking material Steel Mechanical data Mounting data Mounting method inserted, screwed Environmental characteristics Climatic Coperating temperature min25 °C Operating temperature max. 85 °C	Operating voltage DC	24 V
Cut-off peak voltage max. 55 V Current operating per contact max. 4 A Current consumption max. 12 mA Diagnostics Status indication LED yellow Device protection [Electrical Degree of protection (EN IEC 60529) IP67 Additional condition protection degree inserted, screwed Pollution Degree 3 Rated surge voltage 0,8 kV Material group (IEC 60664-1) I Additional suppressor Diode, Z-Diode Mechanical data Material data Coating locking verzinkt Color housing black Material gasket PUR Locking material Steel Mechanical data Mounting data Mounting method inserted, screwed Environmental characteristics Climatic Operating temperature min. -25 °C Operating temperature max. 85 °C		18 V
Current operating per contact max. 12 mA Diagnostics Status indication LED yellow Device protection Electrical Degree of protection (EN IEC 60529) IP67 Additional condition protection degree inserted, screwed Pollution Degree 3 Rated surge voltage 0,8 kV Material group (IEC 6064-1) I Additional suppressor Diode, Z-Diode Mechanical data Material data Coating locking verzinkt Color housing black Material gasket PUR Locking material Steel Mechanical data Mounting data Mounting method inserted, screwed Environmental characteristics Climatic Operating temperature min25 °C Operating temperature max. 85 °C	Operating voltage DC max.	30 V
Current consumption max. 12 mA Diagnostics Status indication LED yellow Device protection Electrical Degree of protection (EN IEC 60529) IP67 Additional condition protection degree inserted, screwed Pollution Degree 3 Rated surge voltage 0,8 kV Material group (IEC 60664-1) I Additional suppressor Diode, Z-Diode Mechanical data Material data Coating locking verzinkt Color housing black Material gasket PUR Locking material Steel Mechanical data Mounting data Mounting method inserted, screwed Environmental characteristics Climatic Operating temperature min25 °C Operating temperature max. 85 °C		55 V
Diagnostics Status indication LED yellow Device protection Electrical Degree of protection (EN IEC 60529) IP67 Additional condition protection degree inserted, screwed Pollution Degree 3 Rated surge voltage 0,8 kV Material group (IEC 60664-1) I Additional suppressor Diode, Z-Diode Mechanical data Material data Coating locking verzinkt Color housing black Material gasket PUR Locking material Steel Mechanical data Mounting data Mounting method inserted, screwed Environmental characteristics Climatic Operating temperature min. -25 °C Operating temperature max. 85 °C		4 A
Status indication LED yellow Device protection Electrical Degree of protection (EN IEC 60529) IP67 Additional condition protection degree inserted, screwed Pollution Degree 3 Rated surge voltage 0,8 kV Material group (IEC 60664-1) I Additional suppressor Diode, Z-Diode Mechanical data Material data Coating locking verzinkt Color housing black Material gasket PUR Locking material Steel Mechanical data Mounting data Mounting method inserted, screwed Environmental characteristics Climatic Operating temperature min. -25 °C Operating temperature max. 85 °C	Current consumption max.	12 mA
Device protection Electrical Degree of protection (EN IEC 60529)	Diagnostics	
Degree of protection (EN IEC 60529) IP67 Additional condition protection degree inserted, screwed Pollution Degree 3 Rated surge voltage 0,8 kV Material group (IEC 60664-1) I Additional suppressor Diode, Z-Diode Mechanical data Material data Coating locking verzinkt Color housing black Material gasket PUR Locking material steel Mechanical data Mounting data Mounting method inserted, screwed Environmental characteristics Climatic Operating temperature min25 °C Operating temperature max. 85 °C	Status indication LED	yellow
Additional condition protection degree inserted, screwed Pollution Degree 3 Rated surge voltage 0,8 kV Material group (IEC 60664-1) I Additional suppressor Diode, Z-Diode Mechanical data Material data Coating locking verzinkt Color housing black Material gasket PUR Locking material Steel Mechanical data Mounting data Mounting method inserted, screwed Environmental characteristics Climatic Operating temperature min25 °C Operating temperature max. 85 °C	Device protection Electrical	
Pollution Degree 3 Rated surge voltage 0,8 kV Material group (IEC 60664-1) I Additional suppressor Diode, Z-Diode Mechanical data Material data Coating locking verzinkt Color housing black Material gasket PUR Locking material Steel Mechanical data Mounting data Mounting method inserted, screwed Environmental characteristics Climatic Operating temperature min25 °C Operating temperature max. 85 °C	Degree of protection (EN IEC 60529)	IP67
Pollution Degree 3 Rated surge voltage 0,8 kV Material group (IEC 60664-1) I Additional suppressor Diode, Z-Diode Mechanical data Material data Coating locking verzinkt Color housing black Material gasket PUR Locking material Steel Mechanical data Mounting data Mounting method inserted, screwed Environmental characteristics Climatic Operating temperature min25 °C Operating temperature max. 85 °C		inserted, screwed
Material group (IEC 60664-1) Additional suppressor Diode, Z-Diode Mechanical data Material data Coating locking verzinkt Color housing black Material gasket PUR Locking material Steel Mechanical data Mounting data Mounting method inserted, screwed Environmental characteristics Climatic Operating temperature min. -25 °C Operating temperature max. 85 °C		3
Additional suppressor Mechanical data Material data Coating locking verzinkt Color housing black Material gasket PUR Locking material Steel Mechanical data Mounting data Mounting method inserted, screwed Environmental characteristics Climatic Operating temperature min. -25 °C Operating temperature max. 85 °C	Rated surge voltage	0,8 kV
Mechanical data Material data Coating locking verzinkt Color housing black Material gasket PUR Locking material Steel Mechanical data Mounting data Mounting method inserted, screwed Environmental characteristics Climatic Operating temperature min25 °C Operating temperature max. 85 °C	Material group (IEC 60664-1)	I
Coating locking verzinkt Color housing black Material gasket PUR Locking material Steel Mechanical data Mounting data Mounting method inserted, screwed Environmental characteristics Climatic Operating temperature min25 °C Operating temperature max. 85 °C	Additional suppressor	Diode, Z-Diode
Color housing black Material gasket PUR Locking material Steel Mechanical data Mounting data Mounting method inserted, screwed Environmental characteristics Climatic Operating temperature min25 °C Operating temperature max. 85 °C	Mechanical data Material data	
Material gasket PUR Locking material Steel Mechanical data Mounting data Mounting method inserted, screwed Environmental characteristics Climatic Operating temperature min25 °C Operating temperature max. 85 °C		verzinkt
Locking material Mechanical data Mounting data Mounting method inserted, screwed Environmental characteristics Climatic Operating temperature min25 °C Operating temperature max. 85 °C	Color housing	black
Mechanical data Mounting data Mounting method inserted, screwed Environmental characteristics Climatic Operating temperature min25 °C Operating temperature max. 85 °C	Material gasket	PUR
Mounting method inserted, screwed Environmental characteristics Climatic Operating temperature min25 °C Operating temperature max. 85 °C	Locking material	Steel
Environmental characteristics Climatic Operating temperature min25 °C Operating temperature max. 85 °C	Mechanical data Mounting data	
Operating temperature min25 °C Operating temperature max. 85 °C	Mounting method	inserted, screwed
Operating temperature max. 85 °C	Environmental characteristics Climatic	
	Operating temperature min.	-25 °C
Additional condition temperature range depending on cable quality	Operating temperature max.	85 °C
	Additional condition temperature range	depending on cable quality

The information in this Product-PDF has been compiled with the utmost care. Liability for the correctness completeness and topicality of the information is restricted to gross negligence. Version: 2024-05-04



stay connected

Important installation notes	
lote on strain relief	Protect the connectors by suitable measures from mechanical loads, e.g. by the usage of cable ties.
lote on bending radius	Attention: Observe the permissible bending radii when laying cables, as the IP protection class can be endangered by excessive bending forces.
Installation Cable	
Cable identification	627
Cable Type	2
Printing color of wire insulation	white (isolation black)
acket Color	black
ype of Certificate	cURus
mount stranding	1
Stranding	4 wires twisted
vire arrangement	black 1, black 2, black 3, green-yellow
raversing distance (C-track)	5 m @ 25 °C horizontal
Cable weigth	74,8 g/m
Material jacket	PUR
Shore hardness jacket	85 ± 5 Shore A
reedom from ingredients (jacket)	lead-free, cadmium-free, CFC-free, silicone-free
Outer-diameter (jacket)	6,5 mm
olerance outer diameter (sheath)	± 5 %
Material inner jacket	PVC
color (inner jacket)	black
Material wire insulation	PVC
mount wires	4
Outer diameter insulation	1,8 mm
Outer diameter tolerance core insulation	±5%
hore hardness wire insulation	43 ± 5 Shore D
gredient freeness wire insulation	lead-free, cadmium-free, CFC-free, silicone-free
rinting color of wire insulation	white (isolation black)
mount strands (wire)	42
Diameter of single wires	0,15 mm
Conductor crosssection (wire)	0,75 mm²
faterial conductor wire	Stranded copper wire, bare
Conductor type (wire)	strand class 6
Iominal voltage AC max.	300 V
Current load capacity (standard)	to DIN VDE 0298-4
Current load capacity min. wire	12 A
lectrical resistance line constant wire	26 Ω/km @ 20 °C
C withstand voltage (wire - wire)	2 kV @ 60 s
ower frequency withstand voltage (wire -	2 kV @ 60 s
lin. operating temperature (static)	-30 °C
fax. operating temperature (fixed)	80 °C
Operating temperature min. (dynamic)	-5 °C
Operating temperature max. (dynamic)	80 °C
V resistance	DIN EN ISO 4892-2 A
lame resistance	UL 1581 § 1100 FT2 IEC 60332-2-2 UL 1581 § 1090
hemical resistance	Good, application-related testing
Gasoline resistance	Good, application-related testing
Dil resistance	Good, application-related testing DIN EN 60811-404
Bending radius (fixed)	10 x Outer diameter