

stay connected

RJ45 male 0° / RJ45 male 0° shielded

PUR 4x2xAWG26 shielded gn UL/CSA 0,3m

Ethernet Male straight - male straight RJ45 - RJ45, 8-pole shielded

Further cable lengths on request.

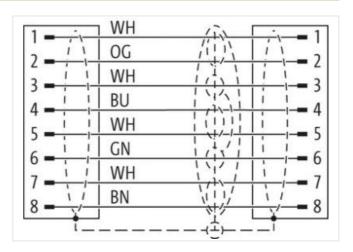
Plastic housings with good resistance against chemicals and oils.

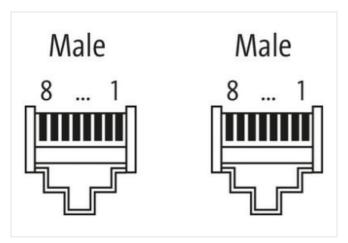
The resistance to aggressive media should be individually tested for your application. Further details on request.

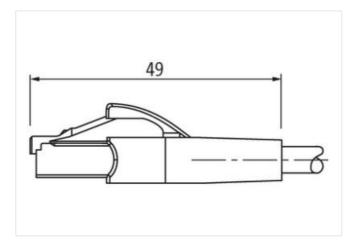
Link to Product

Illustration









Product may differ from Image









Cable length

0,3 m

Side 1

Mounting method inserted

The information in this Product-PDF has been compiled with the utmost care.

Liability for the correctness completeness and topicality of the information is restricted to gross negligence. Version: 2024-05-02



Cable outlet No. of poles Degree of protection (EN IEC 60529)	straight 8 IP20		
Degree of protection (EN IEC 60529)			
	IP20		
Side 2			
Mounting method	inserted		
Family construction form	RJ45		
Cable outlet	straight		
No. of poles	8		
Degree of protection (EN IEC 60529)	IP20		
Commercial data			
ECLASS-6.0	27061801		
ECLASS-6.1	27060307		
ECLASS-7.0	27060307		
ECLASS-8.0	27060307		
ECLASS-9.0	27060307		
ECLASS-10.1	27060307		
ECLASS-11.1	27060307		
ECLASS-12.0	27060307		
ETIM-5.0	EC002599		
customs tariff number	85444210		
GTIN	4048879618793		
Packaging unit	1		
Electrical data Supply			
Operating voltage DC max.	60 V		
Current operating per contact max.	1,5 A		
Industrial communication			
Transfer parameters	CAT6, Class EA (ISO/IEC 11801:2002), (EN 50173-1)		
Data transmission rate max.	10 GBit/s		
Diagnostics			
Status indication LED	no		
Device protection Electrical			
Degree of protection (EN IEC 60529)	IP20		
Additional condition protection degree	inserted, screwed		
Pollution Degree	3		
Rated surge voltage	1 kV		
Material group (IEC 60664-1)	T. Control of the con		

M	ec	na	nı	cai	d	ata

Contour for corrugated hose without

Mechanical data | Material data

Material housing PUR Locking material PΑ

Mechanical data | Mounting data

Looking techniques Snap-in connector

Environmental characteristics | Climatic

Operating temperature min. -25 °C 85 °C Operating temperature max.

Additional condition temperature range depending on cable quality

Important installation notes

Note on strain relief Protect the connectors by suitable measures from mechanical loads, e.g. by the usage of cable ties.



stay connected

Note on bending radius

Attention: Observe the permissible bending radii when laying cables, as the IP protection class can be endangered by excessive bending forces.

	2
Installation Cable	
Cable identification	790
Jacket Color	green
Type of Certificate	cURus
Amount stranding	4
Stranding	2 wires twisted
Amount stranding (type 2)	1
Stranding (type 2)	4 Stranded joints twisted
Cable shielding (type)	copper braid, tinned
Cable shielding (coverage)	65 %
Banding	Foil
wire arrangement	(white, orange), (white, blue), (white, brown), (white, green)
Cable weigth	52,8 g/m
Material jacket	PUR
Shore hardness jacket	89 Shore A
Freedom from ingredients (jacket)	lead-free, CFC-free, halogen-free
Outer-diameter (jacket)	6,4 mm
Tolerance outer diameter (sheath)	±5%
Material wire insulation	PE
Amount wires	8
Outer diameter insulation	1,05 mm
Outer diameter tolerance core insulation	±5%
Shore hardness wire insulation	65 Shore D
Ingredient freeness wire insulation	lead-free, CFC-free, halogen-free
Amount strands (wire)	7
Diameter of single wires	26 AWG
Conductor crosssection (wire)	26 AWG
Material conductor wire	Stranded copper wire, bare
Nominal voltage AC max.	125 V
Current load capacity (standard)	to DIN VDE 0298-4
Current load capacity min. wire	2 A
Electrical resistance line constant wire	140 Ω/km @ 20 °C
AC withstand voltage (wire - wire)	2 kV @ 60 s
Electrical capacity line constant (wire - wire)	44000 pF/km
Power frequency withstand voltage (wire - jacket)	2 kV @ 60 s
AC withstand voltage (wire - shield)	2 kV @ 60 s
Loop resistance	5000 MΩ × km
Min. operating temperature (static)	-40 °C
Max. operating temperature (fixed)	80 °C
Operating temperature min. (dynamic)	-30 °C
Operating temperature max. (dynamic)	70 °C
Flame resistance	IEC 60332-2-2 UL 1581 § 1100 FT2 UL 1581 § 1090
chemical resistance	Good, application-related testing
Gasoline resistance	Good, application-related testing
Oil resistance	Good, application-related testing DIN EN 60811-404
Bending radius (fixed)	8 x Outer diameter
Bending radius (dynamic)	10 x Outer diameter