


M8 male 0° / M8 female 0° A-cod.

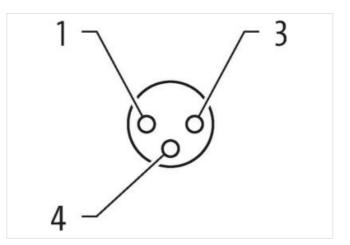
PUR 3x0.25 gy UL/CSA 5m

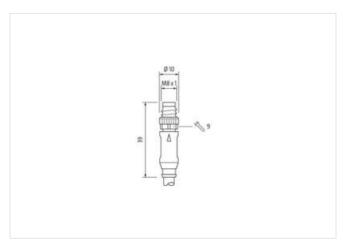
## ⚠ NOTICE ⚠ PRODUCT IS DISCONTINUED. PLEASE HAVE A LOOK AT THE ALTERNATIVE PRODUCTS.

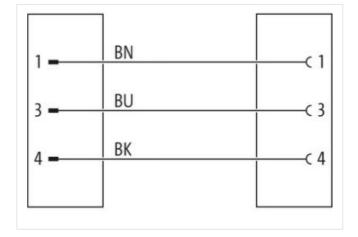
Male straight – female straight M8 – M8, 3-pole Art-No. 7005 - M12 Lite - (plastic hexagonal screw) on request Further cable lengths on request. Plastic housings with good resistance against chemicals and oils. The resistance to aggressive media should be individually tested for your application. Further details on request.

## Link to Product



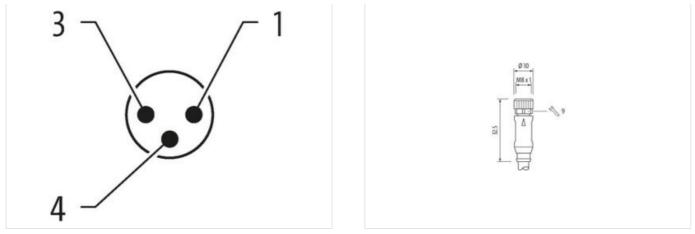






The information in this Product-PDF has been compiled with the utmost care. Liability for the correctness completeness and topicality of the information is restricted to gross negligence. Version: 2024-05-16





Product may differ from Image



Cable length	5 m
Side 1	
Tightening torque	0,4 Nm
Mounting method	inserted, screwed
Coating contact	gold plated
Family construction form	M8
Thread	M8 x 1
suitable for corrugated tube (internal $\emptyset$ )	6,5 mm
Material contact	Copper alloy
No. of poles	3
Width across flats	SW9
Side 2	
Tightening torque	0,4 Nm
Mounting method	inserted, screwed
Coating contact	gold plated
Family construction form	M8
Thread	M8 x 1
Material contact	Copper alloy
No. of poles	3
Commercial data	
ECLASS-6.0	27279218
ECLASS-6.1	27279218
ECLASS-7.0	27279218
ECLASS-8.0	27279218
ECLASS-9.0	27060311
ECLASS-10.1	27060311
ECLASS-11.1	27060311
ECLASS-12.0	27060311
ETIM-5.0	EC001855
customs tariff number	85444290
GTIN	4048879131612
Packaging unit	1
Electrical data   Supply	

The information in this Product-PDF has been compiled with the utmost care. Liability for the correctness completeness and topicality of the information is restricted to gross negligence. Version: 2024-05-16



	50.1/
Operating voltage AC max.	50 V
Operating voltage DC max.	60 V
Operating voltage AC (UL-listed)	30 V
Operating voltage DC (UL-listed)	30 V
Current operating per contact max.	4 A
Diagnostics	
Status indication LED	no
Device protection   Electrical	
Degree of protection (EN IEC 60529)	IP65, IP67, IP68, IP66K
Additional condition protection degree	inserted, screwed
Pollution Degree	3
Rated surge voltage	1,5 kV
Material group (IEC 60664-1)	
Mechanical data   Material data	
Coating locking	Nickeled
Material gasket	FKM
Material housing	PUR
Locking material	Zinc die-casting
Mechanical data   Mounting data	
Mounting method	inserted, screwed, Shaking protection
Environmental characteristics   Climatic	
•	
Operating temperature min.	-25 °C 85 °C
Dperating temperature max. Additional condition temperature range	depending on cable quality
	depending on cable quality
Important installation notes	
Note on strain relief	Protect the connectors by suitable measures from mechanical loads, e.g. by the usage of cable ties.
Note on bending radius	Attention: Observe the permissible bending radii when laying cables, as the IP protection class can be endangered by excessive bending forces.
Conformity	
-	DIN EN 61076-2-114 (M8)
-	DIN EN 61076-2-114 (M8)
Product standard Installation   Cable	
Product standard Installation   Cable Cable identification	220
Product standard Installation   Cable Cable identification Cable Type	220 2
Product standard Installation   Cable Cable identification Cable Type Jacket Color	220 2 gray
Product standard Installation   Cable Cable identification Cable Type Jacket Color Type of Certificate	220 2
Product standard Installation   Cable Cable identification Cable Type Jacket Color Type of Certificate Amount stranding	220 2 gray cURus
Product standard Installation   Cable Cable identification Cable Type Jacket Color Type of Certificate Amount stranding Stranding	220 2 gray cURus 1
Product standard Installation   Cable Cable identification Cable Type Jacket Color Type of Certificate Amount stranding Stranding wire arrangement	220       2       gray       cURus       1       3 wires twisted
Product standard Installation   Cable Cable identification Cable Type Jacket Color Type of Certificate Amount stranding Stranding wire arrangement Cable weigth	220         2         gray         cURus         1         3 wires twisted         brown, black, blue
Product standard Installation   Cable Cable identification Cable Type lacket Color Type of Certificate Amount stranding Stranding vire arrangement Cable weigth Material jacket	220         2         gray         cURus         1         3 wires twisted         brown, black, blue         26,62 g/m
Product standard Installation   Cable Cable identification Cable Type Jacket Color Type of Certificate Amount stranding Stranding wire arrangement Cable weigth Material jacket Shore hardness jacket	220         2         gray         cURus         1         3 wires twisted         brown, black, blue         26,62 g/m         PUR
Product standard Installation   Cable Cable identification Cable Type Jacket Color Type of Certificate Amount stranding Stranding wire arrangement Cable weigth Material jacket Shore hardness jacket Freedom from ingredients (jacket)	220         2         gray         cURus         1         3 wires twisted         brown, black, blue         26,62 g/m         PUR         85 ± 5 Shore A
Product standard Installation   Cable Cable identification Cable Type Jacket Color Type of Certificate Amount stranding Stranding wire arrangement Cable weigth Material jacket Shore hardness jacket Freedom from ingredients (jacket) Duter-diameter (jacket)	220         2         gray         cURus         1         3 wires twisted         brown, black, blue         26,62 g/m         PUR         85 ± 5 Shore A         lead-free, cadmium-free, CFC-free, silicone-free
Product standard Installation   Cable Cable identification Cable Type Jacket Color Type of Certificate Amount stranding Stranding wire arrangement Cable weigth Material jacket Shore hardness jacket Freedom from ingredients (jacket) Cuter-diameter (jacket) Folerance outer diameter (sheath)	220         2         gray         cURus         1         3 wires twisted         brown, black, blue         26,62 g/m         PUR         85 ± 5 Shore A         lead-free, cadmium-free, CFC-free, silicone-free         4,3 mm
Product standard Installation   Cable Cable identification Cable Type Jacket Color Type of Certificate Amount stranding Stranding wire arrangement Cable weigth Material jacket Shore hardness jacket Freedom from ingredients (jacket) Duter-diameter (jacket) Tolerance outer diameter (sheath) Material wire insulation	220         gray         cURus         1         3 wires twisted         brown, black, blue         26,62 g/m         PUR         85 ± 5 Shore A         lead-free, cadmium-free, CFC-free, silicone-free         4,3 mm         ± 5 %
Product standard Installation   Cable Cable identification Cable Type Jacket Color Type of Certificate Amount stranding Stranding wire arrangement Cable weigth Material jacket Shore hardness jacket Freedom from ingredients (jacket) Outer-diameter (jacket) Tolerance outer diameter (sheath) Material wire insulation Amount wires	220         2         gray         cURus         1         3 wires twisted         brown, black, blue         26,62 g/m         PUR         85 ± 5 Shore A         lead-free, cadmium-free, CFC-free, silicone-free         4,3 mm         ± 5 %         PVC
Product standard Installation   Cable Cable identification Cable Type Jacket Color Type of Certificate Amount stranding Stranding wire arrangement Cable weigth Material jacket Shore hardness jacket Freedom from ingredients (jacket) Duter-diameter (jacket) Tolerance outer diameter (sheath) Material wire insulation Amount wires Duter diameter insulation	220         gray         cURus         1         3 wires twisted         brown, black, blue         26,62 g/m         PUR         85 ± 5 Shore A         lead-free, cadmium-free, CFC-free, silicone-free         4,3 mm         ± 5 %         PVC         3
Product standard Installation   Cable Cable identification Cable Type Jacket Color Type of Certificate Amount stranding Stranding wire arrangement Cable weigth Material jacket Shore hardness jacket Freedom from ingredients (jacket) Outer-diameter (jacket) Tolerance outer diameter (sheath) Material wire insulation Amount wires Outer diameter insulation Outer diameter insulation Outer diameter tolerance core insulation	220         2         gray         cURus         1         3 wires twisted         brown, black, blue         26,62 g/m         PUR         85 ± 5 Shore A         lead-free, cadmium-free, CFC-free, silicone-free         4,3 mm         ± 5 %         PVC         3         1,25 mm
Product standard	220         2         gray         cURus         1         3 wires twisted         brown, black, blue         26,62 g/m         PUR         85 ± 5 Shore A         lead-free, cadmium-free, CFC-free, silicone-free         4,3 mm         ± 5 %         PVC         3         1,25 mm         ± 5 %

The information in this Product-PDF has been compiled with the utmost care. Liability for the correctness completeness and topicality of the information is restricted to gross negligence. Version: 2024-05-16



Amount strands (wire)	32
Diameter of single wires	0,1 mm
Conductor crosssection (wire)	0,25 mm <sup>2</sup>
Material conductor wire	Stranded copper wire, bare
Conductor type (wire)	strand class 6
Traversing distance (C-track)	5 m @ 25 °C   horizontal
Nominal voltage AC max.	300 V
Current load capacity (standard)	to DIN VDE 0298-4
Current load capacity min. wire	4,5 A
Electrical resistance line constant wire	79 Ω/km @ 20 °C
AC withstand voltage (wire - wire)	2 kV @ 60 s
Power frequency withstand voltage (wire - jacket)	2 kV @ 60 s
Min. operating temperature (static)	-30 °C
Max. operating temperature (fixed)	0° C
Operating temperature min. (dynamic)	-5 °C
Operating temperature max. (dynamic)	0° C
Flame resistance	UL 1581 § 1090   IEC 60332-2-2   UL 1581 § 1100 FT2
chemical resistance	Good, application-related testing
Gasoline resistance	Good, application-related testing
Oil resistance	DIN EN 60811-404   Good, application-related testing
Bending radius (fixed)	10 x Outer diameter
Bending radius (dynamic)	15 x Outer diameter
Travel speed (C-track)	2 Mio. @ 25 °C

The information in this Product-PDF has been compiled with the utmost care. Liability for the correctness completeness and topicality of the information is restricted to gross negligence. Version: 2024-05-16