

## M8 male 0° / M12 female 0° A-cod.

PUR 4x0.25 bk UL/CSA 2m

## ⚠ NOTICE ⚠ PRODUCT IS DISCONTINUED. PLEASE HAVE A LOOK AT THE ALTERNATIVE PRODUCTS.

Male straight - female straight

M8 - M12, 4-pole

M12, A-coded

Art-No. 7005 - M12/M8 Lite - (plastic hexagonal screw) on request

Further cable lengths on request.

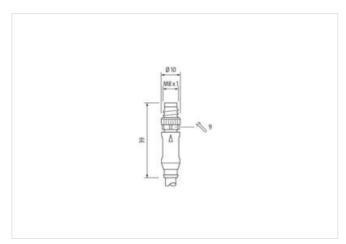
Plastic housings with good resistance against chemicals and oils.

The resistance to aggressive media should be individually tested for your application. Further details on request.

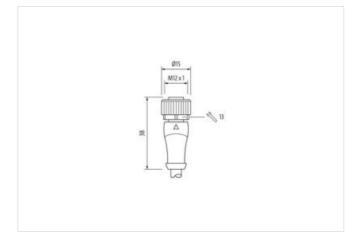
## **Link to Product**

## Illustration

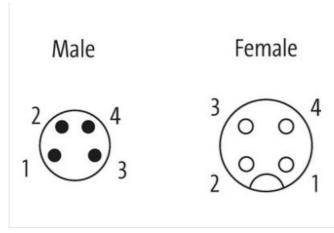












Product may differ from Image











Fightening torque         0.4 Nm           Jounting method         inserted, screwed           Joating contact         gold plated           Family construction form         M8           Hrhead         M8 x 1           Juitable for corrugated tube (internal Ø)         6,5 mm           Joding         A           Alaterial contact         Copper alloy           No. of poles         4           Width across flats         SW9           Side 2           Tightening torque         0,6 Nm           Mounting method         inserted, screwed           Coating contact         gold plated           armily construction form         M12           Thread         M12 x 1           uitable for corrugated tube (internal Ø)         10 mm           Coding         A           Alaterial contact         Copper alloy           No. of poles         4           Width across flats         SW13           Commercial data           ECLASS-6.0         27279218           ECLASS-7.0         27279218           ECLASS-9.0         27269311	Cable length	2 m
Inserted   Inserted	Side 1	
Coating contact         gold plated           amily construction form         M8           Thread         M8 x 1           witable for corrugated tube (internal Ø)         6.5 mm           Coding         A           Material contact         Copper alloy           Vo. of poles         4           Vidth across flats         SW9           Side 2         Side 2           Tightening torque         0.6 Nm           Mounting method         inserted, screwed           Coating contact         gold plated           Family construction form         M12           Thread         M12 x 1           witable for corrugated tube (internal Ø)         10 mm           Doding         A           Alaterial contact         Copper alloy           No. of poles         4           Width across flats         SW13           Commercial data         27279218           CCLASS-6.1         27279218           CCLASS-6.2         27279218           CCLASS-8.0         27279218           CCLASS-9.0         2706311	Tightening torque	0,4 Nm
Family construction form         M8           Thread         M8 x 1           utilable for corrugated tube (internal Ø)         6,5 mm           Jocoting         A           Material contact         Copper alloy           Jo. of poles         4           Vidth across flats         SW9           Side 2           Tightening torque         0,6 Nm           Mounting method         inserted, screwed           Joaning contact         gold plated           amily construction form         M12           Thread         M12 x 1           uitable for corrugated tube (internal Ø)         10 mm           Coding         A           Adaterial contact         Copper alloy           Vo. of poles         4           Vidth across flats         SW13           Commercial data           ECLASS-6.0         27279218           ECLASS-7.0         27279218           ECLASS-8.0         27279218           ECLASS-9.0         27600311	Mounting method	inserted, screwed
Thread         M8 x 1           witable for corrugated tube (internal Ø)         6,5 mm           Joding         A           Alaterial contact         Copper alloy           Jo. of poles         4           Width across flats         SW9           Side 2           Tightening torque         0,6 Nm           Mounting method         inserted, screwed           Joaning contact         gold plated           Family construction form         M12           Thread         M12 x 1           Thread         M12 x 1           Unitable for corrugated tube (internal Ø)         10 mm           Coding         A           Material contact         Copper alloy           No. of poles         4           Width across flats         SW13           Commercial data           ECLASS-6.0         27279218           ECLASS-7.0         27279218           ECLASS-8.0         27279218           ECLASS-9.0         27060311	Coating contact	gold plated
Luitable for corrugated tube (internal Ø)         6,5 mm           Coding         A           Material contact         Copper alloy           Vo. of poles         4           Vidth across flats         SW9           Side 2           Tightening torque           Mounting method         inserted, screwed           Joating contact         gold plated           Firead         M12 x 1           Thread         M12 x 1           Internal contact         Copper alloy           Jocoting         A           Adaterial contact         Copper alloy           Jo. of poles         4           Vitth across flats         SW13           Commercial data           ECLASS-6.0         27279218           ECLASS-7.0         27279218           ECLASS-8.0         27279218           ECLASS-9.0         27060311	Family construction form	M8
Coding         A           Material contact         Copper alloy           No. of poles         4           Width across flats         SW9           Side 2           Tightening torque         0.6 Nm           Mounting method         inserted, screwed           Joating contact         gold plated           Family construction form         M12           Thread         M12 x 1           Suitable for corrugated tube (internal Ø)         10 mm           Jodding         A           Alaterial contact         Copper alloy           No. of poles         4           Width across flats         SW13           Commercial data           ECLASS-6.0         27279218           ECLASS-7.0         27279218           ECLASS-8.0         27279218           ECLASS-9.0         27060311	Thread	M8 x 1
Material contact         Copper alloy           No. of poles         4           Width across flats         SW9           Side 2           Tightening torque         0,6 Nm           Mounting method         inserted, screwed           Doating contact         gold plated           armity construction form         M12           Thread         M12 x 1           uitable for corrugated tube (internal Ø)         10 mm           Coding         A           Afaterial contact         Copper alloy           No. of poles         4           Vidth across flats         SW13           Commercial data           ECLASS-6.0         27279218           ECLASS-7.0         27279218           ECLASS-8.0         27279218           ECLASS-9.0         27279218	suitable for corrugated tube (internal Ø)	6,5 mm
No. of poles   4	Coding	A
Side 2         Side 2           Tightening torque         0,6 Nm           Mounting method         inserted, screwed           Coating contact         gold plated           Family construction form         M12           Thread         M12 x 1           suitable for corrugated tube (internal Ø)         10 mm           Coding         A           Material contact         Copper alloy           No. of poles         4           Width across flats         SW13           Commercial data           ECLASS-6.0         27279218           ECLASS-6.1         27279218           ECLASS-7.0         27279218           ECLASS-8.0         27279218           ECLASS-9.0         27279218	Material contact	Copper alloy
Side 2           Tightening torque         0,6 Nm           Mounting method         inserted, screwed           Coating contact         gold plated           Family construction form         M12           Thread         M12 x 1           suitable for corrugated tube (internal Ø)         10 mm           Odding         A           Material contact         Copper alloy           No. of poles         4           Width across flats         SW13           Commercial data           ECLASS-6.0         27279218           ECLASS-6.1         27279218           ECLASS-7.0         27279218           ECLASS-8.0         27279218           ECLASS-9.0         2700011	No. of poles	4
Tightening torque         0,6 Nm           Mounting method         inserted, screwed           Coating contact         gold plated           Family construction form         M12           Thread         M12 x 1           Invitable for corrugated tube (internal Ø)         10 mm           Coding         A           Material contact         Copper alloy           No. of poles         4           Width across flats         SW13           Commercial data           ECLASS-6.0         27279218           ECLASS-6.1         27279218           ECLASS-7.0         27279218           ECLASS-8.0         27279218           ECLASS-9.0         27060311	Width across flats	SW9
Mounting method inserted, screwed  Coating contact gold plated  Family construction form M12  Thread M12 x 1  Luitable for corrugated tube (internal Ø) 10 mm  Coding A  Material contact Copper alloy  No. of poles 4  Width across flats SW13  Commercial data  ECLASS-6.0 27279218  ECLASS-7.0 27279218  ECLASS-8.0 2779218  ECLASS-9.0 27060311	Side 2	
Coating contact         gold plated           Family construction form         M12           Thread         M12 x 1           suitable for corrugated tube (internal Ø)         10 mm           Coding         A           Material contact         Copper alloy           No. of poles         4           Width across flats         SW13           Commercial data           ECLASS-6.0         27279218           ECLASS-7.0         27279218           ECLASS-8.0         27279218           ECLASS-9.0         27060311	Tightening torque	0,6 Nm
Family construction form         M12           Thread         M12 x 1           suitable for corrugated tube (internal Ø)         10 mm           Coding         A           Material contact         Copper alloy           No. of poles         4           Width across flats         SW13           Commercial data           ECLASS-6.0         27279218           ECLASS-6.1         27279218           ECLASS-7.0         27279218           ECLASS-8.0         27279218           ECLASS-9.0         27060311	Mounting method	inserted, screwed
Thread         M12 x 1           suitable for corrugated tube (internal Ø)         10 mm           Coding         A           Material contact         Copper alloy           No. of poles         4           Width across flats         SW13           Commercial data           ECLASS-6.0         27279218           ECLASS-6.1         27279218           ECLASS-7.0         27279218           ECLASS-8.0         27279218           ECLASS-9.0         27060311	Coating contact	gold plated
Coding   A   Copper alloy	Family construction form	M12
Coding         A           Material contact         Copper alloy           No. of poles         4           Width across flats         SW13           Commercial data           ECLASS-6.0         27279218           ECLASS-6.1         27279218           ECLASS-7.0         27279218           ECLASS-8.0         27279218           ECLASS-9.0         27060311	Thread	M12 x 1
Material contact         Copper alloy           No. of poles         4           Width across flats         SW13           Commercial data           ECLASS-6.0         27279218           ECLASS-6.1         27279218           ECLASS-7.0         27279218           ECLASS-8.0         27279218           ECLASS-9.0         27060311	suitable for corrugated tube (internal Ø)	10 mm
No. of poles 4 Width across flats SW13  Commercial data  ECLASS-6.0 27279218 ECLASS-6.1 27279218 ECLASS-7.0 27279218 ECLASS-8.0 27279218 ECLASS-9.0 27060311	Coding	A
Width across flats         SW13           Commercial data         27279218           ECLASS-6.0         27279218           ECLASS-6.1         27279218           ECLASS-7.0         27279218           ECLASS-8.0         27279218           ECLASS-9.0         27060311	Material contact	Copper alloy
Commercial data       ECLASS-6.0     27279218       ECLASS-6.1     27279218       ECLASS-7.0     27279218       ECLASS-8.0     27279218       ECLASS-9.0     27060311	No. of poles	4
ECLASS-6.0 27279218 ECLASS-6.1 27279218 ECLASS-7.0 27279218 ECLASS-8.0 27279218 ECLASS-9.0 27060311	Width across flats	SW13
ECLASS-6.1 27279218 ECLASS-7.0 27279218 ECLASS-8.0 27279218 ECLASS-9.0 27060311	Commercial data	
ECLASS-7.0 27279218 ECLASS-8.0 27279218 ECLASS-9.0 27060311	ECLASS-6.0	27279218
ECLASS-8.0 27279218 ECLASS-9.0 27060311	ECLASS-6.1	27279218
ECLASS-9.0 27060311	ECLASS-7.0	27279218
0700044	ECLASS-8.0	27279218
ECLASS-10.1 27060311	ECLASS-9.0	27060311
	ECLASS-10.1	27060311
ECLASS-11.1 27060311	ECLASS-11.1	27060311
ECLASS-12.0 27060311	ECLASS-12.0	27060311

The information in this Product-PDF has been compiled with the utmost care. Liability for the correctness completeness and topicality of the information is restricted to gross negligence. Version: 2024-05-19



stay connected

ETIM-5.0	EC001855
customs tariff number	85444290
GTIN	4048879123440
Packaging unit	1
Electrical data   Supply	
Operating voltage AC max.	50 V
Operating voltage DC max.	60 V
Operating voltage AC (UL-listed)	30 V
Operating voltage DC (UL-listed)	30 V
Current operating per contact max.	4 A
Device protection   Electrical	···
Degree of protection (EN IEC 60529)	IP65, IP67, IP68, IP66K
Additional condition protection degree	inserted, screwed
Pollution Degree	3
Rated surge voltage	1,5 kV
Material group (IEC 60664-1)	1,5 KV
	'
Mechanical data   Material data	
Coating locking	Nickeled
Material gasket	FKM
Material housing	PUR
Locking material	Zinc die-casting
Mechanical data   Mounting data	
Mounting method	inserted, screwed, Shaking protection
Environmental characteristics   Climatic	
Operating temperature min.	-25 °C
Operating temperature max.	85 °C
Additional condition temperature range	depending on cable quality
Important installation notes	
Note on strain relief	Protect the connectors by suitable measures from mechanical loads, e.g. by the usage of cable ties.
Note on bending radius	<b>Attention:</b> Observe the permissible bending radii when laying cables, as the IP protection class can be endangered by excessive bending forces.
Conformity	
Product standard	DIN EN 61076-2-101 (M12), DIN EN 61076-2-114 (M8)
Installation   Cable	
wire arrangement	brown, black, blue, white
Cable identification	621
Cable Type	2
Jacket Color	black
Type of Certificate	cURus
Amount stranding	1
Stranding	4 wires twisted
wire arrangement	brown, black, blue, white
Cable weigth	32,01 g/m
Material jacket	PUR
Shore hardness jacket	85 ± 5 Shore A
Freedom from ingredients (jacket)	lead-free, cadmium-free, CFC-free, silicone-free
Outer-diameter (jacket)	4,6 mm
Tolerance outer diameter (sheath)	± 5 %
Material wire insulation	PVC
Amount wires	4
Outer diameter insulation	1,25 mm

The information in this Product-PDF has been compiled with the utmost care. Liability for the correctness completeness and topicality of the information is restricted to gross negligence. Version: 2024-05-19



Outer diameter tolerance core insulation	±5%
Shore hardness wire insulation	43 ± 5 Shore D
Material properties wire insulation	good machinability
Ingredient freeness wire insulation	lead-free, cadmium-free, CFC-free, silicone-free
Amount strands (wire)	32
Diameter of single wires	0,1 mm
Conductor crosssection (wire)	0,25 mm²
Material conductor wire	Stranded copper wire, bare
Conductor type (wire)	strand class 6
Nominal voltage AC max.	300 V
Current load capacity (standard)	to DIN VDE 0298-4
Current load capacity min. wire	3,6 A
Electrical resistance line constant wire	79 Ω/km @ 20 °C
AC withstand voltage (wire - wire)	2 kV @ 60 s
Power frequency withstand voltage (wire - jacket)	2 kV @ 60 s
Min. operating temperature (static)	-30 °C
Max. operating temperature (fixed)	80 °C
Operating temperature min. (dynamic)	-5 ℃
Operating temperature max. (dynamic)	80 °C
UV resistance	DIN EN ISO 4892-2 A
Flame resistance	IEC 60332-2-2   UL 1581 § 1090   UL 1581 § 1100 FT2
chemical resistance	Good, application-related testing
Gasoline resistance	Good, application-related testing
Oil resistance	Good, application-related testing   DIN EN 60811-404
Bending radius (fixed)	10 x Outer diameter
Bending radius (dynamic)	15 x Outer diameter
No. of bending cycles (C-track)	2 Mio. @ 25 °C
Traversing distance (C-track)	5 m @ 25 °C   horizontal
Travel speed (C-track)	3,3 m/s @ 25 °C