

stay connected

M8 male 0° / M8 male 0° A-cod. shielded

PUR 1x4xAWG26 shielded gn UL/CSA+drag ch. 10m

Ethernet CAT5 Male straight - male straight M8 - M8, 4-pole shielded


Further cable lengths on request.

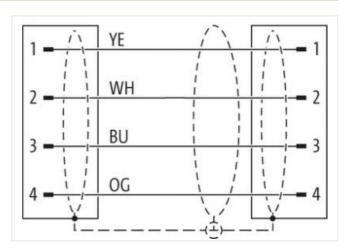
Plastic housings with good resistance against chemicals and oils.

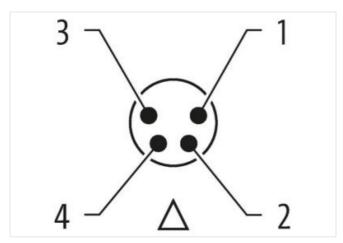
The resistance to aggressive media should be individually tested for your application. Further details on request.

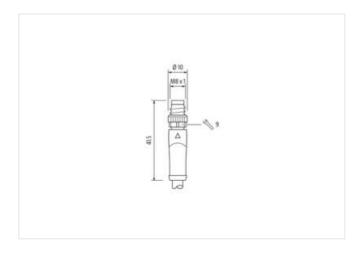
Link to Product

Illustration









Product may differ from Image













Cable length

10 m

Side 1

Tightening torque

0,4 Nm

The information in this Product-PDF has been compiled with the utmost care.

Liability for the correctness completeness and topicality of the information is restricted to gross negligence. Version: 2024-05-18



stay connected

Mounting method	inserted, screwed
Coating contact	gold plated
Family construction form	M8
Thread	M8 x 1
suitable for corrugated tube (internal Ø)	8,5 mm
Material contact	Copper alloy
No. of poles	4
Width across flats	SW9
Side 2	
Tightening torque	0,4 Nm
Mounting method	inserted, screwed
Coating contact	gold plated
Family construction form	M8
Thread	M8 x 1
Material contact	Copper alloy
No. of poles	4
Commercial data	
ECLASS-6.0	27061801
ECLASS-6.1	27060307
ECLASS-7.0	27060307
ECLASS-8.0	27060307
ECLASS-9.0	27060307
ECLASS-10.1	27060307
ECLASS-11.1	27060307
ECLASS-12.0	27060307
ETIM-5.0	EC002599
customs tariff number	85444290
GTIN	4048879362528
Packaging unit	1
Electrical data Supply	
	COM
Operating voltage DC max. Current operating per contact max.	60 V
· · · · · · · · · · · · · · · · · · ·	1,5 A
Industrial communication	
Transfer parameters	With reference to CAT5, Class D (ISO/IEC 11801)
Data transmission rate max.	100 MBit/s
Diagnostics	
Status indication LED	no
Device protection Electrical	
Degree of protection (EN IEC 60529)	IP65, IP67, IP68, IP66K
Additional condition protection degree	inserted, screwed
Pollution Degree	3
Rated surge voltage	1,5 kV
Material group (IEC 60664-1)	I
Mechanical data Material data	
Coating locking	nickel plated
Material housing	PUR
Locking material	Brass
Mechanical data Mounting data	
,	
Mounting method	inserted, screwed, Shaking protection



stay connected

Departing temperature max. Additional condition temperature range Important installation notes Note on strain relief Note on bending radius Conformity Product standard Installation Cable wire arrangement Cable identification lacket Color Type of Certificate Amount stranding Cable shielding (type) Cable shielding (coverage) Banding Filler wire arrangement	85 °C depending on cable quality Protect the connectors by suitable measures from mechanical loads, e.g. by the usage of cable ties. Attention: Observe the permissible bending radii when laying cables, as the IP protection class can be endangered by excessive bending forces. DIN EN 61076-2-114 (M8) white, orange, blue, yellow 791 green cURus 1 4 wires star-shaped twisted copper braid, tinned 85 % Fiber tape, Fleece, Foil yes
Important installation notes Note on strain relief Note on bending radius Conformity Product standard Installation Cable wire arrangement Cable identification Dacket Color Type of Certificate Amount stranding Stranding Cable shielding (type) Cable shielding (coverage) Banding Filler	Protect the connectors by suitable measures from mechanical loads, e.g. by the usage of cable ties. Attention: Observe the permissible bending radii when laying cables, as the IP protection class can be endangered by excessive bending forces. DIN EN 61076-2-114 (M8) white, orange, blue, yellow 791 green cURus 1 4 wires star-shaped twisted copper braid, tinned 85 % Fiber tape, Fleece, Foil
Conformity Product standard Installation Cable wire arrangement Cable identification Jacket Color Type of Certificate Amount stranding Stranding Cable shielding (type) Cable shielding (coverage) Banding Filler	Attention: Observe the permissible bending radii when laying cables, as the IP protection class can be endangered by excessive bending forces. DIN EN 61076-2-114 (M8) white, orange, blue, yellow 791 green cURus 1 4 wires star-shaped twisted copper braid, tinned 85 % Fiber tape, Fleece, Foil
Conformity Product standard Installation Cable wire arrangement Cable identification lacket Color Type of Certificate Amount stranding Stranding Cable shielding (type) Cable shielding (coverage) Banding Filler	Attention: Observe the permissible bending radii when laying cables, as the IP protection class can be endangered by excessive bending forces. DIN EN 61076-2-114 (M8) white, orange, blue, yellow 791 green cURus 1 4 wires star-shaped twisted copper braid, tinned 85 % Fiber tape, Fleece, Foil
Conformity Product standard Installation Cable wire arrangement Cable identification Jacket Color Type of Certificate Amount stranding Stranding Cable shielding (type) Cable shielding (coverage) Banding Filler	Attention: Observe the permissible bending radii when laying cables, as the IP protection class can be endangered by excessive bending forces. DIN EN 61076-2-114 (M8) white, orange, blue, yellow 791 green cURus 1 4 wires star-shaped twisted copper braid, tinned 85 % Fiber tape, Fleece, Foil
Product standard Installation Cable wire arrangement Cable identification Jacket Color Type of Certificate Amount stranding Stranding Cable shielding (type) Cable shielding (coverage) Banding Filler	white, orange, blue, yellow 791 green cURus 1 4 wires star-shaped twisted copper braid, tinned 85 % Fiber tape, Fleece, Foil
Installation Cable vire arrangement Cable identification Jacket Color Type of Certificate Amount stranding Stranding Cable shielding (type) Cable shielding (coverage) Banding Filler	white, orange, blue, yellow 791 green cURus 1 4 wires star-shaped twisted copper braid, tinned 85 % Fiber tape, Fleece, Foil
vire arrangement Cable identification Jacket Color Type of Certificate Amount stranding Stranding Cable shielding (type) Cable shielding (coverage) Banding Filler	791 green cURus 1 4 wires star-shaped twisted copper braid, tinned 85 % Fiber tape, Fleece, Foil
Cable identification Jacket Color Type of Certificate Amount stranding Stranding Cable shielding (type) Cable shielding (coverage) Banding Filler	791 green cURus 1 4 wires star-shaped twisted copper braid, tinned 85 % Fiber tape, Fleece, Foil
Jacket Color Type of Certificate Amount stranding Stranding Cable shielding (type) Cable shielding (coverage) Banding Filler	green cURus 1 4 wires star-shaped twisted copper braid, tinned 85 % Fiber tape, Fleece, Foil
Type of Certificate Amount stranding Stranding Cable shielding (type) Cable shielding (coverage) Banding Filler	cURus 1 4 wires star-shaped twisted copper braid, tinned 85 % Fiber tape, Fleece, Foil
Amount stranding Stranding Cable shielding (type) Cable shielding (coverage) Banding Filler	cURus 1 4 wires star-shaped twisted copper braid, tinned 85 % Fiber tape, Fleece, Foil
Amount stranding Stranding Cable shielding (type) Cable shielding (coverage) Banding Filler	1 4 wires star-shaped twisted copper braid, tinned 85 % Fiber tape, Fleece, Foil
Stranding Cable shielding (type) Cable shielding (coverage) Banding	4 wires star-shaped twisted copper braid, tinned 85 % Fiber tape, Fleece, Foil
Cable shielding (type) Cable shielding (coverage) Banding Filler	copper braid, tinned 85 % Fiber tape, Fleece, Foil
Cable shielding (coverage) Banding Filler	85 % Fiber tape, Fleece, Foil
Banding Filler	Fiber tape, Fleece, Foil
Filler	· · · · · · · · · · · · · · · · · · ·
	ves
vire arrangement	•
	white, orange, blue, yellow
Cable weigth	59,4 g/m
Material jacket	PUR
reedom from ingredients (jacket)	lead-free, CFC-free, halogen-free
Outer-diameter (jacket)	4,9 mm
Folerance outer diameter (sheath)	± 5 %
Material wire insulation	PP
Amount wires	4
Outer diameter insulation	1.04 mm
Outer diameter tolerance core insulation	±5%
ngredient freeness wire insulation	lead-free, CFC-free, halogen-free
Amount strands (wire)	19
Diameter of single wires	26 AWG
Conductor crosssection (wire)	26 AWG
Material conductor wire	copper stranded wire, tinned
Nominal voltage AC max.	300 V
Current load capacity (standard)	to DIN VDE 0298-4
Current load capacity min. wire	2,4 A
Characteristic impedance	100 Ω ± 15 % @ 100 MHz
Electrical resistance line constant wire	140 Ω/km
AC withstand voltage (wire - wire)	0,7 kV @ 60 s
Electric capacitance	51000 pF/km
Power frequency withstand voltage (wire - acket)	0,7 kV @ 60 s
AC withstand voltage (wire - shield)	0,7 kV @ 60 s
Min. operating temperature (static)	-40 °C
Max. operating temperature (fixed)	80 °C
Operating temperature min. (dynamic)	-30 °C
Operating temperature max. (dynamic)	70 °C
Flame resistance	IEC 60332-2-2 UL 1581 § 1100 FT2 UL 1581 § 1090
chemical resistance	Good, application-related testing
Gasoline resistance Dil resistance	Good, application-related testing DIN EN 60811-404 Good, application-related testing



Bending radius (fixed)	7,5 x Outer diameter
Bending radius (dynamic)	12,5 x Outer diameter
Traversing distance (C-track)	5 m
Travel speed (C-track)	3 m/s