

M12 POWER PANEL FEED THROUGH 4-pole T-CODED

M12 POWER PANEL FEED THROUGH 4-pole T-CODED

Male - female

Front mounting

Fastening nut included in the delivery

good resistance to oil and chemicals

The resistance to aggressive media should be individually tested for your application. Further details on request.

Lead-free without exception (CE - RoHS)

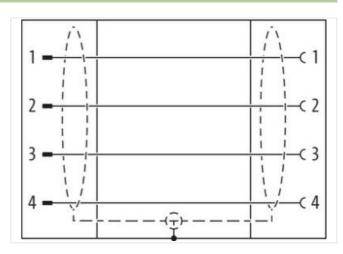
Cap nut

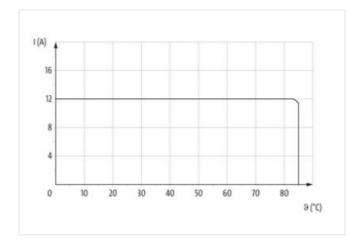
 $(M16 \times 1.5 mm)$

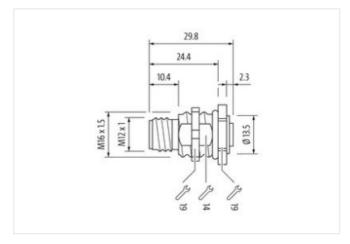
Link to Product

Illustration



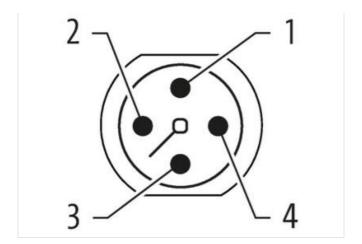


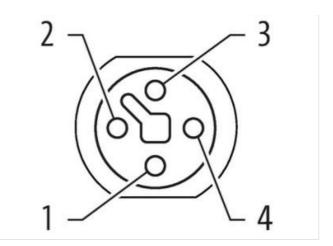


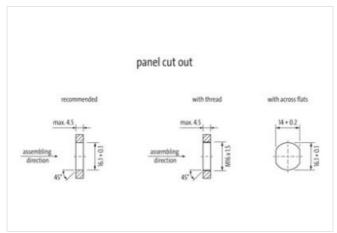




stay connected







Product may differ from Image









| Side 1 | |
|-------------------------------------|------------------|
| Family construction form | M12P |
| Coding | Т |
| No. of poles | 4 |
| Degree of protection (EN IEC 60529) | IP65, IP67, IP68 |
| Side 2 | |
| Family construction form | M12P |
| Coding | Т |
| Degree of protection (EN IEC 60529) | IP65, IP67, IP68 |
| Commercial data | |
| ECLASS-6.0 | 27279220 |
| ECLASS-7.0 | 27440103 |
| ECLASS-8.0 | 27440103 |
| ECLASS-9.0 | 27440103 |
| ECLASS-10.1 | 27440109 |
| ECLASS-11.1 | 27440109 |
| ECLASS-12.0 | 27440109 |
| ETIM-5.0 | EC002061 |

The information in this Product-PDF has been compiled with the utmost care. Liability for the correctness completeness and topicality of the information is restricted to gross negligence. Version: 2024-05-13



stay connected

| customs tariff number | 85366990 |
|--|---|
| GTIN | 4065909049976 |
| Packaging unit | 1 |
| Electrical data Supply | |
| Operating voltage DC max. | 63 V |
| Current operating per contact max. | 12 A |
| Installation Connection | |
| Tightening torque | 0,6 Nm |
| Mounting set | M16 x 1.5 |
| Device protection | |
| Shielded | yes |
| Device protection Electrical | |
| Additional condition protection degree | inserted, screwed |
| Pollution Degree | 3 |
| Rated surge voltage | 1,5 kV |
| Material group (IEC 60664-1) | I |
| Mechanical data Material data | |
| Coating housing | nickel plated |
| Material housing | Brass |
| Mechanical data Mounting data | |
| Mounting method | inserted, screwed, Shaking protection |
| Environmental characteristics Climatic | |
| Operating temperature min. | -25 °C |
| Operating temperature max. | 85 °C |
| Important installation notes | |
| Note on strain relief | Protect the connectors by suitable measures from mechanical loads, e.g. by the usage of cable ties. |
| Note on bending radius | Attention: Observe the permissible bending radii when laying cables, as the IP protection class can be endangered by excessive bending forces. |
| Conformity | |
| Product standard | IEC 61076-2-111 |