

## MQ15 female 270° with cable shielded 600V AC type 3

PUR 4x1.5 or UL/CSA+drag ch. 40m

MQ15, 4-pole Female angled, contact carrier 270° turned shielded without cable sleeves

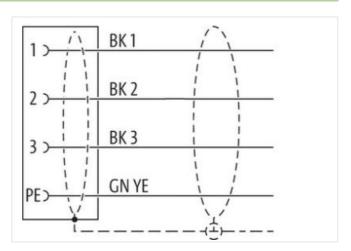
Plastic housings with good resistance against chemicals and oils.

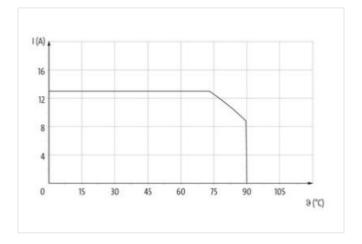
The resistance to aggressive media should be individually tested for your application. Further details on request. Further cable lengths on request.

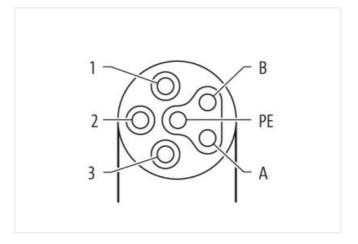
## **Link to Product**

## Illustration

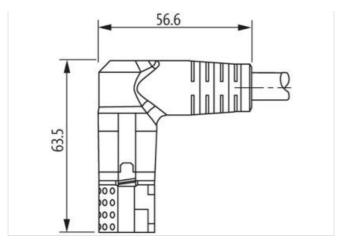








stay connected



Product may differ from Image



Cable length	40 m
Side 1	
Mounting method	inserted, screwed
Coating contact	silver-plated
Family construction form	MQ15
Material contact	Copper alloy
No. of poles	4
Side 2	
Stripping length (jacket)	30 mm
Commercial data	
ECLASS-6.0	27279221
ECLASS-6.1	27279218
ECLASS-7.0	27279218
ECLASS-8.0	27279218
ECLASS-9.0	27060327
ECLASS-10.1	27060311
ECLASS-11.1	27060311
ECLASS-12.0	27060327
ETIM-5.0	EC001576
customs tariff number	85444290
GTIN	4048879709781
Packaging unit	1
Electrical data   Supply	
Operating voltage AC max.	600 V
Current operating per contact max.	13 A
Diagnostics	
Status indication LED	no
Installation   Connection	
Stripping length (jacket)	30 mm
Mating cycles min.	500
Installation   Pin assignment	



stay connected

Configuration	fully used	
Device protection   Electrical		
Degree of protection (EN IEC 60529)	IP67	
Additional condition protection degree	inserted, screwed	
Pollution Degree	3	
Rated surge voltage	4 kV	
Material group (IEC 60664-1)	T .	
Mechanical data   Material data		
Combustibility class housing (UL94)	НВ	
Material housing	Plastic	
Material contact carrier	PA	
Mechanical data   Mounting data		
Looking techniques	bayonet-locking	
Environmental characteristics   Climatic		
Operating temperature min.	-25 °C	
Operating temperature max.	80 °C	
Additional condition temperature range	depending on cable quality	
Installation   Cable		
Cable identification	P12	
Jacket Color	orange	
Cable shielding (type)	copper braiding, bare	
Cable shielding (coverage)	80 %	
wire arrangement	black 1, black 2, black 3, green-yellow	
Cable weigth	128,7 g/m	
Outer-diameter (jacket)	8 mm	
Tolerance outer diameter (sheath)	±5%	
Material wire insulation	TPE	
Amount wires	4	
Conductor crosssection (wire)	1,5 mm <sup>2</sup>	
Material conductor wire	Stranded copper wire, bare	
Nominal voltage AC max.	1000 V	
AC withstand voltage (wire - wire)	4 kV	
Power frequency withstand voltage (wire - jacket)	4 kV	
Min. operating temperature (static)	-40 °C	
Max. operating temperature (fixed)	80 °C	
Operating temperature min. (dynamic)	-20 °C	
Operating temperature max. (dynamic)	60 °C	
Flame resistance	UL 1581 § 1100 FT2   UL 1581 § 1090   IEC 60332-2-2	
chemical resistance	Good, application-related testing	
Gasoline resistance	Good, application-related testing	
Oil resistance	Good, application-related testing   DIN EN 60811-404	
Bending radius (fixed)	10 x Outer diameter	
Bending radius (dynamic)	10 x Outer diameter	
No. of bending cycles (C-track)	5 Mio.	
Torsion stress	± 15 °/m	