

MQ15 female 270° with cable shielded 600V AC type 3

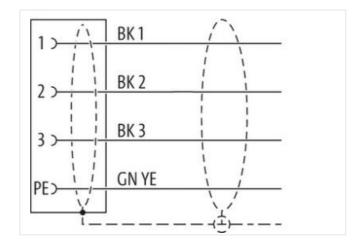
PUR 4x2.5 or UL/CSA+drag ch. 25m

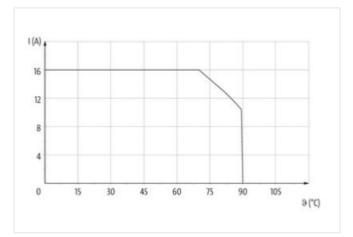
MQ15, 4-pole Female angled, contact carrier 270° turned shielded without cable sleeves Plastic housings with good resistance against chemicals and oils. The resistance to aggressive media should be individually tested for your application. Further details on request. Further cable lengths on request.

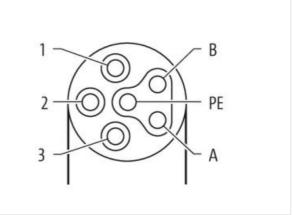
Link to Product

Illustration





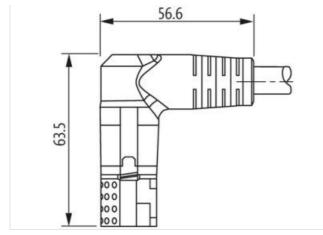




The information in this Product-PDF has been compiled with the utmost care. Liability for the correctness completeness and topicality of the information is restricted to gross negligence. Version: 2024-05-05

Murrelektronik Ltd. | 5 Albion Street, Pendlebury Industrial Estate, Swinton | Manchester M27 4FG | Fon +44 161 728 3133 | Fax +44 161 728 3130 | shop@murrelektronik.co.uk | shop.murrelektronik.co.uk





Product may differ from Image



Cable length	25 m	
Side 1		
Mounting method	inserted, screwed	
Coating contact	silver-plated	
Family construction form	MQ15	
Material contact	Copper alloy	
No. of poles	4	
Side 2		
Stripping length (jacket)	30 mm	
Commercial data		
ECLASS-6.0	27279221	
ECLASS-6.1	27279218	
ECLASS-7.0	27279218	
ECLASS-8.0	27279218	
ECLASS-9.0	27060327	
ECLASS-10.1	27060311	
ECLASS-11.1	27060311	
ECLASS-12.0	27060327	
ETIM-5.0	EC001855	
customs tariff number	85444290	
GTIN	4048879709811	
Packaging unit	1	
Electrical data Supply		
Operating voltage AC max.	600 V	
Current operating per contact max.	16 A	
Diagnostics		
Status indication LED	no	
Installation Connection		
Stripping length (jacket)	30 mm	
Mating cycles min.	500	

The information in this Product-PDF has been compiled with the utmost care. Liability for the correctness completeness and topicality of the information is restricted to gross negligence. Version: 2024-05-05

Murrelektronik Ltd. | 5 Albion Street, Pendlebury Industrial Estate, Swinton | Manchester M27 4FG | Fon +44 161 728 3133 | Fax +44 161 728 3130 | shop@murrelektronik.co.uk | shop.murrelektronik.co.uk



Additional condition protocolon degree inserted, screwed Pollution Degree 3 Additional condition protocolon degree 4 Material group (IEC 6068-1) I Mochanical data [Material data Combusbibility destination Combusbibility destination Plastic Material contact carrier PA Machanical data [Mounting data Material contact carrier Looking techniques beyrnet-looking Paring temperature max. 80 °C Operating temperature max. 80 °C Calcie destinition P13 Jacket Color orange Calcie destinition P13 Jacket Color orange </th <th>Configuration</th> <th>fully used</th>	Configuration	fully used
Additional condition protocolion degree inserted, screwed Pollution Degree 3 Additional condition protocolion degree 4 Material group (IEC 6068-1) 1 Mochanical data Material data Combusbibility descendence Combusbibility descendence Pa Material contact carrier Pa Machanical data Material data Combusbibility descendence Conventence Pa Machanical data Material data Environmental characteristics Climatic Environmental characteristics Climatic Comparing temperature max. Operating temperature max. 80 °C Cable identification P13 Lackel Color orange Cable obstillation (Cybe) ooperor brialing, bare Cable obstillation (Cybe) 00 proting, bare Cable obstillation (Cybe) 10 S mn Cable obstillation (Cybe) 10 S mn <td>Device protection Electrical</td> <td></td>	Device protection Electrical	
Poliution Degree 3 Raid aurgo voltage 4 kV Raid aurgo voltage 4 kV Material prose (IEG 6068-1) I Mechanical data [Material data] Combustibility class housing (UL94) HB Material rouxin (IEG 6068-1) PA Mechanical data [Mouning data] Looking techniques Bayonet-looking Mechanical data [Mouning data] Looking techniques Bayonet-looking Mechanical data] Operating temperature max. 80 °C Codoctata Codocta Codoctata Codocta	Degree of protection (EN IEC 60529)	IP67
Rated surge voltage 4 kV Material group (EC 60064-1) 1 Machanical data (Material data) Material contains carrier Combustibility class housing (UL94) HB Material nousing Plastic Material nousing Plastic Material contract carrier PA Machanical data (Mounting data Environmental characteristics Climati Operating temperature min. -25 °C Operating temperature min. 80 °C Additional condition temperature max. 80 °C Additional condition temperature max. 80 °C Additional (Cobin P13 Lacker Color orange Cable shieding (type) opper braiding, bare Cable shieding (coverage) 85 % wire arrangement black 1, black 2, black 3, green-yellow Cable wing the instaudion TPE Amount wires 4 Coller modeling (type) 19.6 % Material jacket PUR Outer-diameter (lacket) 1.6 % Material onductor wires 4 Amount wires	Additional condition protection degree	inserted, screwed
Rated surge voltage 4 kV Material group (EC 60064-1) 1 Machanical data (Material data) Material contains carrier Combustibility class housing (UL94) HB Material nousing Plastic Material nousing Plastic Material contract carrier PA Machanical data (Mounting data Environmental characteristics Climati Operating temperature min. -25 °C Operating temperature min. 80 °C Additional condition temperature max. 80 °C Additional condition temperature max. 80 °C Additional (Cobin P13 Lacker Color orange Cable shieding (type) opper braiding, bare Cable shieding (coverage) 85 % wire arrangement black 1, black 2, black 3, green-yellow Cable wing the instaudion TPE Amount wires 4 Coller modeling (type) 19.6 % Material jacket PUR Outer-diameter (lacket) 1.6 % Material onductor wires 4 Amount wires	Pollution Degree	3
Material group (IEC 60564-1) I Mechanical data Combustibility class housing (UL94) HB Material contact carrier PA Mechanical data Mounting data Locking techniques bayonet-locking Environmental characteristics Climate Operating temperature max. 80 °C Additional condition temperature range depending on cable quality Installation Cable Cable shielding (cype) Cab		4 kV
Combustibility class housing (UL94) HB Material contact cartier Plastic Mechanical data [Mounting data bayonel-locking Environmental characteristics [Climatic bayonel-locking Operating temperature main. 25 °C Operating temperature max. B0 °C Additional condition temperature may. B0 °C Additional condition temperature may. B0 °C Cable identification P13 Exolution (Schole orange Cable shielding (type) copper braiding, bare Cable shielding (type) copper braiding, bare Cable shielding (coverage) 85 % Waterial jackat PUR Cable shielding (coverage) 85 %	Material group (IEC 60664-1)	
Material contact carrier PA Material contact carrier PA Mechanical data Mounting data Exovent-locking Locking lechniques bayonet-locking Deparating temperature main. -25 °C Operating temperature main. -25 °C Cable identification temperature main. -26 °C Cable identification P13 Jacket Color orange Cable shielding (coverage) 85 % wire arrangement black 1, black 2, black 3, green-yellow Cable shielding famber (sheath) 10,6 rm Toleranco cuter fameter (sheath) 15 % Coller digmeter (fameter (sheath) 10,6 rm Toleranco cuter fameter (sheath) 10,6 rm Conductor crossescion (wire) 25 rm ² Arount wires	Mechanical data Material data	
Material contact carrier PA Material contact carrier PA Mechanical data Mounting data Exovent-locking Locking lechniques bayonet-locking Deparating temperature main. -25 °C Operating temperature main. -25 °C Cable identification temperature main. -26 °C Cable identification P13 Jacket Color orange Cable shielding (coverage) 85 % wire arrangement black 1, black 2, black 3, green-yellow Cable shielding famber (sheath) 10,6 rm Toleranco cuter fameter (sheath) 15 % Coller digmeter (fameter (sheath) 10,6 rm Toleranco cuter fameter (sheath) 10,6 rm Conductor crossescion (wire) 25 rm ² Arount wires	Combustibility class housing (UL94)	HB
Material contact carrier PA Mechanical data Mounting data Looking lechniques bayonet-looking Environmental characteristics Climatic Climatic Operating temperature runin. 25 ° C Operating temperature runa. 80 ° C Additional condition temperature runa 80 ° C Additional condition temperature runa. 80 ° C Cable identification P13 Latelation Cable Statiantion Cable Cable ishelding (type) copper braiding. bare Cable shelding (type) copper braiding. bare Cable shelding (type) Bis % Waterial acondition temperature runa Bis % Material acide industric (tacket) 10 sc m Cable weight 149.8 g m Material weight instation TPE Amount wies 4 Conductor crossection (wire) 2.5 % Material weight weight instation TPE Amount wies 4 Conductor wire Staraddd copper wire, bare Operating temperature (wire) wire) 4 V Mischal and vo		Plastic
Looking techniques bayonet-locking Environmental characteristics / Climatic 25 °C Operating temperature min. 25 °C Operating temperature max. 80 °C Additional condition temperature range depending on cable quality Installation Cable 25 °C Cable identification P13 Lackel Color orange Cable shielding (type) copper braiding, bare Cable shielding (coverage) 85 % wire arangement black 1, black 2, black 3, green-yellow Cable weight 149,6 gim Material Jackel PUR Outer diameter (jacket) 10,6 mm Toferance outer diameter (jacket) 15 % Material avie insulation TPE Amount wices 4 Conduct crosssection (wire) 2,5 mm ² Activitat ovoltage (wire - wire) 4 kV Power tenguency withstand voltage (wire - wire) 4 kV Power tenguency withstand voltage (wire - wire) 35 °C Operating temperature max. (dynamic) 70 °C Power tenguency withstand voltage (wire - wire)	Material contact carrier	PA
Looking techniques bayonet-locking Environmental characteristics / Climatic 25 °C Operating temperature min. 25 °C Operating temperature max. 80 °C Additional condition temperature range depending on cable quality Installation Cable 25 °C Cable identification P13 Lackel Color orange Cable shielding (type) copper braiding, bare Cable shielding (coverage) 85 % wire arangement black 1, black 2, black 3, green-yellow Cable weight 149,6 gim Material Jackel PUR Outer diameter (jacket) 10,6 mm Toferance outer diameter (jacket) 15 % Material avie insulation TPE Amount wices 4 Conduct crosssection (wire) 2,5 mm ² Activitat ovoltage (wire - wire) 4 kV Power tenguency withstand voltage (wire - wire) 4 kV Power tenguency withstand voltage (wire - wire) 35 °C Operating temperature max. (dynamic) 70 °C Power tenguency withstand voltage (wire - wire)	Mechanical data Mounting data	
Environmental characteristics Climatic Operating temperature min. -25 °C Operating temperature max. 80 °C Additional condition temperature range depending on cable quality Installation Cable Installation Cable Cable identification P13 Jacket Color orange Cable shielding (coverage) 85 % wire arrangement black 1, black 2, black 3, green-yellow Cable weight 149,6 gm Material jacket PUR Outer-diameter (jacket) 10,6 mm Tolerance outer diameter (sheath) ± 5 % Material jacket PUR Conductor crossesection (wire) 2,5 mm² Material onductor wire Stranded copper wire, bare Nominal voltage AC max. 1000 V Ac withstand voltage (wire - wire) 4 kV Power frequency withstand voltage (wire - wire) 4 kV Operating temperature (static) -50 °C Max. operating temperature (static) -50 °C Max. operating temperature (static) -50 °C Operating temperature max. (dynamic) <td< td=""><td></td><td>bayonet-locking</td></td<>		bayonet-locking
Operating temperature min. -25 ° C Operating temperature max. 80 ° C Additional condition temperature range depending on cable quality Installation Cable Cable identification P13 Cable identification orange Cable shielding (type) opper braiding, bare Cable shielding (coverage) 85 % wise arrangement blak 1, black 2, black 3, green-yellow Cable weigh 149,6 g/m Material jacket PUR Outer-diameter (jacket) 10,6 mm Tolerance outer diameter (sheath) 2 5 % Material wire insulation TPE Armout wires 4 Conductor wire Stranded copper wire, bare Nominal voltage (wire - wire) 4 kV Power frequency withstand voltage (wire - wire) 4 kV Power frequency withstand voltage (wire - wire) 4 kV Router diameter (jacket) 50 ° C Power frequency withstand voltage (wire - wire) 4 kV Router diameter (mater of (kynamic) 35 ° C Operating temperature (katci) <td< td=""><td></td><td></td></td<>		
Operating temperature max. 80 °C Additional condition temperature range depending on cable quality Installation Cable Cable identification Cable identification P13 Jacket Colv orange Cable shielding (type) copper braiding, bare Cable shielding (coverage) 85 % Wire arrangement black 1, black 2, black 3, green-yellow Cable weigth 149,6 g/m Material jacket PUR Outer-diameter (jacket) 10,6 mm Tolerance outer diameter (sheath) ± 5 % Material write isulation TPE Annout vires 4 Conductor wrise Stranded copper wire, bare Nominal voltage (krie - wire) 4 kV Power frequency withstand voltage (wire - wire) 4 kV Power frequency withstand voltage (wire - wire) 4 kV Operating temperature (isket) 50 °C Max. operating temperature (static) 50 °C Operating temperature (isket) 80 °C Operating temperature (isket) 80 °C Operating temperature (isket) <t< td=""><td>· ·</td><td>25 %</td></t<>	· ·	25 %
Additional condition temperature range depending on cable quality Installation Cable Cable identification P13 Jacket Color orange Cable shielding (type) copper braiding, bare Cable shielding (coverage) 85 % wire arrangement black 1, black 2, black 3, green-yellow Cable shielding (coverage) 85 % Waterial jacket PUR Outer-diameter (jacket) 10,6 mm Tolerance outer diameter (sheath) ± 5 % Material jacket PUR Outer-diameter (jacket) 10,6 mm Tolerance outer diameter (sheath) ± 5 % Material wire insulation TPE Amount wires 4 Conductor crosssection (wire) 2,5 mm² Material conductor wire Stranded copper wire, bare Norminal voltage (wire - wire) 4 kV Power frequency withstand voltage (wire - wire) 4 kV Power frequency withstand voltage (wire - wire) 4 kV Operating temperature (static) -50 °C Max. operating temperature (static) -50 °C Operating temperature (static) -35 °C Operating temperature (static) 70 °C Power frequency withstand voltage (wire - wire) 80 °C Operating		
Installation Cable Cable identification P13 Cable identification orange Cable shielding (type) copper braiding, bare Cable shielding (coverage) 85 % wire arrangement black 1, black 2, black 3, green-yellow Cable weigth 149,6 g/m Material jacket PUR Outer-diameter (jacket) 10,6 mm Tolerance outer diameter (sheath) ± 5 % Material vire insulation TPE Amount wires 4 Conductor crosssection (wire) 2,5 mm² Material vire insulation TPE Annount wires 4 Conductor wire Stranded copper wire, bare Nominal voltage (wire - wire) 4 kV Power frequency withstand voltage (wire - wire) 4 kV Power frequency withstand voltage (wire - wire) 4 kV Min. operating temperature (fixed) 80 °C Operating temperature (fixed)		
Cable identification P13 Jacket Color orange Cable identification copper braiding, bare Cable shielding (coverage) 85 % wire arrangement black 1, black 2, black 3, green-yellow Cable shielding (coverage) 85 % wire arrangement black 1, black 2, black 3, green-yellow Cable weigth 149,6 g/m Material jacket PUR Outer-diameter (jacket) 10,6 mm Tolerance outer diameter (sheath) ± 5 % Material wire insulation TPE Amount wires 4 Conductor crosssection (wire) 2,5 mm ² Material conductor wire Stranded copper wire, bare Nominal voltage (wire - wire) 4 kV Power frequency withstand voltage (wire - wire) 4 kV Power frequency withstand voltage (wire - wire) 4 kV Min. operating temperature (fixed) 80 °C Operating temperature (fixed) 80 °		depending on cable quality
Jacket ColororangeCable shielding (type)copper braiding, bareCable shielding (coverage)85 %wire arrangementblack 1, black 2, black 3, green-yellowCable weigth149,6 g/mMaterial jacketPUROuter-diameter (jacket)10,6 mmTolerance outer diameter (sheath)± 5 %Material jack invir (jacket)2,5 mm²Conductor crosssection (wire)2,5 mm²Conductor crosssection (wire)2,5 mm²Nominal voltage AC max.1000 VAC withstand voltage (wire - wire)4 kVPower frequency withstand voltage (wire - acket)4 kVPower frequency withstand voltage (wire - acket)50 °CMaterial temperature (static)-50 °CMax-operating temperature (static)-50 °COperating temperature (static)-80 °COperating temperature (static)-80 °COperating temperature (static)-70 °CFlame resistanceGood, application-related testingGasoline resistanceGood, application-related testingOil resistanceGood, application-related testingOil resistanceGood, application-related testingOil resistanceGood, application-related testingOil resistanceGood, application-related testingBending radius (fixed)4 x Outer diameterBending radius (fixed)5 %Liter diameterTavel speed (C-track)5 Mio.		
Cable shielding (type)copper braiding, bareCable shielding (coverage)85 %wire arrangementblack 1, black 2, black 3, green-yellowCable weigth149,6 g/mMaterial jacketPUROuter-diameter (jacket)10.6 mmTolerance outer diameter (sheath)± 5 %Material jackitWEConductor crossection (wire)2,5 mm²Material outure of a conductor wireStranded copper wire, bareMaterial outure of a conductor wireStranded copper wire, bareMaterial conductor wireStranded copper wire, bareNominal voltage (Wire - wire)4 kVPower frequency withstand voltage (wire - jackett)40 °COperating temperature (static)-50 °CMax. operature (static)-50 °CMax. operature (interma. (dynamic)-35 °COperating temperature (static)-35 °COperating temperature (static)-40 °CFlame resistanceGood, application-related testingGasoline resistanceGood, application-related testingOil resistanceGood, application-related testing <t< td=""><td></td><td></td></t<>		
Cable shielding (coverage)85 %wire arrangementblack 1, black 2, black 3, green-yellowCable weigth149,6 g/mMaterial jacketPUROuter-diameter (jacket)10,6 mmTolerance outer diameter (sheath)± 5 %Material wire insulationTPEAmount wires4Conductor crosssection (wire)2,5 mm²Material conductor wireStranded copper wire, bareNominal voltage (wire - wire)4 kVPower frequency withstand voltage (wire - jacket)4 kVPower frequency withstand voltage (wire - jacket)-50 °CMax. operating temperature (static)-50 °COperating temperature (max. (dynamic))-35 °COperating temperature (max. (dynamic))-35 °COperating temperature (max. (dynamic))-35 °COperating temperature (static)70 °CFlame resistanceGood, application-related testingGasoline resistanceGood, application-related testingOil resistanceGood, application-related testingOil resistanceGood, application-related testing IDIN EN 60811-404Bending radius (fixed)4 x Outer diameterTravel speed (C-track)5 Mio.		
wire arrangement black 1, black 2, black 3, green-yellow Cable weigth 149,6 g/m Material jacket PUR Outer-diameter (jacket) 10,6 mm Tolerance outer diameter (sheath) ± 5 % Material wire insulation TPE Amount wires 4 Conductor crosssection (wire) 2,5 mm² Material conductor wire Stranded copper wire, bare Nominal voltage AC max. 1000 V AC withstand voltage (wire - wire) 4 kV Power frequency withstand voltage (wire - jacket) -50 °C Max. operating temperature (fixed) 80 °C Operating temperature (fixed) 80 °C Operating temperature (ixed) -50 °C Flame resistance UL 1581 § 100 UL 1581 § 1100 FT2 IEC 60332-2-2 chemical resistance Good, application-related testing Galor resistance Good, application-related testing Oil resistance		
Cable weigth149,6 g/mMaterial jacketPUROuter-diameter (jacket)10,6 mmTolerance outer diameter (sheath)± 5 %Material wire insulationTPEAmount wires4Conductor crosssection (wire)2,5 mm²Material conductor wireStranded copper wire, bareNominal voltage AC max.1000 VAC withstand voltage (wire - wire)4 kVPower frequency withstand voltage (wire - aiacket)-50 °CMax. operating temperature (static)-50 °CMax. operating temperature (fixed)80 °COperating temperature (fixed)70 °CFlame resistanceUL 1581 § 1090 UL 1581 § 1100 FT2 IEC 60332-2-2chemical resistanceGood, application-related testingGasoline resistanceGood, application-related testingOll resistanceGood, application-related testingOll resistanceGood, application-related testingOll resistanceGood, application-related testingOll resistanceGood, application-related testingBanding radius (fixed)4 x Outer diameterTavel speed (C-track)5 Mio.		
Material jacketPUROuter-diameter (jacket)10,6 mmTolerance outer diameter (sheath)± 5 %Material wire insulationTPEArnount wires4Conductor crosssection (wire)2,5 mm²Material conductor wireStranded copper wire, bareNominal voltage AC max.1000 VAC withstand voltage (wire - wire)4 kVPower frequency withstand voltage (wire - jacket)-50 °CMax. operating temperature (static)-50 °COperating temperature (fixed)80 °COperating temperature min. (dynamic)-35 °COperating temperature min. (dynamic)-75 °CFiame resistanceGood, application-related testingGasoline resistanceGood, application-related testingOil resistanceGood, application-related testingOil resistanceGood, application-related testingOil resistanceGood, application-related testing IDIN EN 60811-404Bending radius (fixed)4 × Outer diameterTravel speed (C-track)5 Mio.	-	
Outer-diameter (jacket)10,6 mmTolerance outer diameter (sheath)± 5 %Material wire insulationTPEArnount wires4Conductor crosssection (wire)2,5 mm²Material conductor wireStranded copper wire, bareNominal voltage AC max.1000 VAC withstand voltage (wire - wire)4 kVPower frequency withstand voltage (wire - jacket)-50 °CMax. operating temperature (static)-50 °COperating temperature (fixed)80 °COperating temperature min. (dynamic)-35 °COperating temperature max. (dynamic)70 °CFlame resistanceUL 1581 § 1090 UL 1581 § 1100 FT2 IEC 60332-2-2chemical resistanceGood, application-related testingColi resistanceGood, application-related testingColi resistanceGood, application-related testingColi resistanceGood, application-related testing IDIN EN 60811-404Bending radius (fixed)4 x Outer diameterTravel speed (C-track)5 Mio.		
Tolerance outer diameter (sheath)± 5 %Material wire insulationTPEAmount wires4Conductor crosssection (wire)2,5 mm²Material conductor wireStranded copper wire, bareNominal voltage AC max.1000 VAC withstand voltage (wire - wire)4 kVPower frequency withstand voltage (wire - jacket)4 kVPower frequency withstand voltage (wire - jacket)4 kVOperating temperature (static)-50 °CMax. operating temperature (fixed)80 °COperating temperature min. (dynamic)-35 °COperating temperature max. (dynamic)70 °CFlame resistanceUL 1581 § 1000 FT2 IEC 60332-2-2chemical resistanceGood, application-related testingGasoline resistanceGood, application-related testingOil resistanceGood, application-related testi		
Material wire insulation TPE Amount wires 4 Conductor crosssection (wire) 2,5 mm² Material conductor wire Stranded copper wire, bare Nominal voltage AC max. 1000 V AC withstand voltage (wire - wire) 4 kV Power frequency withstand voltage (wire - iacket) 4 kV Power frequency withstand voltage (wire - iacket) -50 °C Max. operating temperature (static) -50 °C Operating temperature (min. (dynamic)) -35 °C Operating temperature min. (dynamic) -35 °C Operating temperature max. (dynamic) 70 °C Flame resistance Good, application-related testing Gasoline resistance Good, application-related testing Oil resistance Good, application-related testing IDIN EN 60811-404 Bending radius (fixed) 4 x Outer diameter Bending radius (dynamic) 7,5 x Outer diameter Travel speed (C-track) 5 Mio.		
Amount wires4Anount wires2,5 mm²Material conductor wireStranded copper wire, bareNominal voltage AC max.1000 VAC withstand voltage (wire - wire)4 kVPower frequency withstand voltage (wire - jacket)4 kVMaterial conductor wire50 °CMax. operating temperature (static)-50 °CMax. operating temperature (fixed)80 °COperating temperature min. (dynamic)-35 °COperating temperature max. (dynamic)70 °CFlame resistanceUL 1581 § 1090 UL 1581 § 1100 FT2 IEC 60332-2-2Chemical resistanceGood, application-related testingOil resistanceGood, application-related testi		
Conductor crosssection (wire)2,5 mm²Material conductor wireStranded copper wire, bareNominal voltage AC max.1000 VAC withstand voltage (wire - wire)4 kVPower frequency withstand voltage (wire - jacket)4 kVNominal prepature (static)-50 °CMax. operating temperature (fixed)80 °COperating temperature min. (dynamic)-35 °COperating temperature max. (dynamic)70 °CFlame resistanceUL 1581 § 1090 UL 1581 § 1100 FT2 IEC 60332-2-2chemical resistanceGood, application-related testingOil resistanceGood, application-related testing<	Material wire insulation	
Material conductor wire Stranded copper wire, bare Nominal voltage AC max. 1000 V AC withstand voltage (wire - wire) 4 kV Power frequency withstand voltage (wire - acket) 4 kV Min. operating temperature (static) -50 °C Max. operating temperature (fixed) 80 °C Operating temperature (fixed) 80 °C Operating temperature min. (dynamic) -35 °C Operating temperature max. (dynamic) 70 °C Flame resistance UL 1581 § 1090 UL 1581 § 1100 FT2 IEC 60332-2-2 chemical resistance Good, application-related testing Gasoline resistance Good, application-related testing Oil resistance Good, application-related testing Bending radius (fixed) 4 x Outer diameter Bending radius (dynamic) 7,5 x Outer diameter Travel speed (C-track) 5 Mio.	Amount wires	4
Nominal voltage AC max.1000 VAC withstand voltage (wire - wire)4 kVPower frequency withstand voltage (wire - jacket)4 kVMin. operating temperature (static)-50 °CMax. operating temperature (fixed)80 °COperating temperature min. (dynamic)-35 °COperating temperature max. (dynamic)70 °CFlame resistanceUL 1581 § 1090 UL 1581 § 1100 FT2 IEC 60332-2-2chemical resistanceGood, application-related testingOil resistanceGood, application-related testingDi resistanceSouder diameterBending radius (fixed)4 x Outer diameterTravel speed (C-track)5 Mio.	Conductor crosssection (wire)	
AC withstand voltage (wire - wire)4 kVPower frequency withstand voltage (wire - lacket)4 kVMin. operating temperature (static)-50 °CMax. operating temperature (fixed)80 °COperating temperature min. (dynamic)-35 °COperating temperature max. (dynamic)70 °CFlame resistanceUL 1581 § 1090 UL 1581 § 1100 FT2 IEC 60332-2-2chemical resistanceGood, application-related testingGasoline resistanceGood, application-related testingOil resistanceGood, application-related testing DIN EN 60811-404Bending radius (fixed)4 x Outer diameterBending radius (dynamic)7,5 x Outer diameterTravel speed (C-track)5 Mio.	Material conductor wire	
Power frequency withstand voltage (wire - jacket)4 kVMin. operating temperature (static)-50 °CMax. operating temperature (fixed)80 °COperating temperature min. (dynamic)-35 °COperating temperature max. (dynamic)70 °CFlame resistanceUL 1581 § 1090 UL 1581 § 1100 FT2 IEC 60332-2-2chemical resistanceGood, application-related testingGasoline resistanceGood, application-related testingOil resistanceGood, application-related testingDiagnamic7,5 x Outer diameterTravel speed (C-track)5 Mio.	Nominal voltage AC max.	1000 V
4 kVMin. operating temperature (static)-50 °CMax. operating temperature (fixed)80 °COperating temperature min. (dynamic)-35 °COperating temperature max. (dynamic)70 °CFlame resistanceUL 1581 § 1090 UL 1581 § 1100 FT2 IEC 60332-2-2chemical resistanceGood, application-related testingGasoline resistanceGood, application-related testingOil resistanceSoloTravel speed (C-track)5 Mio.		4 kV
Max. operating temperature (fixed) 80 °C Operating temperature min. (dynamic) -35 °C Operating temperature max. (dynamic) 70 °C Flame resistance UL 1581 § 1090 UL 1581 § 1100 FT2 IEC 60332-2-2 chemical resistance Good, application-related testing Gasoline resistance Good, application-related testing Oil resistance Good, application-related testing Dil resistance Good, application-related testing Dir resistance So other diameter Bending radius (dynamic) 7,5 x Outer diameter Travel speed (C-track) 5 Mio. <	Power frequency withstand voltage (wire - jacket)	4 kV
Operating temperature min. (dynamic) -35 °C Operating temperature max. (dynamic) 70 °C Flame resistance UL 1581 § 1090 UL 1581 § 1100 FT2 IEC 60332-2-2 chemical resistance Good, application-related testing Gasoline resistance Good, application-related testing Oil resistance Good, application-related testing DIN EN 60811-404 Bending radius (fixed) 4 x Outer diameter Bending radius (dynamic) 7,5 x Outer diameter Travel speed (C-track) 5 Mio.	Min. operating temperature (static)	-50 °C
Operating temperature max. (dynamic)70 °CFlame resistanceUL 1581 § 1090 UL 1581 § 1100 FT2 IEC 60332-2-2chemical resistanceGood, application-related testingGasoline resistanceGood, application-related testingOil resistanceGood, application-related testing DIN EN 60811-404Bending radius (fixed)4 x Outer diameterBending radius (dynamic)7,5 x Outer diameterTravel speed (C-track)5 Mio.	Max. operating temperature (fixed)	80 °C
Flame resistanceUL 1581 § 1090 UL 1581 § 1100 FT2 IEC 60332-2-2chemical resistanceGood, application-related testingGasoline resistanceGood, application-related testingOil resistanceGood, application-related testing DIN EN 60811-404Bending radius (fixed)4 x Outer diameterBending radius (dynamic)7,5 x Outer diameterTravel speed (C-track)5 Mio.	Operating temperature min. (dynamic)	-35 °C
chemical resistanceGood, application-related testingGasoline resistanceGood, application-related testingOil resistanceGood, application-related testing DIN EN 60811-404Bending radius (fixed)4 x Outer diameterBending radius (dynamic)7,5 x Outer diameterTravel speed (C-track)5 Mio.	Operating temperature max. (dynamic)	70 °C
Gasoline resistance Good, application-related testing Oil resistance Good, application-related testing DIN EN 60811-404 Bending radius (fixed) 4 x Outer diameter Bending radius (dynamic) 7,5 x Outer diameter Travel speed (C-track) 5 Mio.	Flame resistance	UL 1581 § 1090 UL 1581 § 1100 FT2 IEC 60332-2-2
Oil resistance Good, application-related testing DIN EN 60811-404 Bending radius (fixed) 4 x Outer diameter Bending radius (dynamic) 7,5 x Outer diameter Travel speed (C-track) 5 Mio.	chemical resistance	Good, application-related testing
Bending radius (fixed) 4 x Outer diameter Bending radius (dynamic) 7,5 x Outer diameter Travel speed (C-track) 5 Mio.	Gasoline resistance	Good, application-related testing
Bending radius (dynamic) 7,5 x Outer diameter Travel speed (C-track) 5 Mio.	Oil resistance	Good, application-related testing DIN EN 60811-404
Travel speed (C-track) 5 Mio.	Bending radius (fixed)	4 x Outer diameter
	Bending radius (dynamic)	7,5 x Outer diameter
Torsion stress ± 15 °/m	Travel speed (C-track)	5 Mio.
	Torsion stress	± 15 °/m

The information in this Product-PDF has been compiled with the utmost care. Liability for the correctness completeness and topicality of the information is restricted to gross negligence. Version: 2024-05-05

Murrelektronik Ltd. | 5 Albion Street, Pendlebury Industrial Estate, Swinton | Manchester M27 4FG | Fon +44 161 728 3133 | Fax +44 161 728 3130 | shop@murrelektronik.co.uk | shop.murrelektronik.co.uk