


MQ15 female 0° with cable 600V AC type 3

PVC 6x1.5 bk UL/CSA 15m

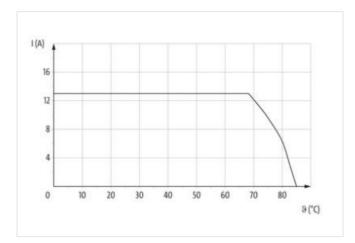
Female straight MQ15, 6-pole with cable sleeves Plastic housings with good resistance against chemicals and oils. The resistance to aggressive media should be individually tested for your application. Further details on request. Further cable lengths on request.

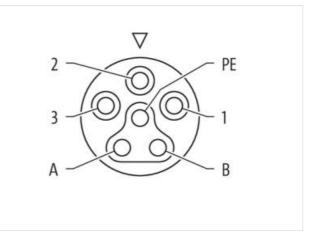
Link to Product





באם	
BK 2	
BK 3	
GN YE	
BK 4	
BK 5	
	GN YE BK 4





The information in this Product-PDF has been compiled with the utmost care. Liability for the correctness completeness and topicality of the information is restricted to gross negligence. Version: 2024-05-10





Product may differ from Image



Cable length	15 m
Side 1	
Mounting method	inserted, locked
Coating contact	silver-plated
Family construction form	MQ15
suitable for corrugated tube (internal Ø)	18 mm
Material contact	Copper alloy
No. of poles	6
Degree of protection (EN IEC 60529)	IP65, IP67
Side 2	
Stripping length (jacket)	100 mm
Commercial data	
ECLASS-6.0	27279218
ECLASS-6.1	27279218
ECLASS-7.0	27279218
ECLASS-8.0	27279218
ECLASS-9.0	27060327
ECLASS-10.1	27060311
ECLASS-11.1	27060311
ECLASS-12.0	27060327
ETIM-5.0	EC001855
customs tariff number	85444290
GTIN	4048879904933
Packaging unit	1
Electrical data Supply	
Operating voltage AC per power contact max.	600 V
Operating voltage AC per signal contact max.	63 V
Operating voltage DC per signal contact max.	63 V
Operating current per power contact max.	13 A
Operating current per signal contact max.	10 A
Diagnostics	
Status indication LED	no

The information in this Product-PDF has been compiled with the utmost care. Liability for the correctness completeness and topicality of the information is restricted to gross negligence. Version: 2024-05-10



Installation | Connection 100 mm Stripping length (jacket) Installation | Pin assignment Coding Type 3 Configuration fully used Device protection | Electrical Additional condition protection degree inserted, locked Pollution Degree 3 Rated surge voltage power contacts 6 kV Rated surge voltage signal contacts 1,5 kV Material group (IEC 60664-1) I Mechanical data | Material data Material housing PUR Material contact carrier PA POM Locking material Mechanical data | Mounting data Looking techniques bayonet-locking Environmental characteristics | Climatic Operating temperature min. -30 °C Operating temperature max. 85 °C Additional condition temperature range depending on cable quality Conformity IEC 61076-2-116 Product standard Installation | Cable STOOW style jacket Power Cable identification P73 Cable Type 1 Jacket Color black Type of Certificate cURus Amount stranding 1 6 wires around Core filler twisted Stranding Filler yes wire arrangement black 5, black 4, black 3, black 2, black 1, green-yellow Cable weigth 161,7 g/m PVC Material jacket Shore hardness jacket 90 ± 5 Shore A Freedom from ingredients (jacket) lead-free, cadmium-free, CFC-free Outer-diameter (jacket) 9 mm Tolerance outer diameter (sheath) ±5% Material wire insulation PP Amount wires 6 Outer diameter insulation 2.35 mm Outer diameter tolerance core insulation ±5% Shore hardness wire insulation 60 ± 5 Shore D Ingredient freeness wire insulation lead-free, cadmium-free, CFC-free, halogen-free, silicone-free Amount strands (wire) 84 Diameter of single wires 0,15 mm Conductor crosssection (wire) 1,5 mm² Material conductor wire Stranded copper wire, bare Conductor type (wire) strand class 6

The information in this Product-PDF has been compiled with the utmost care.

Nominal voltage AC max.

Liability for the correctness completeness and topicality of the information is restricted to gross negligence. Version: 2024-05-10

1000 V



Current load capacity (standard)	to DIN VDE 0298-4
Current load capacity min. wire	12,6 A
Electrical resistance line constant wire	13,3 Ω/km @ 20 °C
AC withstand voltage (wire - wire)	10 kV @ 60 s
Power frequency withstand voltage (wire - jacket)	10 kV @ 60 s
Min. operating temperature (static)	-40 °C
Max. operating temperature (fixed)	0° 08
Operating temperature min. (dynamic)	-25 °C
Operating temperature max. (dynamic)	0° 08
UV resistance	DIN EN ISO 4892-2 A
Flame resistance	UL 1581 § 1090 UL 1581 § 1100 FT2 IEC 60332-2-2
chemical resistance	Good, application-related testing
Gasoline resistance	Good, application-related testing
Oil resistance	DIN EN 60811-404 Good, application-related testing
Bending radius (fixed)	5 x Outer diameter
Bending radius (dynamic)	10 x Outer diameter

The information in this Product-PDF has been compiled with the utmost care. Liability for the correctness completeness and topicality of the information is restricted to gross negligence. Version: 2024-05-10