

MQ15-X-Power female 90°left, with cable

PVC 6x2,5 bk UL/CSA 2,0m

Female 90° MQ15, 6-pole without cable sleeves

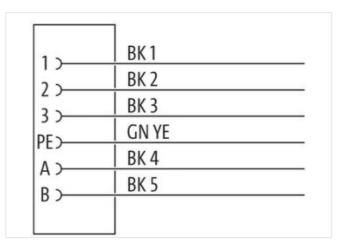
Plastic housings with good resistance against chemicals and oils.

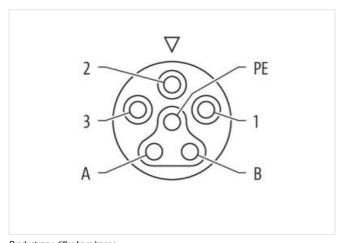
The resistance to aggressive media should be individually tested for your application. Further details on request. Further cable lengths on request.

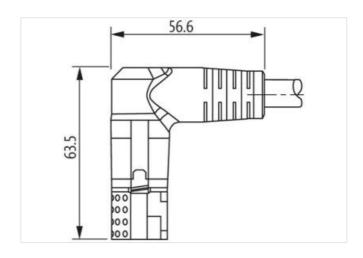
Link to Product

Illustration









Product may differ from Image

Cable length	2 m	
Side 1		
Mounting method	inserted, screwed	
Coating contact	silver-plated	
Family construction form	MQ15	
Material contact	Copper alloy	
No. of poles	6	
Side 2		

The information in this Product-PDF has been compiled with the utmost care.

Liability for the correctness completeness and topicality of the information is restricted to gross negligence. Version: 2024-05-18



Stripping length (jacket) 30 mm Commercial data ECLASS-6.0 27279218 ECLASS-6.1 27279218 ECLASS-7.0 27279218 ECLASS-8.0 27279218 ECLASS-9.0 27060327 ECLASS-10.1 27060311 ECLASS-11.1 27060311 ECLASS-12.0 27060327 ETIM-5.0 EC001576 customs tariff number 85444290 GTIN 4048879705813 Packaging unit Electrical data | Supply 600 V Operating voltage AC per power contact max. Operating voltage AC per signal contact max. 63 V Operating voltage DC per signal contact max. 63 V Operating current per power contact max. 16 A Operating current per signal contact max. 10 A **Diagnostics** Status indication LED no Installation | Connection Stripping length (jacket) 30 mm 500 Mating cycles min. Installation | Pin assignment Configuration fully used Device protection | Electrical IP67 Degree of protection (EN IEC 60529) Additional condition protection degree inserted, screwed Pollution Degree 3 Rated surge voltage 4 kV Material group (IEC 60664-1) Mechanical data | Material data Combustibility class housing (UL94) ΗВ Material housing Plastic Material contact carrier PΑ Mechanical data | Mounting data Looking techniques bayonet-locking Environmental characteristics | Climatic Operating temperature min. -25 °C 80 °C Operating temperature max. Additional condition temperature range depending on cable quality Installation | Cable Cable identification P21 Jacket Color black 1, black 2, black 3, green-yellow wire arrangement Material jacket **PVC** Outer-diameter (jacket) 11 mm Tolerance outer diameter (sheath) ±5%

Liability for the correctness completeness and topicality of the information is restricted to gross negligence. Version: 2024-05-18

The information in this Product-PDF has been compiled with the utmost care.



Material wire insulation	PP
Amount wires	6
Conductor crosssection (wire)	2,5 mm ²
Material conductor wire	Stranded copper wire, bare
Nominal voltage AC max.	1000 V
AC withstand voltage (wire - wire)	4 kV
Power frequency withstand voltage (wire - jacket)	4 kV
Min. operating temperature (static)	-20 °C
Max. operating temperature (fixed)	80 °C
Operating temperature min. (dynamic)	-5 °C
Operating temperature max. (dynamic)	80 °C
Flame resistance	IEC 60332-2-2 UL 1581 § 1090 UL 1581 § 1100 FT2
chemical resistance	Good, application-related testing
Gasoline resistance	Good, application-related testing
Oil resistance	DIN EN 60811-404 Good, application-related testing
Bending radius (fixed)	5 x Outer diameter
Bending radius (dynamic)	15 x Outer diameter
Travel speed (C-track)	5 Mio.
Torsion stress	± 15 °/m