

MQ15-X-Power female 90°left, with cable

PUR 4x1,5 bk UL/CSA+drag chain 1m

Female 90° MQ15, 4-pole without cable sleeves

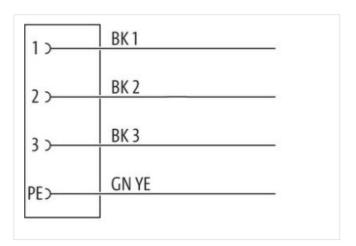
Plastic housings with good resistance against chemicals and oils.

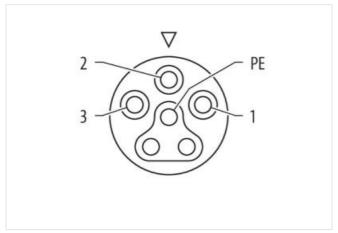
The resistance to aggressive media should be individually tested for your application. Further details on request. Further cable lengths on request.

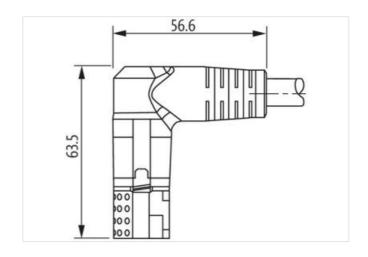
Link to Product

Illustration









Product may differ from Image

Cable length	1 m	
Side 1		
Mounting method	inserted, screwed	
Coating contact	silver-plated	
Family construction form	MQ15	
Material contact	Copper alloy	
No. of poles	4	
Side 2		



Stripping length (jacket) 30 mm Commercial data ECLASS-6.0 27279218 ECLASS-6.1 27279218 ECLASS-7.0 27279218 ECLASS-8.0 27279218 ECLASS-9.0 27060327 ECLASS-10.1 27060311 ECLASS-11.1 27060311 ECLASS-12.0 27060327 ETIM-5.0 EC001855 customs tariff number 85444290 GTIN 4048879625340 Packaging unit Electrical data | Supply Operating voltage AC max. 600 V Current operating per contact max. 13 A **Diagnostics** Status indication LED no Installation | Connection Stripping length (jacket) 30 mm Mating cycles min. 500 Installation | Pin assignment Configuration fully used Device protection | Electrical Degree of protection (EN IEC 60529) IP67 Additional condition protection degree inserted, screwed Pollution Degree 3 Rated surge voltage 4 kV Material group (IEC 60664-1) Mechanical data | Material data Combustibility class housing (UL94) HB Material housing Plastic Material contact carrier PA Mechanical data | Mounting data Looking techniques bayonet-locking Environmental characteristics | Climatic Operating temperature min. -25 °C 80 °C Operating temperature max. Additional condition temperature range depending on cable quality Installation | Cable Cable identification P02 Jacket Color black wire arrangement black 1, black 2, black 3, green-yellow Material jacket PUR Freedom from ingredients (jacket) halogen-free, LABS-free Outer-diameter (jacket) 7,4 mm Tolerance outer diameter (sheath) ±5% Material wire insulation TPE Amount wires 4

Liability for the correctness completeness and topicality of the information is restricted to gross negligence. Version: 2024-05-08

The information in this Product-PDF has been compiled with the utmost care.



Ingredient freeness wire insulation	halogen-free, LABS-free
Conductor crosssection (wire)	1,5 mm²
Material conductor wire	Stranded copper wire, bare
Nominal voltage AC max.	1000 V
Electrical resistance line constant wire	8 Ω/km @ 20 °C
AC withstand voltage (wire - wire)	4 kV
Power frequency withstand voltage (wire - jacket)	4 kV
Min. operating temperature (static)	-50 °C
Max. operating temperature (fixed)	80 °C
Operating temperature min. (dynamic)	-20 °C
Operating temperature max. (dynamic)	70 °C
Flame resistance	UL 1581 § 1100 FT2 UL 1581 § 1090 IEC 60332-2-2
chemical resistance	Good, application-related testing
Gasoline resistance	Good, application-related testing
Oil resistance	Good, application-related testing DIN EN 60811-404
Bending radius (fixed)	4 x Outer diameter
Bending radius (dynamic)	10 x Outer diameter
Travel speed (C-track)	5 Mio.
Torsion stress	± 15 °/m