

M12 female 0° A-cod. with cable V4A

PUR 4x0.34 gy UL/CSA+drag ch. 50m

Female straight

M12, 4-pole

Stainless steel 1.4404 (V4A)

Art-No. 7005 - M12 Lite - (plastic hexagonal screw) on request

Plastic housings with good resistance against chemicals and oils.

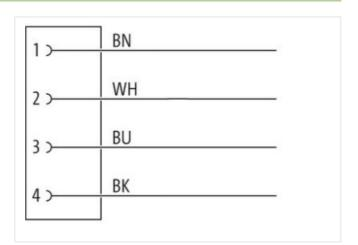
The resistance to aggressive media should be individually tested for your application. Further details on request.

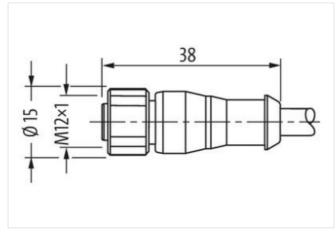
Further cable lengths on request.

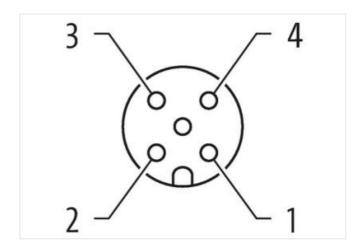
Link to Product

Illustration









Product may differ from Image





50 m Cable length

Side 1

0,6 Nm Tightening torque

The information in this Product-PDF has been compiled with the utmost care.

Liability for the correctness completeness and topicality of the information is restricted to gross negligence. Version: 2024-05-20



stay connected

Mounting method inserted, screwed Coating contact gold plated Family construction form M12 Thread M12 x 1 suitable for corrugated tube (internal Ø) 10 mm	
Family construction form M12 Thread M12 x 1	
Thread M12 x 1	
Coding A	
Material contact Copper alloy	
No. of poles 4	
Width across flats SW13	
Degree of protection (EN IEC 60529) IP65, IP66K, IP67	
Side 2	
Stripping length (jacket) 20 mm	
Coating contact gold plated	
Commercial data	
ECLASS-6.0 27279218	
ECLASS-6.1 27279218	
ECLASS-7.0 27279218	
ECLASS-8.0 27279218	
ECLASS-9.0 27060311	
ECLASS-10.1 27060311	
ECLASS-11.1 27060311	
ECLASS-12.0 27060311	
ETIM-5.0 EC001855	
customs tariff number 85444290 GTIN 4048879854870	
GTIN 4048879854870 Packaging unit 1	
Electrical data Supply	
100	
Operating voltage AC max. 250 V Operating voltage DC max. 250 V	
Operating voltage AC (UL-listed) 30 V Operating voltage DC (UL-listed) 30 V	
Current operating per contact max. 4 A	
Diagnostics	
Status indication LED no	
Installation Connection	
Stripping length (jacket) 20 mm	
Device protection Electrical	
Additional condition protection degree inserted, screwed	
Pollution Degree 3	
Rated surge voltage 2,5 kV	
Material group (IEC 60664-1)	
Mechanical data Material data	
Material gasket FKM	
Material gasket FKM	
Material gasket FKM Material housing PUR	
Material gasket FKM Material housing PUR Locking material Stainless steel 1.4404 (V4A)	
Material gasket FKM Material housing PUR Locking material Stainless steel 1.4404 (V4A) Mechanical data Mounting data	
Material gasket FKM Material housing PUR Locking material Stainless steel 1.4404 (V4A) Mechanical data Mounting data Mounting method inserted, screwed, Shaking protection	
Material gasket FKM Material housing PUR Locking material Stainless steel 1.4404 (V4A) Mechanical data Mounting data Mounting method inserted, screwed, Shaking protection Environmental characteristics Climatic	

The information in this Product-PDF has been compiled with the utmost care. Liability for the correctness completeness and topicality of the information is restricted to gross negligence. Version: 2024-05-20



stay connected

Important installation notes		
Note on strain relief	Protect the connectors by suitable measures from mechanical loads, e.g. by the usage of cable ties.	
Note on bending radius	Attention: Observe the permissible bending radii when laying cables, as the IP protection class can be endangered by excessive bending forces.	
Conformity		
Product standard	DIN EN 61076-2-101 (M12)	
Installation Cable		
vire arrangement	brown, black, blue, white	
Cable identification	234	
Cable Type	3	
acket Color		
ype of Certificate	gray	
	1	
Amount stranding		
Stranding	4 wires twisted	
vire arrangement	brown, black, blue, white	
Cable weigth	36,3 g/m	
Material jacket	PUR	
Shore hardness jacket	90 ± 5 Shore A	
Freedom from ingredients (jacket)	lead-free, cadmium-free, CFC-free, halogen-free, silicone-free	
Outer-diameter (jacket)	4,5 mm	
olerance outer diameter (sheath)	±5%	
Material wire insulation	PP	
amount wires	4	
Outer diameter insulation	1,25 mm	
Outer diameter tolerance core insulation	± 5 %	
Shore hardness wire insulation	70 ± 5 Shore D	
ngredient freeness wire insulation	lead-free, cadmium-free, CFC-free, halogen-free, silicone-free	
amount strands (wire)	42	
liameter of single wires	0,1 mm	
Conductor crosssection (wire)	0,34 mm ²	
Naterial conductor wire	Stranded copper wire, bare	
Conductor type (wire)	strand class 6	
lominal voltage AC max.	300 V	
Current load capacity (standard)	to DIN VDE 0298-4	
Current load capacity min. wire	4,8 A	
lectrical resistance line constant wire	57 Ω/km @ 20 °C	
AC withstand voltage (wire - wire)	2,5 kV @ 60 s	
Power frequency withstand voltage (wire - acket)	2,5 kV @ 60 s	
fin. operating temperature (static)	-40 °C	
Max. operating temperature (fixed)	80 °C / 90 °C @ 10000 h Operation	
perating temperature min. (dynamic)	-25 °C	
Operating temperature max. (dynamic)	80 °C / 90 °C @ 10000 h Operation	
lame resistance	IEC 60332-2-2 UL 1581 § 1090 UL 1581 § 1100 FT2	
hemical resistance	Good, application-related testing	
Gasoline resistance	Good, application-related testing	
Dil resistance	Good, application-related testing DIN EN 60811-404	
ending radius (fixed)	5 x Outer diameter	
Bending radius (dynamic)	10 x Outer diameter	
No. of bending cycles (C-track)	10 Mio. @ 25 °C	
raversing distance (C-track)	10 m @ 25 °C horizontal	
ravel speed (C-track)	3 m/s @ 25 °C	
lo. of torsion cycles	2 Mio.	
orsion stress	± 180 °/m	

The information in this Product-PDF has been compiled with the utmost care. Liability for the correctness completeness and topicality of the information is restricted to gross negligence. Version: 2024-05-20

Product-PDF for Article 7004-12221-2345000



Torsion speed

35 cycles/min